



Public Education Subcommittee

Charles Sallee, Deputy Director, LFC Sunny Liu, Senior Fiscal Analyst, LFC Janelle Taylor Garcia, Ph.D., Program Evaluator, LFC August 24, 2021



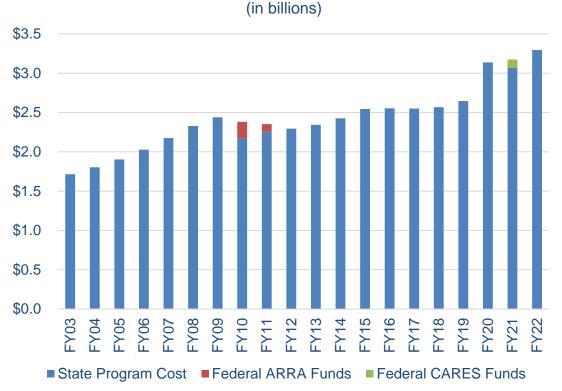
Overview

- Public Education Budget 101
- Policy and Budget Issues
 - Addressing Martinez-Yazzie Lawsuit Findings
 - Missed Instructional and Learning Time
 - Bottlenecks in the Educator Workforce and Pipeline
- FY23 Budget Options
- Information Items



Budget History and Share

New Mexico Public School Program Cost



FY22 General Fund Appropriations (in millions) Higher Education \$879.2 12% Other \$3,116.4 42%

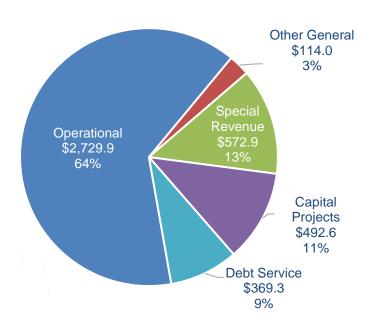


Public School Budgets

(Before Covid-19 pandemic)

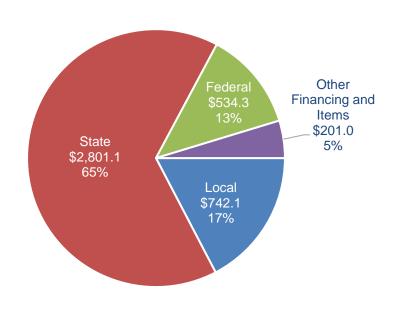
FY19 Budgeted Revenues by Fund

(in millions)



FY19 Budgeted Revenues by Source

(in millions)





PED 101: K-12 General Funds

Formula Funding (aka SEG):

- Allocated by a funding formula called the State Equalization Guarantee (SEG) formula.
- School districts and charter schools have discretion over how to spend operational funds.

\$3.29 Billion

<u>Categorical ("Middle-of-the-Line") Funding:</u>

- Allocated by formulae for specific programs, e.g. transportation.
- Recipients must use categorical funds for specified purposes, not general use.

\$123 Million

PED Initiative ("Below-the-Line" or "Related Recurring") Funding:

- Allocated by the Public Education Department (PED) for initiatives and pilot projects.
- Recipients generally apply for competitive grants and awards from PED.

\$20 Million



Note: dollar amounts reflect the FY22 recurring general fund budget.

Martinez and Yazzie v. New Mexico

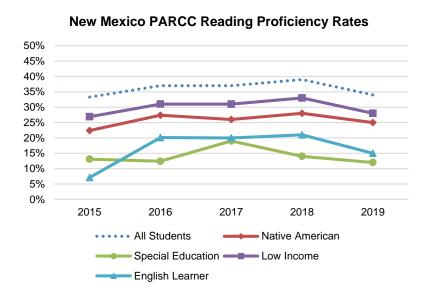
- Plaintiffs alleged New Mexico failed to meet constitutional obligations to provide sufficient funding and programming for public school students.
- In 2019, the court ruled that:
 - Outputs are "dismal" and therefore...
 - Inputs (funding/programming) must be insufficient; and
 - Oversight over public education should be enhanced.
- In 2020, the court ordered the state to immediately provide devices, Internet connectivity, IT staff for the 23 focus districts.

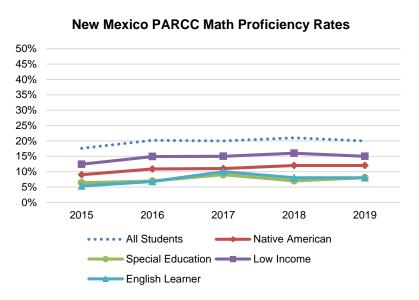




Achievement Gaps

 The court found at-risk students* consistently achieve lower proficiency rates than peers on assessments of reading and math



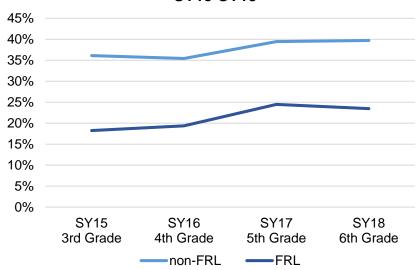


*Defined by the court as low-income, Native American, English learner, and special education students

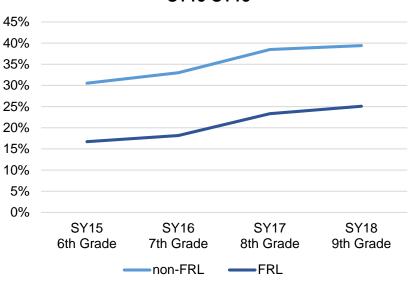


Low Income Students Start Off Academically Behind and Do Not Catch Up

Percent of Students Proficient in Reading Grades Three through Six, PARCC scores SY15-SY18



Percent of Students Proficient in Reading Grades Six through Nine, PARCC scores SY15-SY18



Source: LFC analysis of PED data.



Insufficient Inputs: Funds and Programs

 The 2019 court order did not mandate specific remedies but found multiple deficiencies in funding, programming, and PED oversight

Notable Findings and Deficiencies								
At-risk student funding and services to ensure college, career, and civic readiness	Instructional materials, appropriate curriculum, and technology							
Base funding levels	PED oversight, initiatives, and accountability							
Class sizes and staffing levels	Quality, full-day prekindergarten							
English learner services	Quality teachers and professional development							
Funding formula structure and loopholes	Research-based reading programs							
Hispanic, Indian, and Bilingual Multicultural Education Act implementation	Transportation funding							
K-3 Plus, afterschool, summer, and extended learning time programs	Wraparound, special education, and social support services							



State Investments

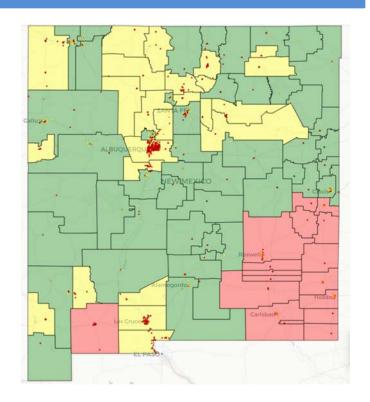
 Since the 2019 court order, the Legislature has increased recurring K-12 funding by \$644.3 million, or 23 percent, to address Martinez-Yazzie findings and support public education initiatives

Legislative Appropriations and Laws							
At-risk funding: +\$163.3 million	Instructional materials: +\$27 million						
Removed local and federal formula credits	PED operations: +\$3 million						
Sunset blanket class size waivers	Prekindergarten (ECECD): +\$15.2 million						
English learner funding through at-risk index	Educator and staff pay: +\$200.5 million						
Closed funding formula loopholes	Early literacy: +\$8 million						
Indian Ed. and BMEP initiatives: +\$15 million	Transportation: +\$21.8 million						
K-5 Plus and ELTP: +\$199.9 million	Wraparound and social support services reported through at-risk index expenditures						



Pandemic Hits; Schools Close

- March 16, 2020: Governor ordered schools to close
- March 20, 2020: PED received federal approval to waive standardized tests for FY20
- March 27, 2020: PED instructed schools to develop continuous learning plans that:
 - Emphasized academic review instead of teaching new content
 - Waived teacher evaluations
 - Reduced expected instructional time
 - Waived attendance intervention requirements



October 2020 Status:

- Eligible to reopen, providing hybrid instruction
- Eligible to reopen, currently closed
- Not eligible to reopen



Projected Missed Learning Time

- Two LFC reports in 2020 found school closures:
 - reduced student engagement,
 - exacerbated summer slide, and
 - posed mental health risks to students and families.
- The reports recommended the state address:
 - Missed learning by providing universal extended learning time,
 - Digital divides by expanding broadband and device access, and
 - School accountability by reinstating statewide assessments.

Figure XX. McKinsey & Company estimates of educational losses caused by COVID-19 that could hurt long-term GDP growth

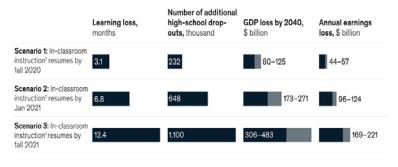


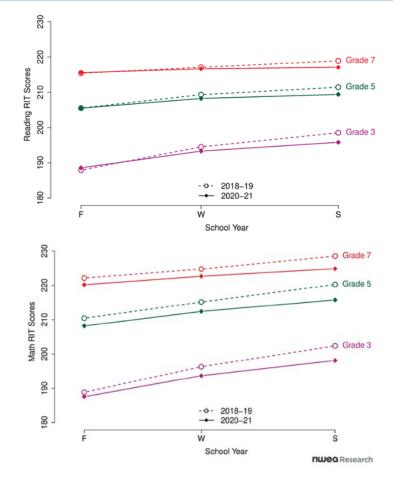


Figure 1. Mathematics forecast



Decline in Student Achievement

- A 2021 NWEA report found nationwide student academic gains in FY21 were:
 - 3 to 6 percentile points lower for reading,
 - 8 to 12 percentile points lower for math, and
 - Disproportionately lower for Native American, Black, Latinx, elementary, and economically disadvantaged students.
- The report noted significant inequities will likely persist and recommended prioritization of resources to those most impacted by the pandemic.

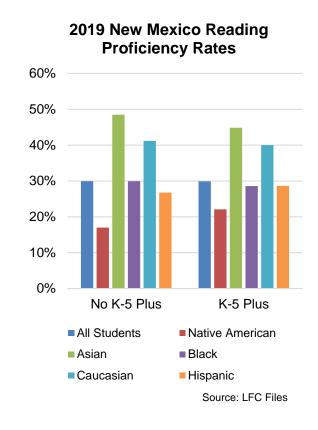




Note. For simplicity, these figures depict results for fall, winter, and spring in grades 3, 5, and 7 (non-depicted grades show similar trends). See technical appendix^{III} figures A1 and A2 for all grades.

Where We Are Now

- Low K-5 Plus participation in FY21
 - Enrollment falls from 14,242 to 8,699
 (7 percent of elementary students)
- Lack of assessment data for FY20 and FY21 hinders state oversight and accountability
- New Martinez-Yazzie ruling
 - State must provide broadband and devices immediately to plaintiff districts (estimated \$19.9 million)
 - Remote instruction is usually less effective than in-person instruction

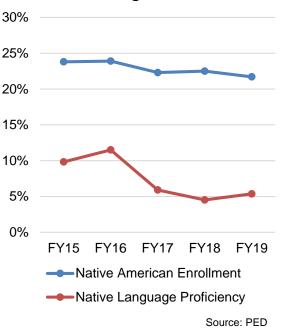




Poor Implementation of Education Acts

- Court found the state did not meet requirements of the Indian and Bilingual Multicultural Education acts
- A 2021 LFC report found:
 - Improvements in Native American student reading, math, and graduation but persistent achievement gaps with peers
 - Significant state appropriations but poor coordination between state, schools, and tribal governments
- Low and declining participation in bilingual multicultural education programs and a limited number of Native American language teachers
 - 3 percent of teachers are Native American compared to 10 percent of students

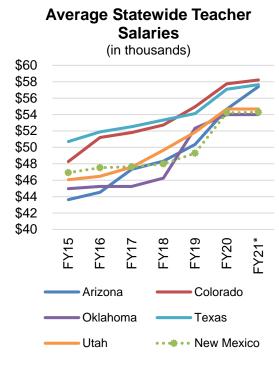
Native American Bilingual Multicultural Education Programs





Teacher Workforce Trends

- Average New Mexico teacher salaries have increased over 10 percent since FY19, increasing in line with neighboring states
 - K-5 Plus and ELTP participation could provide a 19 percent increase in annual teacher pay
- New Mexico teacher FTE grew to 21.8 thousand FTE in FY20, an increase of 3 percent or 711 FTE over FY19
 - However, preliminary estimates suggest many teachers may have left in FY21
- One quarter of New Mexico's teachers have 0-3 years of experience, and 16 percent of all teachers are retirement age (58+)



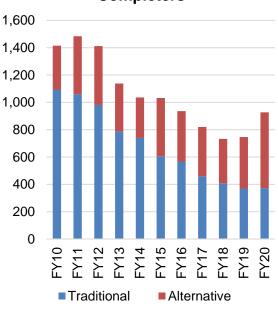
*Estimated increase. Source: State education agencies



The Teacher Pipeline is Evolving

- Teacher completers from colleges of education have recently increased
 - Alternative pathways now exceed traditional pathways; national studies suggest alternative completers are 25 percent more likely to leave teaching
- Teacher vacancy rates decreased from 644 in 2019 to 571 in 2020
 - Continued need for elementary, special education, and bilingual teachers
- ERB retirements recently increased by
 40 percent
 - Includes 1,079 public school employees that planned to retire as of July 2021





Source: USDE, SOAR, LFC Files

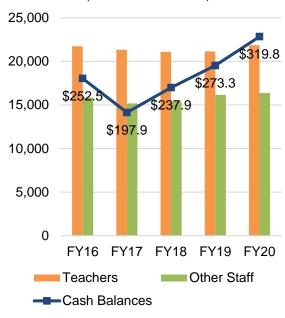


Other Operational Trends

- Since FY16, student enrollment has dropped by 0.5 percent annually
 - Enrollment fell by 4 percent during the pandemic and school closures in FY21
- New Mexico non-teacher FTE grew to 16.4 thousand FTE in FY20, an increase of 1.3 percent or 209 FTE over FY19
- Unrestricted cash balances statewide have grown consistently in recent years and now represent about 15 percent of program cost
 - Recent federal stimulus aid and enrollment uncertainty during the pandemic will likely promote further growth in cash balances

School Personnel FTE and Unrestricted Cash Balances

(in millions of dollars)



Source: NCES, LFC Files



Recap

- New Mexico needs to ensure all students, particularly at-risk students, are college, career, and civics ready.
- Absent meaningful intervention, achievement gaps will widen due to missed learning time during the pandemic.
- Significant state and federal resources for evidence-based programs and operational needs are available, but will require meaningful coordination.
- The teacher pipeline is expanding but not targeting shortage areas and producing candidates that will need additional support.
- Salary competitiveness, an aging workforce, and declining enrollment will affect workforce size and sustainability.



Thank You

David Abbey, Director, LFC <u>David.Abbey@nmlegis.gov</u> (505) 986-4555

Charles Sallee, Deputy Director, LFC Charles.Sallee@nmlegis.gov (505) 986-4528

Sunny Liu, Senior Fiscal Analyst, LFC Sunny.Liu@nmlegis.gov (505) 986-4572

Janelle Taylor Garcia, Ph.D., Program Evaluator, LFC

<u>Janelle.TaylorGarcia@nmlegis.gov</u>

(505) 986-4551

More LFC Budget and Policy Documents can be found at: https://www.nmlegis.gov/Entity/LFC/Default



FY23 K-12 Budget Options

Item No.	Short Title	Description B		GAA Language	Regulation	Appropriation	FY22 Opbud (in millions)	Estimated Additional Cost (in millions)	Proposed Funding Source
	INITIATI\	'ES FOR AT-RISK, NATIVE AMERICAN, AND S	PE	CIAL	. ED	UC	ATION STUDI	ENTS	
1	Increase at-risk index 0.366	Increase the at-risk index factor from 0.300 to 0.366	Х	Х		Х		\$63.8	General Fund
2	Earmark at-risk index funds	Require at-risk funds be used for evidence- based programs and services		Х	Х		\$311.5	\$0.0	Existing SEG Funds
3	FRL at-risk component	Change index poverty component from Title I to free and reduced price lunch rate	Х			Х	ф 311.5	\$174.6	General Fund
4	FII at-risk component	Change index poverty component from Title I to family income index	Х			Χ		\$45.3	General Fund
5	Increase BMEP factor	Increase the bilingual multicultural education factor from 0.5 to 0.75	Х	Х		Х	\$38.0	\$19.0	General Fund
6	Native language education program unit	Cost of at-risk Native American units and Native language education units	Х	Х	Х	Χ	φ36. 0	\$49.9	General Fund
7	TED operations	Increase operational and programmatic capacity of tribal education departments				Χ	\$4.5	\$3.4	General Fund
8	Tribal library operations	Increase operational and programmatic capacity of tribal libraries		Х		Χ	\$4.5	\$5.8	General Fund
9	Bilingual and special education teacher preparation	Cost of preparing 375 teachers to fill vacant statewide postings		Х		Х	\$1.6	\$7.5	General Fund/PERF
10	Early literacy initiatives	Cost of providing \$2,000 to 3,620 K-2 teachers for professional development				Χ	\$1.6	\$5.6	General Fund/PERF
		CALENDAR REFORM AND EXTENDED	LE	ARN	IING	TIN	1E		
11	Mandate K-5 Plus	Require all elementary schools to provide K-5 Plus		Х		Х		\$94.8	General Fund/PERF
12	Increase K-5 Plus factor	Increase K-5 Plus formula factor from 0.30 to 0.33	Х	Х		Х	\$119.9	\$0.0	Existing SEG Funds
13	Non-school K-5 Plus providers	Other out-of-school providers may contract with LEAs to provide K-5 Plus instruction		Х		Х	\$119.9	\$15.0	General Fund/PERF
14	Prorated, custom K-5 Plus days	Schools choose the number of days and receive prorated funds for each day	Х	Х				\$0.0	Existing SEG Funds
15	Community school initiatives	Cost of a community school coordinator at 70% of all schools statewide				X	\$5.0	\$24.5	PERF
16	K-12 Plus pilot	Cost of piloting K-12 Plus for 14,286 students at current unit value		Х		Χ	\$0.0	\$20.4	PERF

FY23 K-12 Budget Options

Item No.	Short Title	Description	Statutory	GAA Language	Regulation	Appropriation	FY22 Opbud (in millions)	Estimated Additional Cost (in millions)	Proposed Funding Source	
17	Mandate ELTP	Require all schools to provide extended learning time programs		Х		Χ	\$118.9		General Fund/PERF	
	EDUCA ⁻	TOR PAY, RECRUITMENT, PREPARATION, DE	EVE	LOP	ME	NT,	AND RETENT	ION		
18	1% Teacher salary increase	Provide an across-the-board 1% salary increase for all teachers		Х		Χ		\$15.8	General Fund	
19	1% Staff salary increase	Provide an across-the-board 1% salary increase for all school staff		Х		Χ		\$25.3	General Fund	
20	\$1,000 minimum salary level increase	Increase level 1, 2, and 3 licensee minimum salary levels by \$1,000 each	Х	Х		Х	¢ 0 5 00 7	\$45.0	General Fund	
21	Minimum wage	Cost of minimum wage increase to \$12 per hour				X	\$2,528.7	\$9.2	General Fund	
22	Insurance	Cost of 9.7% health and 4.6% risk premium increase				Х		\$40.2	General Fund	
23	1% ERB contribution increase	Cost of increasing employer ERB contribution by 1%				Х		\$21.7	General Fund	
1/4	Beginning teacher mentorship fund	Transfer \$2,000 per beginning teacher to mentorship fund		Х		Х	\$0.0	\$6.2	General Fund/PERF	
25	Teacher residencies	Cost of providing 373 traditional teachers a \$20,000 residency stipend		Х		Χ	\$1.0	\$6.5	General Fund/PERF	
26	Alternative licensure mentorship	Cost of providing 554 alternative teachers with a funded mentor (\$6,000)		Х		Χ	\$0.0	\$3.3	General Fund/PERF	
27	Local community and Native American teacher preparation	Native American teacher programs at UNM, NMHU, NMSU, NNMC, DC, and SWIPI		Х		Х	\$1.4	\$5.2	General Fund	
1 /×	School board, superintendent, and school leader PD	Cost of providing \$2,000 to 844 principals for professional development		Х		Χ	\$2.9	\$1.3	General Fund/PERF	
29	Hard-to-staff stipends	Cost of providing \$5,000 stipends to teachers and principals at schools with >80% FRL		Х		Х	\$0.0	\$49.3	General Fund/PERF	
	BASE ADJUSTMENTS AND LEVERAGING STATE AND FEDERAL FUNDS									
	1% unit value increase	Provide a base increase equal to 1% of the unit value				Χ	\$3,288.3	\$32.9	General Fund	
1.31	4% enrollment decline adjustment	Adjust base to account for declines in enrollment				Χ	-\$14.9	-\$97.4	General Fund	

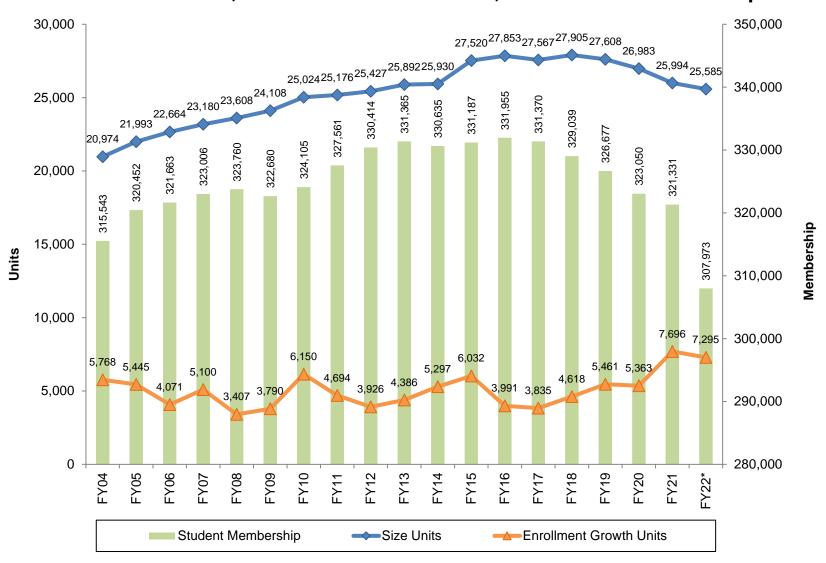
FY23 K-12 Budget Options

Item No.	Short Title	Statutory		GAA Language	Regulation	Appropriation	FY22 Opbud (in millions)	Estimated Additional Cost (in millions)	Proposed Funding Source
32	10% at-risk unit value increase	Provide a base increase equal to 10% of current at-risk funding		Х		Χ	\$311.5	\$31.2	General Fund
33	Elementary P.E. units	Cost of completing elementary physical education unit phase-in		Х		Х	\$17.8	\$23.2	General Fund
34	K-6 differentials	Consolidate fine arts and elementary PE into base K-6 differentials and increase by 0.11		Х	Х	X	\$57.3	\$33.1	General Fund
35	Fixed cost increase	Maintain fixed cost increase over the prior year				Х	\$4.9	\$5.0	General Fund
36	FY20 Impact Aid determination	State-support reserve fund balance to cover potential FY20 Impact Aid determination		Х		Х	\$40.3	\$22.2	General Fund
37	Instructional materials	Recurring costs to account for online and digital materials				Χ	\$35.0	\$5.0	General Fund
38	Transportation	Increase transportation distribution base by 1%				Х	\$103.7	\$1.0	General Fund
39	Dual credit transfer to HEIs	Transfer SEG for dual credit HS students receiving instruction off-campus to HEIs	Х	Х	Х	Х	\$0.0	-\$13.0	General Fund
40	Increase PED oversight	Increase PED capacity to review LEA budgets and provide technical assistance				Х	\$14.4	\$1.2	General Fund

Information Items

•	Enrollment Trends	<u>Page</u>
	 Student Membership, Enrollment Growth, and School Size 	1
	o Enrollment Changes Map	2
•	Unit Value and SEG Trends	
	Program Units and Unit Values	3
•	Student Academic Performance and Achievement Gaps	
	Reading Proficiency Rates	4
	Math Proficiency Rates	5
	Science Proficiency Rates	6
	Reading Proficiency by Grade	7
	Math Proficiency by Grade	
	Graduation Rates by Race/Ethnicity	9
	Graduation Rates by Status	10
•	Teacher Salary Comparisons	11
•	Participation in Extended Learning and District Calendars	
	 K-5 Plus and Extended Learning Time Program Participation 	13
	School Calendars	15
•	Per Student Tribal Education Allocations	20
•	Federal Stimulus Aid and Cash Balances	
	Federal ESSER Awards	21
	Cash Balance History	23
	Cash Balance History by District and Charter	24
•	Public Education Reform Fund Balances	29
•	Funding Tribal Libraries	
	Tribal Library Request Summary	30
	Tribal Library Request Analysis	31

School Size Units, Enrollment Growth Units, and Student Membership

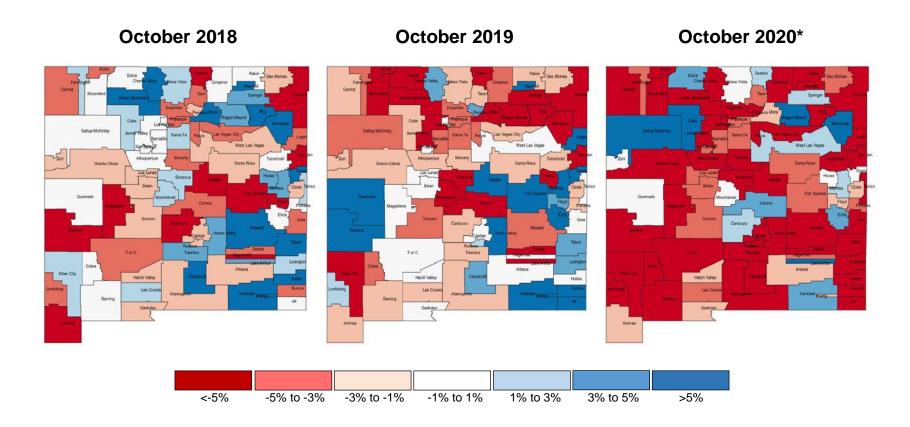


^{*}Data based on preliminary funded run. Beginning in FY15, size units include new "micro-district" units. Between FY20 and FY24, small school size units will be phased out of schools in districts with more than 2,000 students and rural school districts will phase in new rural population units.

Source: Public Education Department

Public School Student Enrollment Changes

(First Reporting Date)



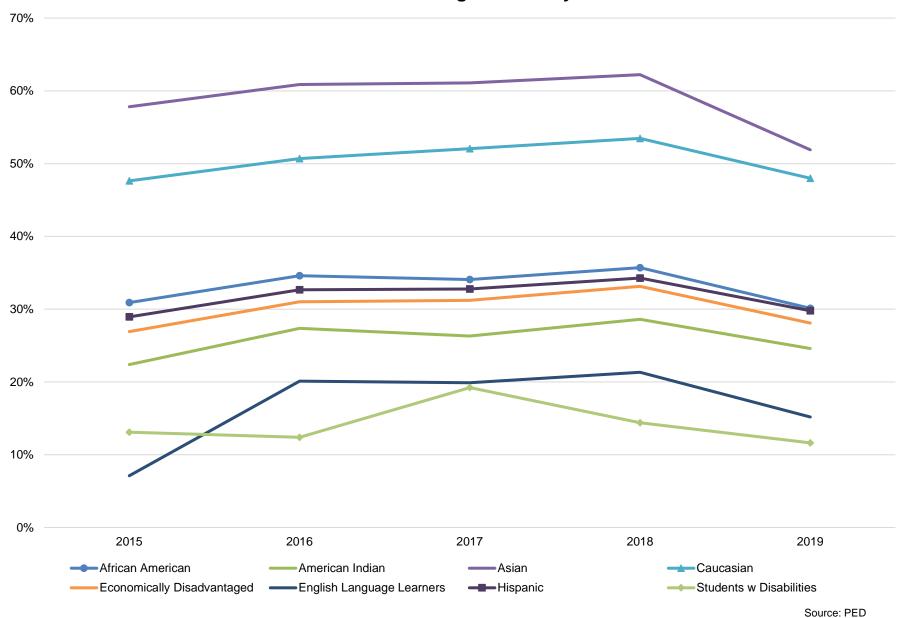
^{*}Uncertified, preliminary counts. Enrollment changes in 2020 were affected by school closures and remote learning policies caused by Covid-19. Source: PED

Public Education Funding Formula:
Student Membership and Program Unit History and Budget Assumptions

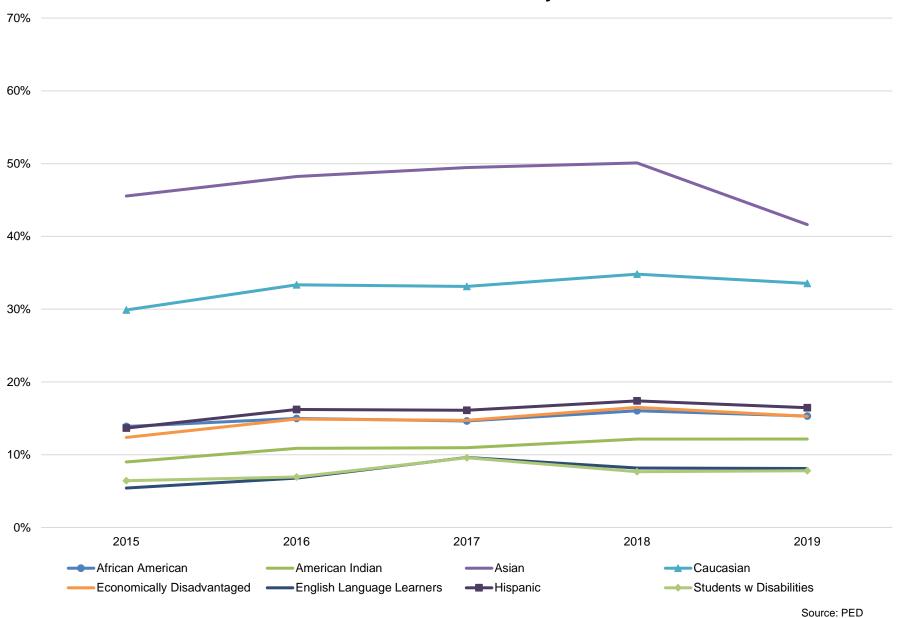
1	Otagent Meni	FY20	Jiani Onit Instol	y and Badget As	FY21	FY22			
		FY20			FY21		FY	FY22	
	FY20 PED Projection April 2019	PRELIMINARY FUNDED UNITS August 2019	FY20 FINAL FUNDED UNITS April 2020	FY21 PED Projection July 2020	PRELIMINARY FUNDED UNITS September 2020	FY21 FINAL FUNDED UNITS June 2021	FY22 Legislative Staff Projection June 2021	PRELIMINARY FUNDED UNITS August 2021	
1 ECE FTE		25,943.3	25,919.3	5, 2.2.5	25,674.5	25,674.5	22,421.2	22,084.3	
2 Grades 1-12 MEM		297,157.5	297,130.5		295,736.0	295,656.0	285,847.6	285,889.0 2	
3 Total		323,100.8	323,049.8		321,410.5	321,330.5	308,268.7	307,973.3 3	
4 MEM UNITS		323,100.0	323,043.0		321,410.3	321,330.3	300,200.7	307,373.3	
5 ECE		37,358.3	37,323.7		36,971.3	36,971.3	32,286.5	31,801.3 5	
6 Grades 1-12		350,888.5	350,859.0		349,579.3	349,495.7	338,682.8	338,693.8 6	
7 MEM Subtotal		388,246.8	388,182.7		386,550.5	386,466.9	370,969.3	370,495.1 7	
8 Special Education		300,240.0	300,102.7		300,330.3	300,400.3	370,303.3	8	
9 A/B UNITS		32,497.9	32,509.1		33,089.0	33,093.2	31,726.1	31,748.2 9	
10 CUNITS		9,154.5	9,172.5		9,299.5	9,299.5	8,905.0	8,836.0 10	
11 D UNITS		17,459.0	17,463.0		17,048.0	17,056.0	16,206.6	16,753.0 11	
12 3 & 4 YR DD		8,251.0	8,251.0		8,149.0	8,149.0	7,752.7	6,432.0 12	
13 RELATED SERVICES		45,822.5	45,832.0		46,513.3	46,513.3	46,513.3	48,946.3 13	
14 Special Education Subtotal		113,184.9	113,227.6		114,098.8	114,111.0	111,103.6	112,715.4 14	
15 Other Units			,		,	,	,	15	
16 Bilingual Multicultural Education		8,083.7	8,011.2		7,972.8	7,975.6	7,688.3	7,615.0 16	
17 Fine Arts Program		8,140.6	8,127.2		8,019.8	8,278.2	7,659.4	7,720.7 17	
18 Elementary PE		3,907.7	3,907.7		3,734.7	3,734.7	3,583.6	3,736.0 18	
19 Training and Experience/Teacher Cost Index		31,874.6	31,839.2		30,125.6	30,093.0	28,127.3	26,644.3 19	
20 Charter School Student Activities		19.9	19.9		17.3	17.3	16.3	13.5 20	
21 Home School Student Activities		17.9	17.9		19.4	19.4	29.0	19.2 21	
22 Home School Student Program		41.3	41.3		35.5	35.5	35.5	29.9 22	
23 National Board Certified Teachers		1,069.5	1,095.0		1,096.5	1,116.0	1,096.5	1,116.0 23	
24 Size Adjustment		24,071.9	24,094.0		22,096.1	21,948.0	19,885.9	20,390.8 24	
25 Micro Size		1,672.0	1,672.0		1,612.3	1,612.3	1,649.0	1,672.5 25	
26 Enrollment Growth		2,200.4	5,362.6		5,128.9	7,695.6	21,064.4	7,295.2 26	
27 At-Risk		55,386.4	55,377.7		65,314.0	65,297.2	62,914.4	60,832.2 27	
30 Rural Population		1,217.1	1,217.1		2,433.9	2,433.9	3,542.7	3,522.2	
28 K-5 Plus		6,341.7	4,784.7		4,820.1	4,272.6	5,120.1	2,609.7 28	
29 Extended Learning Time Program		9,256.7	9,162.2		14,744.6	15,578.4	16,944.6	15,692.1 29	
30 Save Harmless			229.6			998.6	1,801.6	30	
31 Hold Harmless								2,994.8	
32 Other Subtotal		153,301.4	154,959.3		167,171.4	171,106.2	181,158.6	161,903.9	
33 TOTAL UNITS	647,763.1	654,733.0	656,369.6	650,145.7	667,820.7	671,684.1	663,231.5	645,114.5 35	
36 MEM	325,508.0	323,100.8	323,049.75		321,410.5	321,330.50	308,268.7	307,973.3 36	
37 Units/Mem	1.99	2.03	2.03		2.08	2.09	2.15	2.09 37	
38 39 UNIT VALUE	\$4,565.41	\$4,565.41	\$4,602.27	\$4,531.74	\$4,531.74	\$4,536.75	\$4,770.70	\$ 4,770.70	

Source: PED and LFC Files

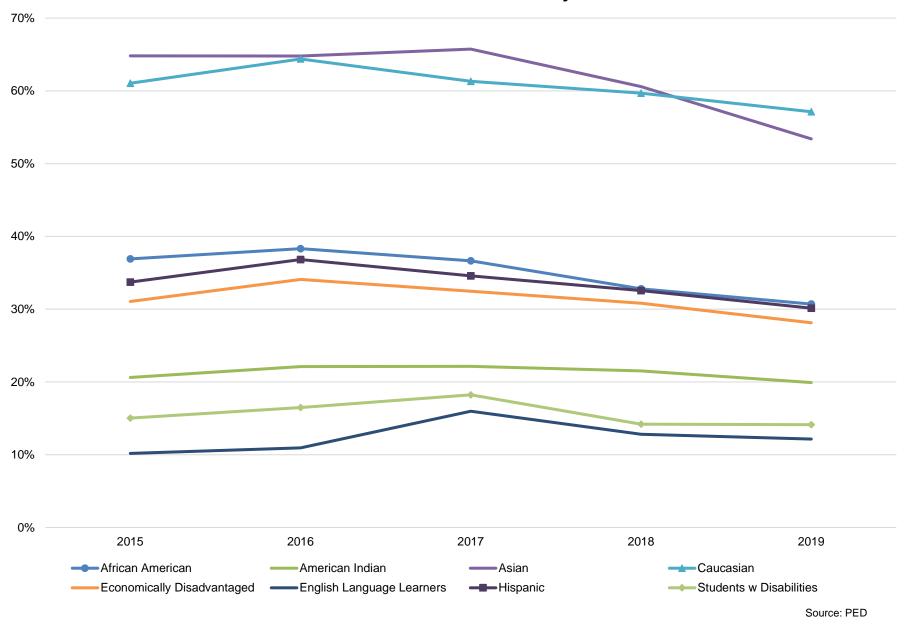
New Mexico Reading Proficiency Rates



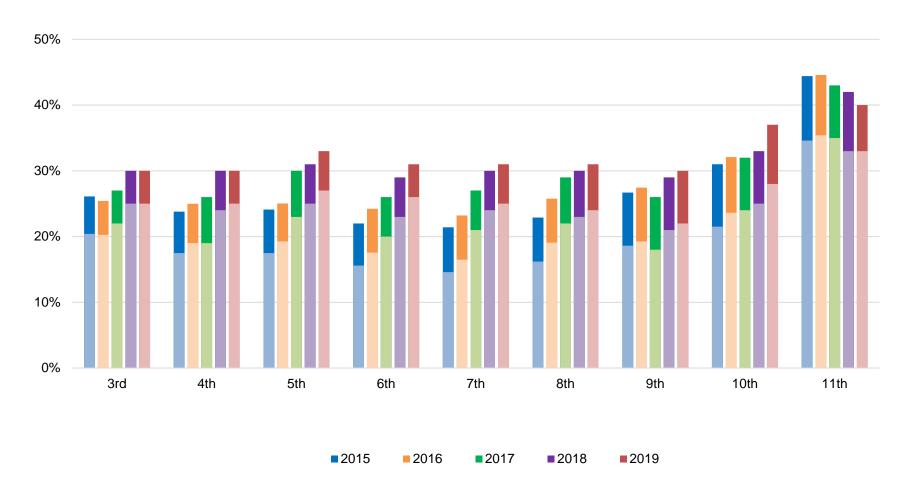
New Mexico Math Proficiency Rates



New Mexico Science Proficiency Rates



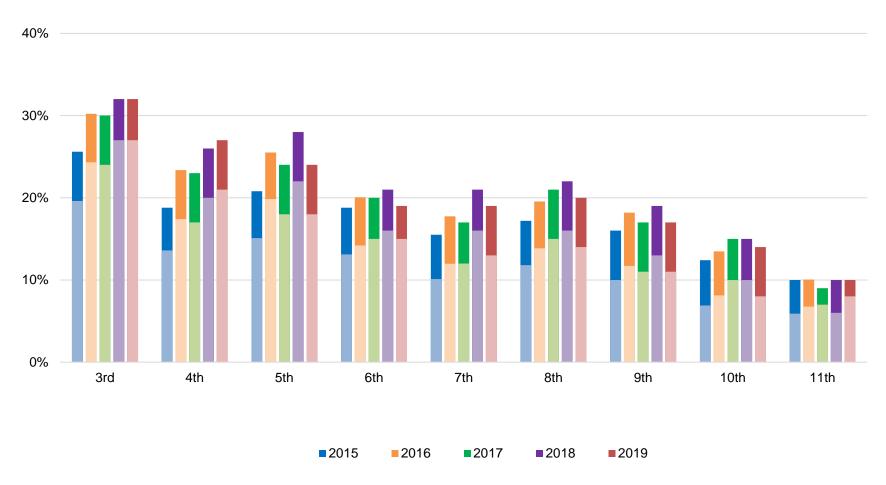
New Mexico Reading Proficiency by Grade Level



Shaded region represents the gap between the statewide average and economically disadvantaged students.

Source: PED

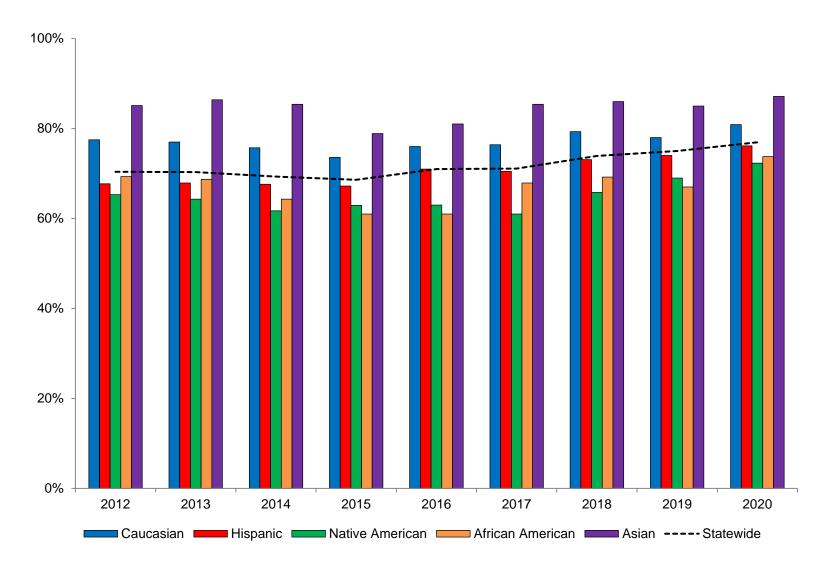
New Mexico Math Proficiency by Grade Level



Shaded region represents the gap between the statewide average and economically disadvantaged students.

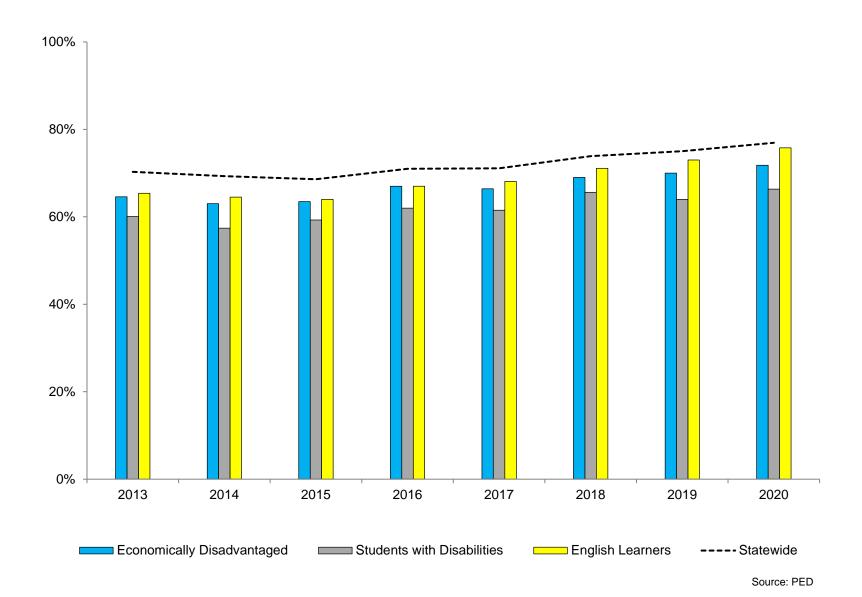
Source: PED

Four-Year Graduation Rates by Race/Ethnicity



Source: PED

4-Yr Graduation Rates by Status



Average Teacher Salary by District

SCHOOL DISTRICT	FY17	FY18	FY19	FY20	FY21
ALAMOGORDO	\$45,181	\$44,952	\$45,745	\$52,760	\$52,127
ALBUQUERQUE	\$44,924	\$45,047	\$47,547	\$54,310	\$53,890
ANIMAS	\$48,273	\$52,904	\$46,728	\$53,541	\$52,826
ARTESIA	\$48,164	\$47,971	\$50,383	\$57,031	\$55,697
AZTEC	\$45,782	\$45,289	\$47,106	\$53,368	\$53,907
BELEN	\$45,479	\$45,568	\$47,749	\$54,620	\$54,734
BERNALILLO	\$45,570	\$44,869	\$47,960	\$53,853	\$54,413
BLOOMFIELD	\$45,661	\$45,074	\$47,909	\$53,603	\$52,511
CAPITAN	\$48,966	\$48,957	\$50,488	\$55,163	\$54,389
CARLSBAD	\$57,616	\$60,329	\$101,895	\$60,834	\$59,473
CARRIZOZO	\$47,632	\$47,801	\$48,969	\$55,233	\$53,168
CENTRAL CONS.	\$47,718	\$48,380	\$45,841	\$53,549	\$52,984
CHAMA	\$44,653	\$43,701	\$43,583	\$45,093	\$42,852
CIMARRON	\$46,533	\$45,657	\$46,184	\$49,400	\$52,547
CLAYTON	\$49,897	\$49,125	\$44,736	\$56,217	\$54,314
CLOUDCROFT	\$50,390	\$50,415	\$48,480	\$55,049	\$54,095
CLOVIS	\$45,431	\$45,773	\$48,460	\$55,033	\$55,891
COBRE CONS.	\$46,593	\$46,876	\$48,718	\$52,859	\$52,875
CORONA	\$51,027	\$51,028	\$54,041	\$59,396	\$59,772
CUBA	\$49,175	\$48,409	\$49,721	\$59,037	\$59,032
DEMING	\$44,970	\$45,628	\$46,055	\$53,710	\$52,691
DES MOINES	\$45,453	\$46,309	\$47,050	\$55,773	\$54,879
DEXTER	\$48,202	\$48,084	\$47,751	\$49,704	\$51,309
DORA	\$49,103	\$48,639	\$53,204	\$60,502	\$60,930
DULCE	\$49,754	\$52,450	\$53,648	\$62,138	\$60,199
ELIDA	\$45,245	\$45,018	\$48,638	\$56,716	\$57,762
ESPANOLA	\$46,811	\$43,865	\$46,888	\$53,613	\$53,909
ESTANCIA	\$45,333	\$46,868	\$50,781	\$57,985	\$57,964
EUNICE	\$46,676	\$48,156	\$52,463	\$53,329	\$56,176
FARMINGTON	\$48,889	\$49,003	\$50,393	\$56,928	\$56,292
FLOYD	\$47,571	\$48,718	\$52,262	\$56,460	\$70,334
FT SUMNER	\$44,001	\$43,391	\$43,990	\$51,575	\$50,193
GADSDEN	\$47,399	\$47,532	\$48,910	\$56,379	\$55,147
GALLUP	\$44,566	\$46,898	\$49,557	\$56,880	\$56,648
GRADY	\$46,351	\$47,282	\$52,088	\$54,889	\$56,604
GRANTS	\$47,109	\$48,654	\$49,471	\$50,734	\$53,167
HAGERMAN	\$46,134	\$45,936	\$43,491	\$47,988	\$56,104
HATCH	\$47,687	\$47,791	\$48,391	\$53,817	\$53,134
HOBBS	\$48,674	\$49,269	\$51,918	\$58,763	\$61,053
HONDO	\$49,884	\$48,149	\$50,032	\$50,144	\$50,280
HOUSE	\$47,902	\$47,217	\$52,985	\$55,970	\$55,902
JAL	\$48,187	\$48,885	\$48,871	\$56,947	\$58,267
JEMEZ MOUNTAIN	\$50,850	\$49,169	\$48,311	\$54,275	\$54,334
JEMEZ VALLEY	\$44,524	\$45,822	\$46,960	\$58,707	\$50,932
LAKE ARTHUR	\$48,395	\$48,223	\$45,023	\$59,010	\$57,783
LAS CRUCES	\$48,784	\$48,185	\$49,625	\$54,665	\$53,896
LAS VEGAS CITY	\$46,181	\$46,685	\$49,073	\$53,760	\$54,040
LOGAN	\$50,242	\$53,307	\$51,158	\$55,114	\$57,074
LORDSBURG	\$44,214	\$42,869	\$42,593	\$51,645	\$50,809
LOS ALAMOS	\$50,271	\$50,788	\$53,489	\$60,784	\$48,717
LOS LUNAS	\$44,945	\$46,330	\$48,035	\$55,173	\$55,352
	Ţ, u .u	,,,,,,,	, , , , ,	, , · · •	+ ,

Average Teacher Salary by District

SCHOOL DISTRICT	FY17	FY18	FY19	FY20	FY21
LOVING	\$52,113	\$47,267	\$51,280	\$64,532	\$57,562
LOVINGTON	\$48,220	\$49,750	\$52,230	\$60,886	\$61,896
MAGDALENA	\$47,245	\$46,353	\$48,705	\$50,167	\$52,005
MAXWELL	\$33,625	\$49,394	\$52,948	\$57,174	\$56,788
MELROSE	\$46,978	\$49,013	\$50,571	\$55,235	\$57,285
MESA VISTA	\$45,422	\$45,010	\$45,100	\$51,579	\$51,646
MORA	\$46,906	\$46,599	\$45,655	\$49,754	\$53,285
MORIARTY-EDGEWOO	\$47,527	\$48,371	\$49,785	\$54,915	\$55,500
MOSQUERO	\$49,087	\$47,892	\$48,781	\$52,096	\$48,457
MOUNTAINAIR	\$46,100	\$47,357	\$43,043	\$53,550	\$53,242
PECOS	\$44,065	\$44,653	\$48,276	\$53,841	\$51,953
PENASCO	\$48,087	\$46,224	\$47,748	\$53,265	\$53,121
POJOAQUE	\$48,216	\$48,397	\$49,237	\$55,542	\$51,080
PORTALES	\$47,836	\$48,438	\$51,321	\$56,095	\$55,478
QUEMADO	\$48,792	\$49,117	\$46,006	\$55,500	\$55,271
QUESTA	\$44,619	\$44,343	\$46,451	\$54,255	\$49,734
RATON	\$46,682	\$45,748	\$47,756	\$46,652	\$52,502
RESERVE	\$50,446	\$49,043	\$49,443	\$51,869	\$53,811
RIO RANCHO	\$44,828	\$44,813	\$47,309	\$52,672	\$52,076
ROSWELL	\$46,480	\$46,631	\$48,837	\$53,992	\$52,677
ROY	\$47,963	\$48,037	\$48,512	\$55,063	\$54,180
RUIDOSO	\$46,558	\$46,591	\$47,621	\$56,789	\$53,498
SAN JON	\$45,676	\$49,729	\$51,986	\$55,947	\$56,765
SANTA FE	\$46,328	\$46,462	\$48,950	\$54,369	\$54,252
SANTA ROSA	\$44,075	\$43,982	\$46,340	\$51,776	\$51,547
SILVER CITY	\$47,878	\$48,259	\$50,330	\$54,723	\$54,097
SOCORRO	\$44,141	\$45,441	\$46,471	\$52,758	\$52,204
SPRINGER	\$47,847	\$48,236	\$48,597	\$54,093	\$55,216
TAOS	\$45,976	\$45,955	\$48,595	\$52,997	\$53,585
TATUM	\$58,853	\$58,190	\$61,035	\$62,183	\$63,954
TEXICO	\$59,044	\$58,399	\$55,044	\$62,731	\$63,736
TRUTH OR CONS.	\$49,524	\$49,625	\$51,946	\$56,943	\$59,178
TUCUMCARI	\$48,915	\$49,167	\$51,262	\$55,587	\$58,446
TULAROSA	\$52,626	\$52,875	\$55,300	\$61,044	\$60,268
VAUGHN	\$47,377	\$47,377	\$51,597	\$59,699	\$61,423
WAGON MOUND	\$46,500	\$46,965	\$45,054	\$48,104	\$53,667
WEST LAS VEGAS	\$45,582	\$45,923	\$46,170	\$48,006	\$46,391
ZUNI	\$48,324	\$47,875	\$48,278	\$56,321	\$59,863

Source: PED

K-5 Plus and Extended Learning Student Participation

District/Charter ALAMOGORDO	Students (FY19)	Actual (FY20)	Students Budgeted (FY21)	Students Budgeted (FY22)	K-5 Total ¹ Students	Percent of K-5 Total ¹ Students	Students Actual (FY20)	ELTP Students Budgeted (FY21)	ELTP Students Budgeted (FY22)	K-12 Total ¹ Students	Percent of K-12 Total ¹ Students
ALAMOGORDO	` ,	(F120)	. ,	, ,	0.500	20/	(1120)	(F121)	, ,	5 400	4040/
ALBUQUERQUE	218 3,796	1,688	-	-	2,529 32,559	0% 0%	6,808	3,256	5,474 6,678	5,429 72,523	101% 9%
ANIMAS	3,7 90	-	-	-	60	0%	-	-	-	144	0%
ARTESIA	360	389	-	-	1,724	0%	1,785	480	-	3,655	0%
AZTEC		29	-	-	947	0%	381	2,608	2,210	2,197	101%
BELEN	159	155	-	-	1,540	0%	510	665	3,571	3,550	101%
BERNALILLO	236	419	- 1 100	-	1,260	0%	1,290	2,796	-	2,655	0%
BLOOMFIELD CAPITAN	174	193	1,190	-	1,018 157	0% 0%	1,189	-	-	2,450 404	0% 0%
CARLSBAD	322	469	-	-	3,115	0%	-			6,439	0%
CARRIZOZO	39	38	-	54	55	99%	-	-	-	138	0%
CENTRAL CONS.		-	2,037	2,296	2,023	114%	-	5,275	5,005	4,943	101%
CHAMA VALLEY	26	48	-	154	156	99%	-	386	355	358	99%
CIMARRON		-	-	-	160	0%	-	341	-	321	0%
CLAYTON		-	-	-	164	0%	415	415	375	375	100%
CLOUDCROFT CLOVIS	268	-	-	-	148 3,532	0% 0%	-	-	367	370 7,449	99% 0%
COBRE CONS.	208	196	- 481	-	3,532	0%	797	1,106	1,003	1,009	99%
CORONA	211	-	-	-	22	0%	-	63	-	60	0%
CUBA	33	31	211	217	215	101%	255	547	560	587	95%
DEMING	1,071	1,742	-	2,349	2,130	110%	3,572	5,046	5,085	4,822	105%
DES MOINES		-	-	•	44	0%	-	-	-	86	0%
DEXTER	141	96	150	-	332	0%			-	812	0%
DORA DULCE	88	- 91	-	-	91 286	0% 0%	- 291	-	600	208 604	0% 99%
ELIDA	88	- 91	-	-	72	0%	- 291	-	600	158	99%
ESPAÑOLA	404	-	-	-	1,465	0%	-	-	3,025	3,039	100%
ESTANCIA		-	-	-	234	0%	-	-	-	540	0%
EUNICE	96	85	-	-	326	0%	-	-	-	726	0%
FARMINGTON		169	-	-	4,465	0%	-		-	10,500	0%
FLOYD		-	-	-	113	0%	-	-	-	202	0%
FT. SUMNER	41	65	127	-	114	0%	129	127	251	251	100%
GADSDEN GALLUP	1,513 880	974 1,112	1,250	-	5,359 5,214	0% 0%	12,684 10,665	12,036 11,197	12,307	12,409 11,792	99% 0%
GRADY	000	1,112			76	0%	-	- 11,197		166	0%
GRANTS	206	314	_	1,394	1,352	103%	-	3,250	3,062	3,089	99%
HAGERMAN	80	91	-	155	157	99%	-	-	213	372	57%
HATCH	450	301	-		505	0%	188	400	1,167	1,174	99%
HOBBS	202	238	-	-	4,374	0%	-	10,300	9,419	9,499	99%
HONDO		-	-	-	55	0%	-	-	131	131	100%
HOUSE JAL		-	-	-	24	0% 0%	-	509	447	58 456	0% 98%
JEMEZ MOUNTAIN	26	43	149	123	106	116%	-	-	195	197	99%
JEMEZ VALLEY	35	30	-	-	111	0%	-	258	262	267	98%
LAKE ARTHUR		-	-	-	39	0%	-	106	114	104	110%
LAS CRUCES	2,140	2,733	-	•	10,041	0%	10,080	8,035	-	22,936	0%
LAS VEGAS CITY	132	114	577	-	580	0%	-		1,373	1,285	107%
LOGAN	0.4	-	-	-	81	0%	-	-	-	296	0%
LORDSBURG LOS ALAMOS	84	62	80 1,685	-	199 1,420	0% 0%	307	695	-	434 3,449	0% 0%
LOS LUNAS	408	292	- 1,000	-	3,339	0%	8,208	8,208	7,960	7,848	101%
LOVING	98	28	-	-	263	0%	-	619	-	585	0%
LOVINGTON	98	120	-		1,510	0%	1,596	3,709	3,377	3,466	97%
MAGDALENA		-	-	-	117	0%				268	0%
MAXWELL	11	-	-	-	37	0%	-	-	-	115	0%
MELROSE		-	-	-	124	0%	-	-	-	268	0%
MESA VISTA MORA	20	-	-	230	92 188	0% 122%	-	-	444	235 398	0% 112%
MORIARTY	20	-	-	-	900	0%	-	2,334	2,100	2,122	99%
MOSQUERO		-	-	-	39	0%	-	-	-	103	0%
MOUNTAINAIR		-	-	-	87	0%	213	•	-	215	0%
PECOS	76	91	-	-	931	0%	-		-	1,977	0%
PEÑASCO		-	-	•	144	0%	-	345	307	319	96%
POJOAQUE	77	75	-	-	652	0%	777	1,817	1,725	1,739	99%
PORTALES QUEMADO		-	-	-	1,079 67	0% 0%	-	-	-	2,476 154	0% 0%
QUESTA	38	27	-	-	112	0%	219	-	-	274	0%
RATON	30	-	-	-	371	0%	-	870	798	814	98%
RESERVE		-	-	-	48	0%	-	-	-	101	0%
RIO RANCHO		-	-	-	7,059	0%	2,900	16,866	16,087	16,216	99%
ROSWELL	1,941	1,375	4,288	•	4,113	0%	6,447	9,962	9,153	9,311	98%
ROY		-	-	-	28	0%		-	-	53	0%
RUIDOSO SAN JON	102	-	-	-	772 53	0% 0%	-	250	250 105	1,729 107	14% 98%

K-5 Plus and Extended Learning Student Participation

District/Charter	K-5 Plus Actual Students (FY19)	K-5 Plus Students Actual (FY20)	K-5 Plus Students Budgeted (FY21)	K-5 Plus Students Budgeted (FY22)	K-5 Total ¹ Students	Percent of K-5 Total ¹ Students	ELTP Students Actual (FY20)	ELTP Students Budgeted (FY21)	ELTP Students Budgeted (FY22)	K-12 Total ¹ Students	Percent of K-12 Total ¹ Students
SANTA FE	839	975	-	-	5,384	0%	4,626	1,426	12,351	11,591	107%
SANTA ROSA		-	-	-	255	0%	-	608	562	584	96%
SILVER CITY CONS.	61	-	-	-	1,008	0%	-	-	-	2,240	0%
SOCORRO	82	110	-	536	545	98%	507	1,396	1,033	1,341	77%
SPRINGER		-	-	-	64	0%	-	132	131	132	99%
TAOS	189	43	-	-	778	0%	378	2,056	1,954	1,971	99%
TATUM		-	-	-	129	0%	-	337	327	324	101%
TEXICO		-	-	-	221	0%	-	-	-	516	0%
TRUTH OR CONSEQ.	150	-	-	-	512	0%	-	1,180	-	1,141	0%
TUCUMCARI		-	-	-	410	0%	-	833	-	848	0%
TULAROSA		-	-	-	369	0%	-	-	-	788	0%
VAUGHN		-	-	-	27	0%	-	52	52	49	107%
WAGON MOUND	24	27	-	38	31	123%	-	75	-	75	0%
WEST LAS VEGAS	89	62	-	-	629	0%	-	-	-	1,413	0%
ZUNI		-	-	-	552	0%	-	1,225	1,219	1,220	100%
STATEWIDE ²	18,227	15,967	14,242	8,699	133,341	7%	82,816	141,622	142,656	307,973	46%

Total Students are estimates based on FY22 student membership in the preliminary funding formula.

Source: PED

pating.

Districts	46	40	12	11	27	45	44
Charters	3	8	4	6	27	67	74

^{2.} Statewide includes charter schools, which are not shown.

School District or Charter School	School Week	Instructional Days	Non- Instructional Days	Teacher Contract Days	Change in Instructional Days from Prior Year
School Districts		,	,		
Alamogordo Public Schools	5-day	176	8	184	
Albuquerque Public Schools (Traditional)	5-day	178	6	184	
Albuquerque Public Schools (Extended)	5-day	188	6	194	
Animas Public Schools	4-day	150	5	155	
Artesia Public Schools	5-day	178	4	182	
Aztec Municipal Schools (Traditional)	5-day	180	5	185	
Belen Consolidated Schools	5-day	176	6	182	
Bernalillo Public Schools	5-day	176	6	182	
Bloomfield Schools	5-day	178	7	185	
Capitan Municipal Schools	4-day	145	9	154	
Carlsbad Municipal Schools	5-day	179	6	185	
Carrizozo Municipal Schools	4-day	147	8	155	
Central Consolidated Schools	5-day	175	10	185	
Chama Valley Independent Schools	4-day	160	10	170	1
Cimarron Municipal Schools	4-day	161	10	171	1
Clayton Municipal Schools (Extended)	5-day	168	12	180	-
Cloudcroft Municipal Schools	4-day	149	7	156	
Clovis Municipal Schools	5-day	170	13	183	-
Cobre Consolidated Schools	4-day	154	11	165	
Corona Municipal Schools	4-day	150	6	156	
Cuba Independent Schools	5-day	173	10	183	
Deming Public Schools	5-day	175	8	184	
Des Moines Municipal Schools	5-day	175	6	181	
Dexter Consolidated Schools	5-day	177	5	182	
Dora Municipal Schools	4-day	150	8	158	
Dulce Independent Schools	5-day	171	14	185	
Elida Municipal Schools	4-day	151	7	158	
Española Public Schools	5-day	179	5	184	
Estancia Municipal Schools	5-day	178	5	183	
Eunice Municipal Schools	5-day	176	8	184	
Farmington Municipal Schools	5-day	163	22	185	-
Floyd Municipal Schools	4-day	151	8	159	
Fort Sumner Municipal Schools	5-day	160	12	172	
Gadsden Independent Schools (Extended)	5-day	180	10	190	
Gallup-McKinley County Schools (Extended)	5-day	188	2	190	
Grady Municipal Schools	4-day	147	6	153	
Grants Cibola County Schools	5-day	175	9	184	
Hagerman Municipal Schools	5-day	179	5	184	
Hatch Valley Public Schools	5-day	175	8	183	-
Hobbs Municipal Schools	5-day	188	2	190	
Hondo Valley Public Schools	4-day	160	4	164	1
House Municipal Schools	4-day	146	4	150	
Jal Public Schools	4-day	150	11	161	
Jemez Mountain Public Schools	4-day	151	11	162	
Jemez Valley Public Schools	4-day	150	11	161	
Lake Arthur Municipal Schools	5-day	190	2	192	1
Las Cruces Public Schools	5-day	174	9	183	-
Las Vegas City Public Schools	5-day	174	9	183	-
Logan Municipal Schools	4-day	146	5	151	

School District or Charter School	School Week	Instructional Days	Non- Instructional Days	Teacher Contract Days	Change in Instructional Days from Prior Year
Lordsburg Municipal Schools	4-day	150	15	165	-/
Los Alamos Public Schools	5-day	182	8	190	
Los Lunas Public Schools (Extended)	5-day	181	9	190	
Loving Municipal Schools	4-day	150	11	161	
Loving Municipal Schools	5-day	178	6	184	
Magdalena Municipal Schools		142	8	150	
Maxwell Municipal Schools	4-day 4-day	147	5	152	
<u>'</u>					
Melrose Public Schools	4-day	151	9	160	
Mesa Vista Consolidated Schools	4-day	150	10	160	
Mora Independent Schools	5-day	180	5	185	
Moriarty Municipal Schools	5-day	182	9	191	
Mosquero Municipal Schools	4-day	144	6	150	
Mountainair Public Schools (Traditional)	4-day	152	6	158	-
Pecos Independent Schools	5-day	173	7	180	
Penasco Independent Schools	4-day	150	13	163	
Pojoaque Valley Public Schools	5-day	177	6	183	
Portales Municipal Schools	5-day	176	7	183	
Quemado Independent Schools	4-day	150	6	156	
Questa Independent Schools (Extended)	4-day	158	18	176	
Raton Public Schools	5-day	174	9	183	
Reserve Public Schools	4-day	151	3	154	
Rio Rancho (Traditional)	5-day	176	6	182	
Roswell Independent Schools	5-day	178	5	183	
Roy Municipal Schools	4-day	145	4	149	
Ruidoso Municipal Schools	5-day	177	5	182	=.
San Jon Municipal Schools	4-day	146	6	152	
Santa Fe Public Schools (Traditional)	5-day	175	7	182	
Santa Rosa Consolidated Schools	5-day	172	8	180	
Silver Consolidated Schools	5-day	178	5	183	
Socorro Consolidated Schools	5-day	191	5	196	2
Springer Municipal Schools	4-day	150	7	157	
Taos Municipal Schools (Extended)	5-day	185	7	192	
Tatum Municipal Schools	4-day	156	5	161	
Texico Municipal Schools	4-day	152	4	156	
Truth or Consequences Municipal Schools	5-day	172	6	178	-
Tucumcari Public Schools	4-day	150	5	155	
Tularosa Municipal Schools	5-day	178	5	183	
Vaughn Municipal Schools	4-day	150	10	160	
Wagon Mound Public Schools	4-day	150	6	156	
West Las Vegas Public Schools	5-day	180	5	185	
Zuni Public Schools	5-day	190	11	201	1
Charter Schools	o day	130		201	<u> </u>
Albuquerque					
ACE Leadership High School	5-day	180	28	208	
ACE Leadership High School	5-day	180	28	208	
ACES Technical Charter School	5-day	185	15	200	
Albuquerque Charter Academy	4-day	159	10	169	
<u> </u>			16		2
Albuquerque Collegiate Charter (Extended)	5-day	180		180	2
Albuquerque Institute for Math and Science Albuquerque School of Excellence	5-day 5-day	182 170	9	191 182	

	School District or Charter School	School Week	Instructional Days	Non- Instructional Days	Teacher Contract Days	Change in Instructional Days from Prior Year
0 /	Albuquerque Sign Language Academy	5-day	200	11	211	-4
- 1-	Albuquerque Talent Development	4-day	150	20	170	
H	Alice King Community School	4-day	166	20	186	
⊢	Amy Biehl Charter High School (Extended)	5-day	183	20	203	10
Н	Cesar Chavez Community School	5-day	180	11	191	
⊢	Christine Duncan's Heritage Academy	4-day	180	10	190	25
Н	Cien Aguas International	5-day	180	15	195	
Н	Coral Community Charter (Extended)	5-day	167	10	177	
H	Corrales International School (Extended)	5-day			Provided	
⊢	Cottonwood Classical Prep	5-day	177	11	188	-1
⊢	Digital Arts & Technology Academy	5-day	176	10	186	-1
-	East Mountain High School	5-day	170	14	184	-10
⊢	El Camino Real Academy (Extended)	5-day	181	3	184	-10
⊢				1	-	
_	Explore Academy	5-day	189		190	18
-	Gilbert L Sena Charter High School	5-day	184	7	191	4
H	Gordon Bernell Charter School	4-day	170	12	182	-4
Н	GREAT Academy	4-day	161	18	179	
H	Health Leadership High School (Extended)	5-day	177	32	209	10
⊢	Horizon Academy West	4-day	150	4	154	
∍ I	nternational School at Mesa del Dol (Extended)	5-day	183	10	193	10
o I	La Academia de Esperanza	5-day	180	6	186	
1 l	La Promesa Early Learning	5-day		No Data	Provided	
2 l	Los Puentes	5-day	181	16	197	1
3 [Mark Armijo Academy	5-day	177	8	185	11
4 I	Media Arts Collaborative	5-day	176	9	185	2
5 I	Mission Achievement and Success	5-day	182	15	197	
6 1	Montessori Elementary School	5-day	180	4	184	
7 1	Montessori of the Rio Grande	5-day	172	8	180	-1
вΙ	Mountain Mahogany Community School	5-day	177	10	187	
1 6	Native American Community Academy	5-day	185	6	191	4
1 c	New America School - Albuquerque	4-day	150	16	166	
ιĪ	New Mexico International School	5-day	182	9	191	16
2 1	North Valley Academy	5-day	179	8	184	2
-	Public Academy for Performing Arts (PAPA)	5-day	168	11	179	
⊢	Robert F. Kennedy Charter School (Extended)	5-day	178	10	188	-2
⊢	Siembra Leadership High School	5-day	168	28	196	
⊢	Solare Collegiate (Extended)	5-day	188	17	205	·
-	South Valley Academy	5-day	178	16	194	
-	South Valley Prep	5-day	175	10	185	
_	Southwest Aero., Math, and Science ¹	5-day	157	32	188	1.5
- 1-	Southwest Preparatory Learning Center	5-day	170	14	184	1.0
⊢	. , ,			14		1
Н	Southwest Secondary Learning Center	5-day	171		185	
Н	Fechnology Leadership	5-day	177	25	202	10
⊢	Fierra Adentro	5-day	178	4	182	
-	Twenty-First Century Public Academy	5-day	167	9	176	2
Н	William W. & Josephine Dorn	5-day	177	10	187	
Н	Aztec	1 1				
1	Mosaic Academy Charter	5-day	179	6	185	
	Carlsbad					

School District or Charter School	School Week	Instructional Days	Non- Instructional Days	Teacher Contract Days	Change in Instructional Days from Prior Year
Pecos Connections Academy	5-day	180	15	195	
Central	o day			200	
Dream Dine' Charter School	5-day	190	11	201	10
Cimarron	o day				
Moreno Valley High School	4-day	151	20	171	
Deming	. uuj				
Deming Cesar Chavez Charter High	4-day	142	10	152	
Española					_
La Tierra Montessori School	5-day	170	14	184	
McCurdy Charter School	5-day	173	10	183	
Gallup-McKinley County	o day	110	10	100	
Dzit Dit Lool DEAP	5-day	153	35	188	
Hozho Academy (Extended)	5-day	188	16	204	15
Middle College High School (Extended)	5-day	179	14	193	
Six Directions Indigenous School	5-day	180	10	190	-
Jemez Valley	3-day	100	10	130	
	E dov	170	7	177	,
San Diego Riverside (Extended)	5-day	170 178	3	177	<u>-</u>
Walatowa Charter High School	5-day	1/8	3	181	
Las Cruces	Ir a		No Data	Dunidad	
Alma D'Arte Charter	5-day	400		Provided	
J Paul Taylor Academy	5-day	183	6	189	
La Academia Dolores Huerta	5-day	172	12	184	
Las Montañas Charter	4-day	150	13	163	
New America School - Las Cruces	4-day	ı		Provided	
Raíces Del Saber Xinachtli Community School	5-day	174	10	184	-6
Los Lunas		T T	T		
School of Dreams Academy (Extended)	5-day	186	7	193	10
Moriarty	•		T		
Estancia Valley Classical Academy	5-day	175	7	182	
Questa					
Red River Valley Charter School	4-day	151	9	160	
Roots And Wings Community School (Extended)	4-day	165	22	187	
Rio Rancho					
ASK Academy	4-day	153	25	178	
Sandoval Academy Of Bilingual Education	5-day	178	6	184	2
Roswell					
Sidney Gutierrez Middle School	5-day	178	6	184	
Santa Fe					
Academy for Tech. and the Classics (Extended)	5-day	184	10	194	2
MASTERS Program	5-day	171	8	179	
Monte Del Sol Charter	5-day	175	7	182	3
New Mexico Connections Academy	5-day	180	15	195	
New Mexico School For The Arts	5-day	183	7	190	
Tierra Encantada Charter School	4-day	149	36	185	3
Turquoise Trail Charter School (Extended)	5-day	188	10	198	
Silver City					
Aldo Leopold Charter (Extended)	5-day	172	12	184	-1
Socorro					
Cottonwood Valley Charter School	5-day	181	9	190	

	School District or Charter School	School Week	Instructional Days	Non- Instructional Days	Teacher Contract Days	Change in Instructional Days from Prior Year	
200	Anansi Charter School	5-day	172	13	185		200
201	Taos Academy (Extended)	4-day	151	15	166	-10	201
202	Taos Integrated School of the Arts	4-day	144	40	184	1	202
203	Taos International School	5-day	156	10	166	-7	203
204	Taos Municipal Charter School	5-day	170	10	180		204
205	Vista Grande High School	5-day	175	12	187	1	205
206	West Las Vegas						206
207	Rio Gallinas School	5-day	175	10	185	-5	207

^{208 &}lt;sup>1</sup>School has half days on Fridays.

Source: LESC Files 208

209

Note: Some school districts have extended learning time programs for only some students. These schools have both a "traditional" calendar, which does not include any extended learning time program days, or "extended" calendars, which include additional instructional days.

Tribal Education Appropriations (Laws 2021, Chapter 140)

Pueblo/Tribe	Number of Children (Ages 5-17)	I D	Tribal Education epartment Allocation	` L	Native Language Allocation	Tribal Library Allocation		Total Allocation pe Child	
Acoma	537	\$	200,000	\$	73,000	\$	200,000	\$	881
Cochiti	330	\$	200,000	\$	73,000	\$	200,000	\$	1,433
Isleta	662	\$	200,000	\$	73,000	\$	200,000	\$	715
Jemez	486	\$	200,000	\$	73,000	\$	200,000	\$	973
Jicarilla	880	\$	200,000	\$	73,000	\$	200,000	\$	538
Laguna	772	\$	200,000	\$	73,000	\$	200,000	\$	613
Mescalero	869	\$	200,000	\$	73,000	\$	200,000	\$	544
Nambe	253	\$	200,000	\$	73,000	\$	200,000	\$	1,870
Navajo Nation	27,550	\$	300,000	\$	82,700	\$	300,000	\$	25
Ohkay Owingeh	799	\$	200,000	\$	73,000	\$	200,000	\$	592
Picuris	276	\$	200,000	\$	73,000	\$	200,000	\$	1,714
Pojoaque	556	\$	200,000	\$	73,000	\$	200,000	\$	851
San Felipe	736	\$	200,000	\$	73,000	\$	200,000	\$	643
San Ildefonso	311	\$	200,000	\$	73,000	\$	200,000	\$	1,521
Sandia	883	\$	200,000	\$	73,000	\$	200,000	\$	536
Santa Ana	157	\$	200,000	\$	73,000	\$	200,000	\$	3,013
Santa Clara	1,756	69	200,000	69	73,000	\$	200,000	\$	269
Santo Domingo	546	\$	200,000	\$	73,000	\$	200,000	\$	866
Taos	597	\$	200,000	\$	73,000	\$	200,000	\$	792
Tesuque	179	\$	200,000	\$	73,000	\$	200,000	\$	2,642
Zia	266	\$	200,000	\$	73,000	\$	200,000	\$	1,778
Zuni	2,047	\$	200,000	\$	73,000	\$	200,000	\$	231
Total	41,448	\$	4,500,000	\$	1,615,700	\$	4,500,000	\$	256

Source: PED, KidsCount

Elementary and Secondary School Emergency Relief (ESSER) Fund Distributions to School Districts

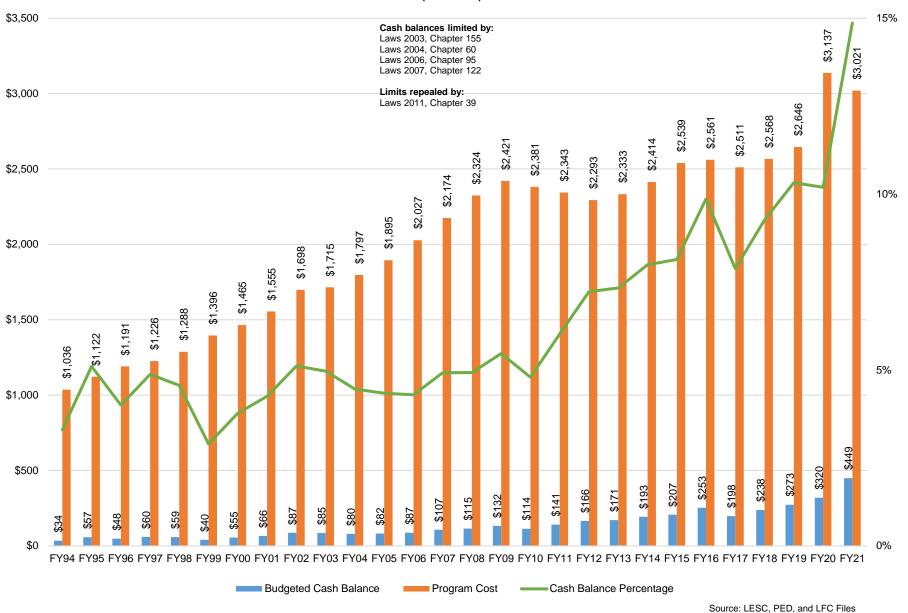
SCHOOL DISTRICTS	S ESSER	SA ESSER	Ect	ARP ESSER
Alamogordo	\$ 1,557,526	\$ 6,263,743	\$	14,136,005
Albuquerque	\$ 25,981,991	\$ 104,489,114	\$	235,810,856
Animas	\$ 63,223	\$ 254,259	\$	573,810
Artesia	\$ 608,433	\$ 2,446,873	\$	
Aztec	\$ 390,507	\$ 1,570,464	\$	5,522,099 3,544,220
Belen	\$ 1,222,832	\$, ,	\$	11,098,346
	\$	4,917,739	\$	
Bernalillo	\$ 808,774	\$ 3,252,565	\$	7,340,384
Bloomfield	\$ 764,506	\$ 3,074,537	\$	6,938,611
Capitan	200,284	805,461	\$	1,817,764
Carlsbad	\$ 988,628	\$ 3,975,862	\$	8,972,719
Carrizozo	\$ 80,198	\$ 322,524		727,871
Central	\$ 2,477,755	\$ 9,964,535	\$	22,487,947
Chama Valley	\$ 75,809	\$ 304,874	\$	688,040
Cimarron	\$ 91,155	\$ 366,590	\$	827,319
Clayton	\$ 124,155	\$ 499,303	\$	1,126,827
Cloudcroft	\$ 150,923	\$ 606,952	\$	1,369,769
Clovis	\$ 1,933,515	\$ 7,775,818	\$	17,548,454
Cobre	\$ 384,039	\$ 1,544,449	\$	3,485,511
Corona	\$ 11,003	\$ 44,249	\$	99,861
Cuba	\$ 596,932	\$ 2,400,621	\$	5,417,718
Deming	\$ 2,492,794	\$ 10,025,015	\$	22,624,438
Des Moines	\$ 30,452	\$ 122,468	\$	276,385
Dexter	\$ 180,009	\$ 723,926	\$	1,633,754
Dora	\$ 26,707	\$ 107,403	\$	242,387
Dulce	\$ 242,203	\$ 974,041	\$	2,198,215
Elida	\$ 10,062	\$ 40,465	\$	91,322
Espanola	\$ 1,442,671	\$ 5,801,844	\$	13,093,591
Estancia	\$ 155,379	\$ 624,870	\$	1,410,206
Eunice	\$ 172,255	\$ 692,739	\$	1,563,372
Farmington	\$ 2,218,994	\$ 8,923,902	\$	20,139,447
Floyd	\$ 29,282	\$ 117,761	\$	265,762
Fort Sumner	\$ 86,563	\$ 348,124	\$	785,645
Gadsden	\$ 7,823,499	\$ 31,462,965	\$	71,005,565
Gallup	\$ 7,094,180	\$ 28,529,938	\$	64,386,315
Grady	\$ 9,779	\$ 39,328	\$	88,756
Grants/Cibola	\$ 1,640,533	\$ 6,597,562	\$	14,889,367
Hagerman	\$ 107,938	\$ 434,082	\$	979,635
Hatch	\$ 655,883	\$ 2,637,697	\$	5,952,750
Hobbs	\$ 2,300,255	\$ 9,250,701	\$	20,876,966
Hondo Valley	\$ 38,658	\$ 155,465	\$	350,854
House	\$ 5,000 ¹	\$ -	\$	-
Jal	\$ 37,186	\$ 149,545	\$	337,493
Jemez Mountain	\$ 149,449	\$ 601,022	\$	1,356,386
Jemez Valley	\$ 128,444	\$ 516,549	\$	1,165,746
Lake Arthur	\$ 30,271	\$ 121,738	\$	274,738
Las Cruces	\$ 7,386,048	\$ 29,703,712	\$	67,035,287
Las Vegas City	\$ 488,495	\$ 1,964,530	\$	4,433,548
Logan	\$ 28,719	\$ 115,496	\$	260,650
Lordsburg	\$ 206,126	\$ 828,954	\$	1,870,782
Los Alamos	\$ 43,414	\$ 174,592	\$	394,020
Los Lunas	\$ 1,584,710	\$ 6,373,068	\$	14,382,729
Loving	\$ 76,279	\$ 306,763	\$	692,302
Lovington	\$ 600,994	\$ 2,416,966	\$	5,454,604
Magdalena	\$ 233,682	\$ 939,774	\$	2,120,880

Elementary and Secondary School Emergency Relief (ESSER) Fund **Distributions to School Districts**

CARE	ES ESSER	CRR	SA ESSER	Est.	ARP ESSER
\$	24,034	\$	96,654	\$	218,129
\$	32,600	\$	131,104	\$	295,875
\$	108,746	\$	437,332		986,970
\$	108,488	\$	436,294		984,627
\$	546,646	\$	2,198,391	\$	4,961,324
\$	6,680 ¹	\$	-	\$	-
\$	164,466	\$	661,418	\$	1,492,687
\$	156,466	\$	629,242	\$	1,420,073
\$	160,736	\$	646,418	\$	1,458,834
\$	310,816	\$	1,249,978	\$	2,820,949
\$	900,187	\$	3,620,191	\$	8,170,042
\$	129,312	\$	520,040	\$	1,173,624
\$	142,902	\$	574,695	\$	1,296,971
\$	267,412	\$	1,075,425	\$	2,427,017
\$	64,570	\$	259,674	\$	586,032
\$	1,873,753	\$	7,535,482	\$	17,006,064
\$	2,962,972	\$	11,915,880	\$	26,891,737
\$	6,090 ¹	\$	4,382	\$	9,890
\$	459,425	\$	1,847,623	\$	4,169,712
\$	27,967	\$	112,472	\$	253,826
\$	2,684,545	\$	10,796,159	\$	24,364,753
\$	177,484	\$	713,768	\$	1,610,830
\$	810,328	\$	3,258,814	\$	7,354,486
\$	801,754	\$	3,224,333	\$	7,276,670
\$	58,615	\$	235,727	\$	531,989
\$	997,544	\$	4,011,719	\$	9,053,641
\$	56,711	\$	228,069		514,705
\$	136,697	\$	549,741		1,240,655
\$	631,671	\$	2,540,326		5,733,003
\$	417,337	\$	1,678,362		3,787,725
\$	477,087	\$	1,918,652	\$	4,330,010
\$	27,357	\$	110,019	\$	248,291
\$	95,129	\$	382,571	\$	863,386
\$	755,724	\$	3,039,217	\$	6,858,899
\$	911,191	\$	3,664,442	\$	8,269,907
\$	93,762,542	\$	377,008,150	\$	881,150,630
	\$ \$ \$ \$ \$ \$ \$ \$ \$ \$ \$ \$ \$ \$ \$ \$ \$ \$ \$	\$ 32,600 \$ 108,746 \$ 108,488 \$ 546,646 \$ 6,680 \$ 164,466 \$ 156,466 \$ 160,736 \$ 310,816 \$ 900,187 \$ 129,312 \$ 142,902 \$ 267,412 \$ 64,570 \$ 1,873,753 \$ 2,962,972 \$ 6,090 \$ 459,425 \$ 27,967 \$ 2,684,545 \$ 177,484 \$ 810,328 \$ 801,754 \$ 58,615 \$ 997,544 \$ 56,711 \$ 136,697 \$ 417,337 \$ 417,337 \$ 477,087 \$ 27,357 \$ 95,129 \$ 755,724 \$ 911,191	\$ 24,034 \$ 32,600 \$ \$ 108,746 \$ \$ 108,488 \$ \$ 546,646 \$ \$ 6,680 \$ \$ 156,466 \$ \$ 156,466 \$ \$ 160,736 \$ \$ 160,736 \$ \$ 310,816 \$ \$ 900,187 \$ \$ 129,312 \$ \$ 142,902 \$ \$ 267,412 \$ \$ 64,570 \$ \$ 1,873,753 \$ \$ 2,962,972 \$ \$ 6,090 \$ \$ 267,412 \$ \$ 27,967 \$ \$ 2,684,545 \$ \$ 177,484 \$ \$ 810,328 \$ \$ 801,754 \$ \$ 58,615 \$ \$ 997,544 \$ \$ 56,711 \$ \$ 136,697 \$ \$ 631,671 \$ \$ 417,337 \$ \$ 417,337 \$ \$ 477,087 \$ \$ 27,357 \$ \$ 95,129 \$ \$ 755,724 \$ 911,191 \$	\$ 24,034 \$ 96,654 \$ 32,600 \$ 131,104 \$ 108,746 \$ 437,332 \$ 108,488 \$ 436,294 \$ 546,646 \$ 2,198,391 \$ 6,680 \$ 546,466 \$ 661,418 \$ 156,466 \$ 629,242 \$ 160,736 \$ 646,418 \$ 310,816 \$ 1,249,978 \$ 900,187 \$ 3,620,191 \$ 129,312 \$ 520,040 \$ 142,902 \$ 574,695 \$ 267,412 \$ 1,075,425 \$ 64,570 \$ 259,674 \$ 1,873,753 \$ 7,535,482 \$ 2,962,972 \$ 11,915,880 \$ 6,090 \$ 14,382 \$ 459,425 \$ 1,847,623 \$ 27,967 \$ 112,472 \$ 2,684,545 \$ 10,796,159 \$ 177,484 \$ 713,768 \$ 810,328 \$ 3,258,814 \$ 801,754 \$ 3,224,333 \$ 58,615 \$ 235,727 \$ 997,544 \$ 4,011,719 \$ 56,711 \$ 228,069 \$ 136,697 \$ 549,741 \$ 631,671 \$ 2,540,326 \$ 477,087 \$ 1,918,652 \$ 27,357 \$ 110,019 \$ 95,129 \$ 382,571 \$ 951,191 \$ 3,664,442	\$ 24,034 \$ 96,654 \$ \$ 32,600 \$ 131,104 \$ \$ 108,746 \$ 437,332 \$ \$ 108,488 \$ 436,294 \$ \$ 546,646 \$ 2,198,391 \$ \$ 6,680 \$ 1 \$ - \$ \$ \$ 164,466 \$ 661,418 \$ \$ 156,466 \$ 629,242 \$ \$ 160,736 \$ 646,418 \$ \$ 310,816 \$ 1,249,978 \$ \$ 900,187 \$ 3,620,191 \$ \$ 129,312 \$ 520,040 \$ \$ 142,902 \$ 574,695 \$ \$ 267,412 \$ 1,075,425 \$ \$ 646,570 \$ 259,674 \$ \$ 1,873,753 \$ 7,535,482 \$ \$ 2,962,972 \$ 11,915,880 \$ \$ 2,962,972 \$ 11,915,880 \$ \$ 2,962,972 \$ 11,915,880 \$ \$ 2,962,972 \$ 11,915,880 \$ \$ 2,962,972 \$ 11,915,880 \$ \$ 2,962,972 \$ 11,915,880 \$ \$ 2,962,972 \$ 11,915,880 \$ \$ 2,962,972 \$ 11,915,880 \$ \$ 2,962,972 \$ 11,915,880 \$ \$ 3,258,814 \$ \$ 3,24,333 \$ \$ 58,615 \$ 235,727 \$ \$ 997,544 \$ 4,011,719 \$ \$ 56,711 \$ 228,069 \$ \$ 136,697 \$ 549,741 \$ \$ 631,671 \$ 228,069 \$ \$ 136,697 \$ 549,741 \$ \$ 631,671 \$ 2,540,326 \$ \$ 417,337 \$ 1,678,362 \$ \$ 477,087 \$ 1,918,652 \$ \$ \$ 27,357 \$ 110,019 \$ \$ 95,129 \$ 382,571 \$ \$ 991,191 \$ \$ 56,711 \$ 2,540,326 \$ \$ \$ 477,087 \$ 1,918,652 \$ \$ \$ 27,357 \$ 110,019 \$ \$ 95,129 \$ 382,571 \$ \$ 991,191 \$ \$ 565,724 \$ 3,039,217 \$ \$ \$ \$ 95,129 \$ 382,571 \$ \$ \$ 95,129 \$ 382,571 \$ \$ \$ 911,191 \$ \$ 3,664,442 \$ \$ \$ \$ \$ \$ 911,191 \$ \$ 3,664,442 \$ \$ \$ \$ \$ \$ 911,191 \$ \$ 3,664,442 \$ \$ \$ \$ \$ \$ \$ 911,191 \$ \$ 3,664,442 \$ \$ \$ \$ \$ \$ \$ \$ \$ \$ \$ \$ \$ \$ \$ \$ \$ \$

^{1.} District received an allocation from PED's 9.5 percent withholding of ESSER funds.

Statewide Public School Program Cost and Cash Balance History (in millions)



	2017-	2018	2018-	2019	2019-	2020	2020	2020-2021		
DISTRICT/CHARTER	Program Cost \$4,053.55	June 2018 Cash Carry Forward	Program Cost \$4,190.85	June 2019 Cash Carry Forward	Program Cost \$4,565.41	June 2020 Cash Carry Forward	Program Cost \$4,536.75	June 2021 Cash Carry Forward	Program Cost \$4,770.70*	
ALAMOGORDO	\$40,706,533	\$3,241,515	\$44,472,240	\$4,849,688	\$46,761,926	\$ 4,493,792	\$ 45,273,989	\$ 2,067,657	\$ 47,928,098	
ALBUQUERQUE	\$626,351,237	\$44,009,697	\$642,216,260	\$48,478,832	\$716,456,854	\$ 53,838,352	\$ 711,325,734	\$ 51,998,969	\$ 708,513,083	
ALBUQUERQUE BILINGUAL ACADEMY	New FY21	New FY21	New FY21	New FY21	New FY21	\$ 395,659	\$ 4,154,651	\$ 1,223,432	\$ 3,851,353	
ALBUQUERQUE CHARTER ACADEMY	\$2,574,027	\$295,943	\$2,686,243	\$285,000	\$3,375,475	\$ 470,000	\$ 3,049,961	\$ 600,000	\$ 3,701,228	
ACADEMY OF TRADES & TECH ST. CHARTER (APS)	\$1,296,463	\$0	Closed FY18	Closed FY18	Closed FY19	Closed FY20	Closed FY20	Closed FY20	Closed FY20	
ACE (APS)	\$3,172,171	\$585,430	Local Charter	Local Charter	Local Charter	Local Charter	Local Charter	Local Charter	Local Charter	
ACE LEADERSHIP	State Charter	State Charter	\$3,017,592	\$970,700	\$3,093,315	\$ 999,288	\$ 2,668,415	\$ 1,202,295	\$ 2,404,008	
ALBUQUERQUE COLLEGIATE (APS)	New FY19	New FY19	\$411,835	\$5,433	\$744,505	\$ 22,743	\$ 1,674,982	\$ 108,936	\$ 1,820,862	
ALBUQUERQUE INSTI. MATH & SCI. (AIMS) ST. (APS)	\$3,115,886	\$1,388,999	\$3,141,717	\$1,384,336		\$ 1,435,000	\$ 3,366,681	\$ 1,793,000	\$ 3,685,151	
ALBUQUERQUE SCHOOL OF EXCELLENCE ST. CHAR (APS)	\$3,492,786	\$189,944	\$4,029,519	\$397,136		\$ 347,573	\$ 7,188,521	\$ 708,075	\$ 7,441,915	
ALBUQUERQUE SIGN LANGUAGE ST. CHARTER (APS)	\$2,152,989	\$600,000	\$2,138,725	\$967,925		\$ 1,111,167	\$ 2,538,643	\$ 1,480,817	\$ 2,612,469	
ALB TALENT DEV SECONDARY	\$1,688,613	\$194,000	\$1,770,295	\$200,885		\$ 225,000	\$ 1,686,823	\$ 285,000	\$ 1,307,864	
ALICE KING COMMUNITY SCHOOL	\$3,075,374	\$10,000	\$3,575,260	\$20,000	\$3,973,660		\$ 4,207,680	\$ 280,000	\$ 4,501,785	
ALTURA PREPARATORY SCHOOL (APS)	New FY19	New FY19	\$588,785	\$9.130		\$ 5.000	\$ 2.326.151	\$ 500,000	\$ 1,672,121	
AMY BIEHL ST. CHARTER (APS)	\$3,376,090	\$519,434	\$3,176,442	\$0	**** /** *	\$ 597,233	\$ 3,383,386	\$ 599,490	\$ 3,347,882	
CESAR CHAVEZ COMM. ST. CHARTER (APS)	\$2,079,044	\$638,136	\$2,182,121	\$684,987		\$ 726,880	\$ 2,254,066	\$ 741,883	\$ 2,205,561	
CHRISTINE DUNCAN COMMUNITY	\$2,707,464	\$403,524	\$3,291,699	\$879,547		\$ 724,793	\$ 3,688,043	\$ 1,180,953	\$ 3,758,377	
CIEN AGUAS INTERNATIONAL	\$3,061,998	\$21,204	\$3,497,629	\$31,596		\$ 200,040	\$ 3,696,984	\$ 326,633	\$ 4,150,404	
CORAL COMMUNITY (APS)	\$1,286,615	\$18,362	\$1,448,328	\$31,313		\$ 169.356	\$ 1.604.114	\$ 215.240	Local Charter	
CORAL COMMUNITY	State Charter	State Charter	State Charter	State Charter	State Charter	State Charter	State Charter	State Charter	\$ 2,011,284	
CORRALES INTERNATIONAL	\$2,505,375	\$215,211	\$2,451,186	\$377,735		\$ 627.426	\$ 2,612,077	\$ 653,436	\$ 2,644,638	
COTTONWOOD CLASSICAL ST. CHARTER	State Charter	\$51.926	\$4.826.183	\$21,868		\$ 200.000	\$ 5.656.341	\$ 750,000	\$ 6,597,468	
COTTONWOOD CLASSICAL ST. CHARTER (APS)	\$4,749,729	\$0	Local Charter	Local Charter	Local Charter	Local Charter	Local Charter	Local Charter	Local Charter	
DIGITAL ARTS & TECH ACADEMY	\$2,615,609	\$172,040	\$2,524,870	\$340,856		\$ 320,160	\$ 2,908,303	\$ 430,790	\$ 3,533,185	
EAST MOUNTAIN	\$2,989,703	\$0	\$2,975,436	\$450,000		\$ 503,144	\$ 3,392,415	\$ 426,073	\$ 3,704,716	
EL CAMINO REAL	\$2,552,895	\$2,825	\$2,828,526	\$105,177		\$ 75,652	\$ 3,215,981	\$ 75,000	\$ 3,106,403	
EXPLORE ACADEMY (APS)	\$2,326,909	\$30,000	\$3,781,505	\$50,000		\$ 280,464	\$ 5,315,052	\$ 278,778	\$ 7,860,902	
GILBERT L. SENA STATE CHARTER (APS)	\$1,887,108	\$150,000	\$2,000,628	\$150,000		\$ 150.000	\$ 1,887,701	\$ 150,000	Local Charter	
GILBERT L. SENA STATE CHARTER (APS)	State Charter	State Charter	State Charter	State Charter	State Charter	State Charter	State Charter	State Charter	\$ 1,694,076	
GORDON BERNELL	\$3,212,556	\$400,000	\$3,046,295	\$650,000		\$ 1.000.000	\$ 1.887.701	\$ 1,115,000	\$ 2.327.854	
HEALTH LEADERSHIP CHARTER (APS)	\$2,092,738	\$500,432	\$2,308,785	\$1,383,017	\$2,608,240	\$ 1,668,443	\$ 2,178,987	\$ 2,100,000	Local Charter	
HEALTH LEADERSHIP CHARTER (APS)	State Charter	State Charter	State Charter	State Charter	State Charter	State Charter	State Charter	State Charter	\$ 2,038,802	
HORIZON ACADEMY WEST ST. CHARTER (APS)	State Charter							State Charter	φ 2,030,002	
	\$2,080,040							200,000	\$ 2.772.242	
` '	\$2,989,049	\$299,999	\$3,041,958	\$400,000	\$3,572,517	\$ 400,000	\$ 3,574,732	\$ 800,000 \$ 75,146	\$ 3,272,342	
HOZHO ACADEMY (GALLUP)	New FY19	\$299,999 New FY19	\$3,041,958 \$995,373	\$400,000 \$6,913	\$3,572,517 \$2,955,458	\$ 400,000 \$ 37,614	\$ 3,574,732 \$ 3,516,394	\$ 75,146	\$ 4,644,615	
HOZHO ACADEMY (GALLUP) INT'L SCHOOL MESA DEL SOL ST. CHARTER	New FY19 \$2,637,848	\$299,999 New FY19 \$291,007	\$3,041,958 \$995,373 \$2,641,535	\$400,000 \$6,913 \$294,111	\$3,572,517 \$2,955,458 \$2,898,404	\$ 400,000 \$ 37,614 \$ 275,000	\$ 3,574,732 \$ 3,516,394 \$ 3,037,453	\$ 75,146 \$ 222,091	\$ 4,644,615 \$ 3,030,435	
HOZHO ACADEMY (GALLUP) INT'L SCHOOL MESA DEL SOL ST. CHARTER LA ACADEMIA DE ESPERANZA	New FY19 \$2,637,848 \$4,100,487	\$299,999 New FY19 \$291,007 \$0	\$3,041,958 \$995,373 \$2,641,535 \$4,062,497	\$400,000 \$6,913 \$294,111 \$658,755	\$3,572,517 \$2,955,458 \$2,898,404 \$4,102,003	\$ 400,000 \$ 37,614 \$ 275,000 \$ 1,759,388	\$ 3,574,732 \$ 3,516,394 \$ 3,037,453 \$ 2,686,810	\$ 75,146 \$ 222,091 \$ 1,669,069	\$ 4,644,615 \$ 3,030,435 \$ 3,192,271	
HOZHO ACADEMY (GALLUP) INT'L SCHOOL MESA DEL SOL ST. CHARTER LA ACADEMIA DE ESPERANZA LA PROMESA ST. CHARTER (APS)	New FY19 \$2,637,848 \$4,100,487 \$3,023,006	\$299,999 New FY19 \$291,007 \$0 \$470,785	\$3,041,958 \$995,373 \$2,641,535 \$4,062,497 \$2,695,395	\$400,000 \$6,913 \$294,111 \$658,755 \$41,859	\$3,572,517 \$2,955,458 \$2,898,404 \$4,102,003 \$3,457,787	\$ 400,000 \$ 37,614 \$ 275,000 \$ 1,759,388 \$ -	\$ 3,574,732 \$ 3,516,394 \$ 3,037,453 \$ 2,686,810 Closed FY22	\$ 75,146 \$ 222,091 \$ 1,669,069 Closed FY22	\$ 4,644,615 \$ 3,030,435 \$ 3,192,271 Closed FY22	
HOZHO ACADEMY (GALLUP) INT'L SCHOOL MESA DEL SOL ST. CHARTER LA ACADEMIA DE ESPERANZA LA PROMESA ST. CHARTER (APS) LA RESOLANA LEADERSHIP	New FY19 \$2,637,848 \$4,100,487 \$3,023,006 \$853,353	\$299,999 New FY19 \$291,007 \$0 \$470,785 \$137,104	\$3,041,958 \$995,373 \$2,641,535 \$4,062,497 \$2,695,395 \$778,622	\$400,000 \$6,913 \$294,111 \$658,755 \$41,859 \$0	\$3,572,517 \$2,955,458 \$2,898,404 \$4,102,003 \$3,457,787 Closed FY20	\$ 400,000 \$ 37,614 \$ 275,000 \$ 1,759,388 \$ - Closed FY20	\$ 3,574,732 \$ 3,516,394 \$ 3,037,453 \$ 2,686,810 Closed FY22 Closed FY20	\$ 75,146 \$ 222,091 \$ 1,669,069 Closed FY22 Closed FY20	\$ 4,644,615 \$ 3,030,435 \$ 3,192,271 Closed FY22 Closed FY20	
HOZHO ACADEMY (GALLUP) INT'L SCHOOL MESA DEL SOL ST. CHARTER LA ACADEMIA DE ESPERANZA LA PROMESA ST. CHARTER (APS) LA RESOLANA LEADERSHIP LOS PUENTES	New FY19 \$2,637,848 \$4,100,487 \$3,023,006 \$853,353 \$2,113,368	\$299,999 New FY19 \$291,007 \$0 \$470,785 \$137,104 \$419,328	\$3,041,958 \$995,373 \$2,641,535 \$4,062,497 \$2,695,395 \$778,622 \$1,981,011	\$400,000 \$6,913 \$294,111 \$658,755 \$41,859 \$0 \$339,148	\$3,572,517 \$2,955,458 \$2,898,404 \$4,102,003 \$3,457,787 Closed FY20 \$2,120,174	\$ 400,000 \$ 37,614 \$ 275,000 \$ 1,759,388 \$ - Closed FY20 \$ 414,000	\$ 3,574,732 \$ 3,516,394 \$ 3,037,453 \$ 2,686,810 Closed FY22 Closed FY20 \$ 1,924,064	\$ 75,146 \$ 222,091 \$ 1,669,069 Closed FY22 Closed FY20 \$ 410,288	\$ 4,644,615 \$ 3,030,435 \$ 3,192,271 Closed FY22 Closed FY20 \$ 1,879,494	
HOZHO ACADEMY (GALLUP) INT'L SCHOOL MESA DEL SOL ST. CHARTER LA ACADEMIA DE ESPERANZA LA PROMESA ST. CHARTER (APS) LA RESOLANA LEADERSHIP LOS PUENTES MEDIA ARTS COLLAB. ST. CHARTER (APS)	New FY19 \$2,637,848 \$4,100,487 \$3,023,006 \$853,353 \$2,113,368 \$2,267,250	\$299,999 New FY19 \$291,007 \$0 \$470,785 \$137,104 \$419,328 \$121,534	\$3,041,958 \$995,373 \$2,641,535 \$4,062,497 \$2,695,395 \$778,622 \$1,981,011 \$2,539,701	\$400,000 \$6,913 \$294,111 \$658,755 \$41,859 \$0 \$339,148 \$192,800	\$3,572,517 \$2,955,458 \$2,898,404 \$4,102,003 \$3,457,787 Closed FY20 \$2,120,174 \$2,834,428	\$ 400,000 \$ 37,614 \$ 275,000 \$ 1,759,388 \$ - Closed FY20 \$ 414,000 \$ 450,000	\$ 3,574,732 \$ 3,516,394 \$ 3,037,453 \$ 2,686,810 Closed FY22 Closed FY20 \$ 1,924,064 \$ 2,418,991	\$ 75,146 \$ 222,091 \$ 1,669,069 Closed FY22 Closed FY20 \$ 410,288 \$ 373,640	\$ 4,644,615 \$ 3,030,435 \$ 3,192,271 Closed FY22 Closed FY20 \$ 1,879,494 \$ 2,187,418	
HOZHO ACADEMY (GALLUP) INT'L SCHOOL MESA DEL SOL ST. CHARTER LA ACADEMIA DE ESPERANZA LA PROMESA ST. CHARTER (APS) LA RESOLANA LEADERSHIP LOS PUENTES MEDIA ARTS COLLAB. ST. CHARTER (APS) MISSION ACHIEVEMENT & SUCCESS-MAS (APS)	New FY19 \$2,637,848 \$4,100,487 \$3,023,006 \$853,353 \$2,113,368 \$2,267,250 \$5,693,369	\$299,999 New FY19 \$291,007 \$0 \$470,785 \$137,104 \$419,328 \$121,534 \$100,000	\$3,041,958 \$995,373 \$2,641,535 \$4,062,497 \$2,695,395 \$778,622 \$1,981,011 \$2,539,701 \$8,827,665	\$400,000 \$6,913 \$294,111 \$658,755 \$41,859 \$0 \$339,148 \$192,800 \$300,000	\$3,572,517 \$2,955,458 \$2,898,404 \$4,102,003 \$3,457,787 Closed FY20 \$2,120,174 \$2,834,428 \$10,390,973	\$ 400,000 \$ 37,614 \$ 275,000 \$ 1,759,388 \$ - Closed FY20 \$ 414,000 \$ 450,000 \$ 120,000	\$ 3,574,732 \$ 3,516,394 \$ 3,037,453 \$ 2,686,810 Closed FY22 Closed FY20 \$ 1,924,064 \$ 2,418,991 \$ 15,059,905	\$ 75,146 \$ 222,091 \$ 1,669,069 Closed FY22 Closed FY20 \$ 410,288 \$ 373,640 \$ 1,900,000	\$ 4,644,615 \$ 3,030,435 \$ 3,192,271 Closed FY22 Closed FY20 \$ 1,879,494 \$ 2,187,418 \$ 16,925,551	
HOZHO ACADEMY (GALLUP) INT'L SCHOOL MESA DEL SOL ST. CHARTER LA ACADEMIA DE ESPERANZA LA PROMESA ST. CHARTER (APS) LA RESOLANA LEADERSHIP LOS PUENTES MEDIA ARTS COLLAB. ST. CHARTER (APS) MISSION ACHIEVEMENT & SUCCESS-MAS (APS) MONTESSORI ELEMEMTARY ST. CHARTER (APS)	New FY19 \$2,637,848 \$4,100,487 \$3,023,006 \$853,353 \$2,113,368 \$2,267,250 \$5,693,369 \$2,416,518	\$299,999 New FY19 \$291,007 \$0 \$470,785 \$137,104 \$419,328 \$121,534 \$100,000 \$82,000	\$3,041,958 \$995,373 \$2,641,535 \$4,062,497 \$2,695,395 \$778,622 \$1,981,011 \$2,539,701 \$8,827,665 \$2,541,202	\$400,000 \$6,913 \$294,111 \$658,755 \$41,859 \$0 \$339,148 \$192,800 \$300,000 \$1,000	\$3,572,517 \$2,955,458 \$2,898,404 \$4,102,003 \$3,457,787 Closed FY20 \$2,120,174 \$2,834,428 \$10,390,973 \$2,946,810	\$ 400,000 \$ 37,614 \$ 275,000 \$ 1,759,388 \$ - Closed FY20 \$ 414,000 \$ 450,000 \$ 120,000 \$ 10,000	\$ 3,574,732 \$ 3,516,394 \$ 3,037,453 \$ 2,686,810 Closed FY22 Closed FY20 \$ 1,924,064 \$ 2,418,991 \$ 15,059,905 \$ 3,224,926	\$ 75,146 \$ 222,091 \$ 1,669,069 Closed FY22 Closed FY20 \$ 410,288 \$ 373,640 \$ 1,900,000 \$ 53,309	\$ 4,644,615 \$ 3,030,435 \$ 3,192,271 Closed FY22 Closed FY20 \$ 1,879,494 \$ 2,187,418 \$ 16,925,551 \$ 3,303,147	
HOZHO ACADEMY (GALLUP) INT'L SCHOOL MESA DEL SOL ST. CHARTER LA ACADEMIA DE ESPERANZA LA PROMESA ST. CHARTER (APS) LA RESOLANA LEADERSHIP LOS PUENTES MEDIA ARTS COLLAB. ST. CHARTER (APS) MISSION ACHIEVEMENT & SUCCESS-MAS (APS) MONTESSORI ELEMEMTARY ST. CHARTER (APS) MONTESSORI OF THE RIO GRANDE	New FY19 \$2,637,848 \$4,100,487 \$3,023,006 \$853,353 \$2,113,368 \$2,267,250 \$5,693,369 \$2,416,518 \$1,439,497	\$299,999 New FY19 \$291,007 \$0 \$470,785 \$137,104 \$419,328 \$121,534 \$100,000 \$82,000 \$721,193	\$3,041,958 \$995,373 \$2,641,535 \$4,062,497 \$2,695,395 \$778,622 \$1,981,011 \$2,539,701 \$8,827,665 \$2,541,202 \$1,546,780	\$400,000 \$6,913 \$294,111 \$658,755 \$41,859 \$0 \$339,148 \$192,800 \$300,000 \$1,000 \$108,637	\$3,572,517 \$2,955,458 \$2,898,404 \$4,102,003 \$3,457,787 Closed FY20 \$2,120,174 \$2,834,428 \$10,390,973 \$2,946,810 \$1,793,275	\$ 400,000 \$ 37,614 \$ 275,000 \$ 1,759,388 \$ - Closed FY20 \$ 414,000 \$ 450,000 \$ 120,000 \$ 10,000 \$ 87,000	\$ 3,574,732 \$ 3,516,394 \$ 3,037,453 \$ 2,686,810 Closed FY22 Closed FY20 \$ 1,924,064 \$ 2,418,991 \$ 15,059,905 \$ 3,224,926 \$ 1,922,450	\$ 75,146 \$ 222,091 \$ 1,669,069 Closed FY22 Closed FY20 \$ 410,288 \$ 373,640 \$ 1,900,000 \$ 53,309 \$ 141,000	\$ 4,644,615 \$ 3,030,435 \$ 3,192,271 Closed FY22 Closed FY20 \$ 1,879,494 \$ 2,187,418 \$ 16,925,551 \$ 3,303,147 \$ 2,103,831	
HOZHO ACADEMY (GALLUP) INT'L SCHOOL MESA DEL SOL ST. CHARTER LA ACADEMIA DE ESPERANZA LA PROMESA ST. CHARTER (APS) LA RESOLANA LEADERSHIP LOS PUENTES MEDIA ARTS COLLAB. ST. CHARTER (APS) MISSION ACHIEVEMENT & SUCCESS-MAS (APS) MONTESSORI ELEMENTARY ST. CHARTER (APS) MONTESSORI OF THE RIO GRANDE MOUNTAIN MAHOGANY	New FY19 \$2,637,848 \$4,100,487 \$3,023,006 \$853,353 \$2,113,368 \$2,267,250 \$5,693,369 \$2,416,518 \$1,439,497 \$1,637,490	\$299,999 New FY19 \$291,007 \$0 \$470,785 \$137,104 \$419,328 \$121,534 \$100,000 \$82,000 \$721,193 \$88,271	\$3,041,958 \$995,373 \$2,641,535 \$4,062,497 \$2,695,395 \$778,622 \$1,981,011 \$2,539,701 \$8,827,665 \$2,541,202 \$1,546,780 \$1,573,115	\$400,000 \$6,913 \$294,111 \$658,755 \$41,859 \$0 \$339,148 \$192,800 \$300,000 \$1,000 \$108,637 \$75,128	\$3,572,517 \$2,955,458 \$2,898,404 \$4,102,003 \$3,457,787 Closed FY20 \$2,120,174 \$2,834,428 \$10,390,973 \$2,946,810 \$1,793,275 \$1,771,294	\$ 400,000 \$ 37,614 \$ 275,000 \$ 1,759,388 \$ - Closed FY20 \$ 414,000 \$ 450,000 \$ 120,000 \$ 10,000 \$ 87,000 \$ 80,930	\$ 3,574,732 \$ 3,516,394 \$ 3,037,453 \$ 2,686,810 Closed FY22 Closed FY20 \$ 1,924,064 \$ 2,418,991 \$ 15,059,905 \$ 3,224,926 \$ 1,922,450 \$ 1,958,355	\$ 75,146 \$ 222,091 \$ 1,669,069 Closed FY22 Closed FY20 \$ 410,288 \$ 373,640 \$ 1,900,000 \$ 53,309 \$ 141,000 \$ 75,000	\$ 4,644,615 \$ 3,030,435 \$ 3,192,271 Closed FY22 Closed FY20 \$ 1,879,494 \$ 2,187,418 \$ 16,925,551 \$ 3,303,147 \$ 2,103,831 \$ 2,103,831	
HOZHO ACADEMY (GALLUP) INT'L SCHOOL MESA DEL SOL ST. CHARTER LA ACADEMIA DE ESPERANZA LA PROMESA ST. CHARTER (APS) LA RESOLANA LEADERSHIP LOS PUENTES MEDIA ARTS COLLAB. ST. CHARTER (APS) MISSION ACHIEVEMENT & SUCCESS-MAS (APS) MONTESSORI ELEMEMTARY ST. CHARTER (APS) MONTESSORI OF THE RIO GRANDE MOUNTAIN MAHOGANY NATIVE AMERICAN COMM ACAD.	New FY19 \$2,637,848 \$4,100,487 \$3,023,006 \$853,353 \$2,113,368 \$2,267,250 \$5,693,369 \$2,416,518 \$1,439,497 \$1,637,490 \$3,186,017	\$299,999 New FY19 \$291,007 \$0 \$470,785 \$137,104 \$419,328 \$121,534 \$100,000 \$82,000 \$721,193 \$88,271 \$486,525	\$3,041,958 \$995,373 \$2,641,535 \$4,062,497 \$2,695,395 \$778,622 \$1,981,011 \$2,539,701 \$8,827,665 \$2,541,202 \$1,573,115 \$3,439,950	\$400,000 \$6,913 \$294,111 \$658,755 \$41,859 \$0 \$339,148 \$192,800 \$1,000 \$108,637 \$75,128 \$10,000	\$3,572,517 \$2,955,458 \$2,898,404 \$4,102,003 \$3,457,787 Closed FY20 \$2,120,174 \$2,834,428 \$10,390,973 \$2,946,810 \$1,7793,275 \$1,771,294 \$4,000,196	\$ 400,000 \$ 37,614 \$ 275,000 \$ 1,759,388 \$ - Closed FY20 \$ 414,000 \$ 450,000 \$ 120,000 \$ 10,000 \$ 87,000 \$ 88,930 \$ 358,297	\$ 3,574,732 \$ 3,516,394 \$ 3,037,453 \$ 2,686,810 Closed FY22 Closed FY20 \$ 1,924,064 \$ 2,418,991 \$ 15,059,905 \$ 3,224,926 \$ 1,922,450 \$ 1,958,355 \$ 4,001,345	\$ 75,146 \$ 222,091 \$ 1,669,069 Closed FY22 Closed FY20 \$ 410,288 \$ 373,640 \$ 1,900,000 \$ 53,309 \$ 141,000 \$ 75,000 \$ 501,132	\$ 4,644,615 \$ 3,030,435 \$ 3,192,271 Closed FY22 Closed FY20 \$ 1,879,494 \$ 2,187,418 \$ 16,925,551 \$ 3,303,147 \$ 2,103,831 \$ 2,167,043 \$ 4,780,218	
HOZHO ACADEMY (GALLUP) INT'L SCHOOL MESA DEL SOL ST. CHARTER LA ACADEMIA DE ESPERANZA LA PROMESA ST. CHARTER (APS) LA RESOLANA LEADERSHIP LOS PUENTES MEDIA ARTS COLLAB. ST. CHARTER (APS) MISSION ACHIEVEMENT & SUCCESS-MAS (APS) MONTESSORI ELEMEMTARY ST. CHARTER (APS) MONTESSORI OF THE RIO GRANDE MOUNTAIN MAHOGANY NATIVE AMERICAN COMM ACAD. NEW AMERICA CHARTER SCHOOL ST. CH. (APS)	New FY19 \$2,637,848 \$4,100,487 \$3,023,006 \$853,353 \$2,113,368 \$2,267,250 \$5,693,369 \$2,416,518 \$1,439,497 \$1,637,490 \$3,186,017 \$2,454,604	\$299,999 New FY19 \$291,007 \$0 \$470,785 \$137,104 \$419,328 \$121,534 \$100,000 \$82,000 \$721,193 \$88,271 \$486,525 \$365,102	\$3,041,958 \$995,373 \$2,641,535 \$4,062,497 \$2,695,395 \$778,622 \$1,981,011 \$2,539,701 \$8,827,665 \$2,541,202 \$1,546,780 \$1,573,115 \$3,439,950 \$2,505,575	\$400,000 \$6,913 \$294,111 \$658,755 \$41,859 \$00 \$339,148 \$192,800 \$300,000 \$1,000 \$108,637 \$75,128 \$10,000	\$3,572,517 \$2,955,458 \$2,898,404 \$4,102,003 \$3,457,787 Closed FY20 \$2,120,174 \$2,834,428 \$10,390,973 \$2,946,810 \$1,773,275 \$1,771,294 \$4,000,196 \$2,597,954	\$ 400,000 \$ 37,614 \$ 275,000 \$ 1,759,388 \$ - Closed FY20 \$ 414,000 \$ 450,000 \$ 120,000 \$ 10,000 \$ 87,000 \$ 80,930 \$ 358,297 \$ 535,148	\$ 3,574,732 \$ 3,516,394 \$ 3,037,453 \$ 2,686,810 Closed FY22 Closed FY20 \$ 1,924,064 \$ 2,418,991 \$ 15,059,905 \$ 3,224,926 \$ 1,922,450 \$ 1,958,355 \$ 4,001,345 \$ 2,207,343	\$ 75,146 \$ 222,091 \$ 1,669,069 Closed FY22 Closed FY20 \$ 410,288 \$ 373,640 \$ 1,900,000 \$ 53,309 \$ 141,000 \$ 75,000 \$ 501,132 \$ 300,000	\$ 4,644,615 \$ 3,030,435 \$ 3,192,271 Closed FY22 Closed FY20 \$ 1,879,494 \$ 2,187,418 \$ 16,925,551 \$ 3,303,147 \$ 2,103,831 \$ 2,167,043 \$ 4,780,218 Local Charter	
HOZHO ACADEMY (GALLUP) INT'L SCHOOL MESA DEL SOL ST. CHARTER LA ACADEMIA DE ESPERANZA LA PROMESA ST. CHARTER (APS) LA RESOLANA LEADERSHIP LOS PUENTES MEDIA ARTS COLLAB. ST. CHARTER (APS) MISSION ACHIEVEMENT & SUCCESS-MAS (APS) MONTESSORI ELEMEMTARY ST. CHARTER (APS) MONTESSORI OF THE RIO GRANDE MOUNTAIN MAHOGANY NATIVE AMERICAN COMM ACAD. NEW AMERICA CHARTER SCHOOL ST. CH. (APS) NEW AMERICA CHARTER SCHOOL ST. CH. (APS)	New FY19 \$2,637,848 \$4,100,487 \$3,023,006 \$853,353 \$2,113,368 \$2,267,250 \$5,693,369 \$2,416,518 \$1,439,497 \$1,637,490 \$3,186,017 \$2,454,604 State Charter	\$299,999 New FY19 \$291,007 \$0 \$470,785 \$137,104 \$419,328 \$121,534 \$100,000 \$82,000 \$721,193 \$88,271 \$486,525 \$365,102 State Charter	\$3,041,958 \$995,373 \$2,641,535 \$4,062,497 \$2,695,395 \$778,622 \$1,981,011 \$2,539,701 \$8,827,665 \$2,541,202 \$1,546,780 \$1,573,115 \$3,439,950 \$2,505,575 State Charter	\$400,000 \$6,913 \$294,111 \$658,755 \$41,859 \$00 \$339,148 \$192,800 \$300,000 \$1,000 \$108,637 \$75,128 \$10,000 \$461,002 State Charter	\$3,572,517 \$2,955,458 \$2,898,404 \$4,102,003 \$3,457,787 Closed FY20 \$2,120,174 \$2,834,428 \$10,390,973 \$2,946,810 \$1,793,275 \$1,771,294 \$4,000,196 \$2,597,954 State Charter	\$ 400,000 \$ 37,614 \$ 275,000 \$ 1,759,388 \$ - Closed FY20 \$ 414,000 \$ 450,000 \$ 120,000 \$ 10,000 \$ 87,000 \$ 80,930 \$ 358,297 \$ 535,148 State Charter	\$ 3,574,732 \$ 3,516,394 \$ 3,037,453 \$ 2,686,810 Closed FY22 Closed FY20 \$ 1,924,064 \$ 2,418,991 \$ 15,059,905 \$ 3,224,926 \$ 1,922,450 \$ 1,958,355 \$ 4,001,345 \$ 2,207,343 State Charter	\$ 75,146 \$ 222,091 \$ 1,669,069 Closed FY22 Closed FY20 \$ 410,288 \$ 373,640 \$ 1,900,000 \$ 53,309 \$ 141,000 \$ 75,000 \$ 501,132 \$ 300,000 State Charter	\$ 4,644,615 \$ 3,030,435 \$ 3,192,271 Closed FY22 Closed FY20 \$ 1,879,494 \$ 2,187,418 \$ 16,925,551 \$ 3,303,147 \$ 2,103,831 \$ 2,167,043 \$ 4,780,218 Local Charter \$ 2,222,893	
HOZHO ACADEMY (GALLUP) INT'L SCHOOL MESA DEL SOL ST. CHARTER LA ACADEMIA DE ESPERANZA LA PROMESA ST. CHARTER (APS) LA RESOLANA LEADERSHIP LOS PUENTES MEDIA ARTS COLLAB. ST. CHARTER (APS) MISSION ACHIEVEMENT & SUCCESS-MAS (APS) MONTESSORI ELEMEMTARY ST. CHARTER (APS) MONTESSORI OF THE RIO GRANDE MOUNTAIN MAHOGANY NATIVE AMERICAN COMM ACAD.	New FY19 \$2,637,848 \$4,100,487 \$3,023,006 \$853,353 \$2,113,368 \$2,267,250 \$5,693,369 \$2,416,518 \$1,439,497 \$1,637,490 \$3,186,017 \$2,454,604	\$299,999 New FY19 \$291,007 \$0 \$470,785 \$137,104 \$419,328 \$121,534 \$100,000 \$82,000 \$721,193 \$88,271 \$486,525 \$365,102	\$3,041,958 \$995,373 \$2,641,535 \$4,062,497 \$2,695,395 \$778,622 \$1,981,011 \$2,539,701 \$8,827,665 \$2,541,202 \$1,546,780 \$1,573,115 \$3,439,950 \$2,505,575	\$400,000 \$6,913 \$294,111 \$658,755 \$41,859 \$00 \$339,148 \$192,800 \$300,000 \$1,000 \$108,637 \$75,128 \$10,000	\$3,572,517 \$2,955,458 \$2,898,404 \$4,102,003 \$3,457,787 Closed FY20 \$2,120,174 \$2,834,428 \$10,390,973 \$2,946,810 \$1,793,275 \$1,771,294 \$4,000,196 \$2,597,954 State Charter \$2,794,770	\$ 400,000 \$ 37,614 \$ 275,000 \$ 1,759,388 \$ - Closed FY20 \$ 414,000 \$ 450,000 \$ 120,000 \$ 10,000 \$ 87,000 \$ 80,930 \$ 358,297 \$ 535,148	\$ 3,574,732 \$ 3,516,394 \$ 3,037,453 \$ 2,686,810 Closed FY22 Closed FY20 \$ 1,924,064 \$ 2,418,991 \$ 15,059,905 \$ 3,224,926 \$ 1,922,450 \$ 1,958,355 \$ 4,001,345 \$ 2,207,343	\$ 75,146 \$ 222,091 \$ 1,669,069 Closed FY22 Closed FY20 \$ 410,288 \$ 373,640 \$ 1,900,000 \$ 53,309 \$ 141,000 \$ 75,000 \$ 501,132 \$ 300,000	\$ 4,644,615 \$ 3,030,435 \$ 3,192,271 Closed FY22 Closed FY20 \$ 1,879,494 \$ 2,187,418 \$ 16,925,551 \$ 3,303,147 \$ 2,103,831 \$ 2,167,043 \$ 4,780,218 Local Charter	

PAPA ROBERT F. KENNEDY S. 1,138,400 S. 43,700 S. 3,149,300 S. 3,469,300 S. 1,138,700 S. 1,138,70		2017-	2018	2018-	-2019	2019-	-2020	2020-2021		2021-2022
PAPA ROBERT F. KENNEDY S. 1,138,400 S. 43,700 S. 3,149,300 S. 3,469,300 S. 1,138,700 S. 1,138,70	DISTRICT/CHARTER									
ROBERT F.KENNEDY S.108.400 S.109.467 S.10	MARK ARMIJO (NUESTROS VALORES)	\$1,719,804	\$695,986	\$1,933,570	\$200,000	\$2,117,573	\$ 75,000	\$ 2,084,215	\$ 200,000	\$ 2,260,539
SEMBRA LEADERSHIP HORSE DECIDION	PAPA	\$2,760,053	\$30,000	\$2,922,590	\$10,000	\$3,519,816	\$ 150,000	\$ 3,500,212	\$ 345,000	\$ 3,638,465
SOUTH MAILET More Prop. New Prop. Sept. Se	ROBERT F. KENNEDY	\$3,128,400	\$46,760	\$3,459,387	\$113,737	\$3,572,029	\$ 57,203	\$ 3,646,224	\$ 216,095	\$ 4,220,595
SOUTH VALLEY PREPS I. CHARTER (PS) \$1.203.500 \$3.000.000 \$1.304.077 \$81.705.000 \$1.305.000 \$1.505.0	SIEMBRA LEADERSHIP HIGH SCHOOL	\$1,056,451	\$381,661	\$1,374,963	\$483,908	\$1,644,773	\$ 261,206	\$ 1,843,439	\$ 883,024	\$ 2,249,251
SOUTH VALLEY PREEP ST. CHARTER (APS)	SOLARE COLLEGIATE (APS)	New FY20	New FY20	New FY20	\$97,337	\$1,217,646	\$ -	\$ 2,100,933	\$ 218,196	\$ 3,087,068
SOUTHWEST REFEARING (APPS) S20,000 \$ 30,000 \$ 50,0078 \$ 2,00,007 \$ 1,000 \$ 1,0	SOUTH VALLEY	\$4,782,227	\$825,836	\$5,031,794	\$1,075,819	\$5,702,590	\$ 1,335,029	\$ 5,575,431	\$ 1,206,173	\$ 5,879,330
SOUTHWEST PREPATIONY LEARNING CENTER (APS)	SOUTH VALLEY PREP ST. CHARTER (APS)	\$1,203,509			\$81,734	\$1,565,798	\$ 64,341	\$ 1,645,860		\$ 1,778,698
SQLTMANEST SECONDARY LEARNING CENTER (APE) \$3.496.35 \$1.016.000 \$0.500 \$0.	SOUTHWEST AER.,MATH & SCIENCE-SAMS (APS)	\$2,206,129	\$368,938	\$2,530,976	\$196,597	\$2,638,201	\$ 500,378	\$ 2,490,617	\$ 418,228	\$ 2,158,871
STUDENT ATHEITE HEADOLUATERS (SHAD) (APE) \$888.67 \$8.000 \$9.0000 \$9.00000 \$9.000000 \$9.000000000000000000000000000000000000	SOUTHWEST PREPATORY LEARNING CENTER (APS)	\$1,580,110	\$206,981	\$1,378,823	\$151,438			\$ 1,514,399	\$ 300,000	\$ 1,746,186
	SOUTHWEST SECONDARY LEARNING CENTER (APS)	\$2,496,353	\$1,016,303	\$2,427,495	\$1,611,522	\$2,331,312	\$ 1,950,000	\$ 2,060,066	\$ 2,055,611	\$ 1,814,989
TECHNOLOGY LEADERSHIP Sale Chanter	STUDENT ATHLETE HEADQUARTERS (SHAQ) (APS)	\$888,637	\$6,000	\$0	\$0	Closed FY20	Closed FY20	Closed FY21	Closed FY21	Closed FY21
ECHNOLOGY LEADERSHIP (APS)	THE GREAT ACADEMY (APS)	\$1,622,909	\$280,667	\$1,761,079	\$288,797	\$1,871,173	\$ 342,441	\$ 1,572,955	\$ 288,983	\$ 1,897,346
IBERRA ADENTRO ST. CHARTER (APS) \$2.786.374 \$350.000 \$2.846.950 \$3.000.00 \$2.860.179 \$3.000.00 \$2.860.179 \$3.000.00 \$2.860.179 \$3.000.00 \$2.860.179 \$3.000.00 \$2.860.179 \$3.000.00 \$2.860.179 \$3.000.00 \$2.860.179 \$3.000.00	TECHNOLOGY LEADERSHIP	State Charter	State Charter	\$2,312,138	\$1,183,114	\$2,449,600	\$ 1,495,372	\$ 3,283,857	\$ 2,435,281	\$ 3,227,102
TWENTY FIRST CENT. 1746.654 \$22.876 \$24.01.095 \$99.121 \$2.789.281 \$1.52.302 \$3.09.987 \$7.0809 \$Shet Charler Local Charler	TECHNOLOGY LEADERSHIP (APS)	\$1,890,367			Local Charter					Local Charter
	, ,									\$ 2,845,737
WILLIAM V. J. JOSEPHINE DORN CHARTER									*,	
ANIMAS										
ARTESIA \$27,860,167 \$2,733,955 \$22,019,500 \$2,277,050 \$30,965,274 \$ 3,487,062 \$ 31,065,466 \$ 3,124,757 \$ \$ 31,434,757 \$ 2226,642 \$ 20,909,080 \$ 51,833,365 \$ 52,104,276 \$ 52,337,272 \$ 522,664,165 \$ 2,275,353 \$ 2,155,5161 \$ 2,225,158 \$ 2,226,462 \$ 10,805,805,805 \$ 1,134,847,275 \$ 1,536,080 \$ 1,141,751 \$ 1,536,080 \$ 1,141,751 \$ 1,536,080 \$ 1,141,751 \$ 1,536,080 \$ 1,141,751 \$ 1,536,080 \$ 1,141,751 \$ 1,154,045 \$ 1,141,751 \$ 1,154,045 \$ 1,141,751 \$ 1,154,045 \$ 1,141,751 \$ 1,154,045 \$ 1,141,751 \$ 1,1							• • •			
NCSAIC ACADEMY CHARTER		. , ,	•,		, ,	. , ,		, , , , , ,	, ,,	, , ,,,
MOSAIC ACADEMY CHARTER	-		* ,,							
BELEN \$29,522,236 \$550,533 \$30,633,771 \$661,369 \$34,208,194 \$ 820,216 \$ 34,356,613 \$ 2,274,763 \$ 3,510,348 \$EENRALILO \$23,545,399 \$3,062,210 \$23,716,330 \$2,273,214 \$27,724,272 \$ 5,06,566 \$ 23,503,667 \$ 8,392,070 \$ 28,393,610 \$10,000 \$1,000	AZTEC	. , ,				. , ,				
BERNALILO \$23,545,399 \$3,082,210 \$22,716,930 \$2,873,214 \$27,724,272 \$5,206,586 \$2,25,303,697 \$8,392,070 \$2,833,615 \$1,000MFIELD \$21,445,575 \$3,855,769 \$22,009,112 \$6,179,248 \$22,760,669 \$7,435,467 \$24,559,933 \$6,466,697 \$2,3076,472 \$24,575,693 \$2,476,590 \$3,2376,472 \$24,559,933 \$6,466,697 \$2,376,472 \$24,576,590 \$3,274,242 \$13,476,690 \$35,7435,490 \$4,276,909 \$4,										
Second S	BELEN	. , ,	. ,			. , ,				\$ 35,510,348
CAPITAN \$4,551,830 \$584,527 \$4,748,690 \$835,463 \$5,315,815 \$ 1,179,081 \$ 5,569,378 \$ 929,443 \$ 5,139,671 CARLSBAD \$52,066,667 \$4,279,096 \$55,728,490 \$4,561,331 \$61,605,326 \$ 5,320,812 \$ 59,574,242 \$11,573,661 \$ 57,034,334 CARRIZOZO \$15,193,590 \$159,629 \$2,205,263 \$457,525 \$5,227,426 \$ 376,053 \$2,179,518 \$ 401,663 \$2,2397,427 CARRIZOZO \$1,940,04,311 \$189,000 \$6,537,818 \$348,000 \$10,411,241 \$ 615,021 \$ 11,338,688 \$ 900,000 \$ 16,073,147 CARRIZOZO \$1,949,724 \$93,775 \$2,159,449 \$23,4924 \$2,397,447 \$ 231,070 \$ 2,310,688 \$ 149,243 \$2,447,665 CARRIZOZO \$1,949,724 \$10,144,592 \$444,607 \$7,324,146 \$51,804,297 \$10,628,844 \$55,038,898 \$26,240,260 \$54,392,660 CARRIZOZO \$1,949,724 \$10,144,592 \$444,607 \$7,324,146 \$51,804,297 \$10,628,844 \$55,038,898 \$26,240,260 \$54,392,660 CARRIZOZO \$1,949,745 \$10,144,592 \$444,607 \$47,324,146 \$51,804,297 \$10,628,844 \$55,038,898 \$26,240,260 \$54,392,660 CARRIZOZO \$1,949,745 \$10,144,592 \$444,607 \$47,324,146 \$51,804,297 \$10,628,844 \$55,038,898 \$26,240,260 \$54,392,660 CARRIZOZO \$1,949,746 \$13,967 \$165,491 \$247,664 \$122,12 \$202,146 \$1,926,844 \$15,503,889 \$26,240,260 \$54,392,660 CARRIZOZO \$1,949,940 \$10,949		. , ,		. , ,			+ -,,			. , ,
CARLSBAD \$52,066,567 \$4,279.096 \$55,728,490 \$4,581,331 \$61,605,328 \$5,320,812 \$59,574,242 \$11,873,651 \$7,034,329 \$159,8529 \$2,205,263 \$457,525 \$2,274,258 \$376,053 \$2,179,518 \$401,663 \$2,329,122 \$12,978,000 \$1,0411,241 \$1,041,041,041 \$1,041,041,041 \$1,041,041,041 \$1,041,041,041 \$1,041,041,041,041,041,041,041,041,041,04										
JEFFERSON MONT. ACAD. \$1,913,590 \$159,829 \$2,205,263 \$457,525 \$2,274,258 \$376,053 \$2,179,518 \$401,663 \$2,329,123 PECOS CONNECTIONS \$4,004,311 \$189,000 \$6,537,818 \$348,000 \$10,411,241 \$615,021 \$11,398,668 \$900,000 \$16,071,147 ACARRIZOZO \$1,949,724 \$33,775 \$21,594,49 \$224,924 \$2,237,447 \$231,070 \$2,219,658 \$149,242 \$2,247,665 CENTRAL CONS. \$44,982,745 \$10,164,592 \$44,544,071 \$7,324,146 \$51,804,297 \$10,626,844 \$55,036,898 \$26,240,260 \$54,392,666 CENTRAL CONS. \$310,967 \$1565,491 \$247,866 \$132,212 \$202,146 \$79,261 \$25,594 \$25,594 \$247,596 CENTRAL CONS. \$310,967 \$1585,491 \$247,866 \$132,212 \$202,146 \$79,261 \$25,264 \$215,797 \$106al Charter \$160 Char	-				, ,	. , ,		.,,-		., .,,.
PECOS CONNECTIONS										
CARRIZOZO \$1,949,724 \$93,775 \$2,159,449 \$234,924 \$2,397,447 \$231,070 \$2,310,658 \$149,243 \$2,447,665 \$10,605. ENTRAL CONS. \$44,992,745 \$10,164,992 \$44,544,071 \$7,324,146 \$51,804,297 \$10,626,844 \$55,036,898 \$26,240,260 \$54,392,666 \$18,004,297 \$185,404,091 \$24,005 \$18,004,297 \$10,626,844 \$55,036,898 \$26,240,260 \$54,392,666 \$10,626,844 \$10,626										
EENTRAL CONS. \$44,982,745 \$10,164,592 \$44,544,071 \$7,324,146 \$51,804,297 \$10,626,844 \$55,036,898 \$26,240,260 \$54,392,665 \$180,4097 \$185,499 \$247,864 \$132,212 \$202,146 \$79,261 \$225,246 \$215,797 Local Charter DREAM DINE' State Charter State C										
Same										
State Charter State Charte							,,.			. , ,
CHAMA VALLEY \$4,185,141 \$128,305 \$4,178,261 \$39,146 \$5,201,472 \$232,226 \$5,275,846 \$384,062 \$5,858,625 \$CIMARRON \$4,110,710 \$239,067 \$4,228,911 \$176,638 \$4,516,258 \$207,374 \$4,595,605 \$373,750 \$4,289,365 MORENO VALLEY HIGH \$868,311 \$493,906 \$757,002 \$37,761 \$909,017 \$43,672 \$913,700 \$543,700 \$946,607 \$1,100,804 \$5,180,005 \$1,100,804 \$5,180,005 \$1,100,804 \$5,180,005 \$1,100,804 \$5,180,005 \$1,100,804 \$1,100	` '									
CIMARRON \$4,110,710 \$239,067 \$4,228,911 \$176,638 \$4,516,258 \$207,374 \$4,595,605 \$373,750 \$4,289,365 MORENO VALLEY HIGH \$686,311 \$493,906 \$757,002 \$37,761 \$909,017 \$43,672 \$913,730 \$54,370 \$946,607 CLAYTON \$4,664,654 \$547,643 \$4,777,716 \$534,957 \$5,237,489 \$627,055 \$5,334,696 \$1,100,804 \$5,180,059 CLOUDCROFT \$3,977,934 \$573,803 \$4,073,175 \$424,030 \$4,938,530 \$676,754 \$4,886,611 764,235 \$4,965,416 CLOVIS \$58,394,961 \$9,320,797 \$59,000,337 \$10,138,394 \$66,348,273 \$10,325,831 \$66,334,530 \$15,207,349 \$66,758,962 COBRE CONS. \$11,985,408 \$349,234 \$12,282,857 \$117,267 \$13,107,997 \$27,581 \$13,538,855 \$212,643 \$1,2818,685 CORONA \$1,479,405 \$0 \$1,447,473 \$14,905 \$1,564,486 \$188,746 \$1,620,664 \$194,992 \$1,696,852										
MORENO VALLEY HIGH \$686,311 \$499,906 \$757,002 \$37,761 \$909,017 \$ 43,672 \$ 913,730 \$ 54,370 \$ 946,607 \$ 1470N \$ \$4,664,654 \$547,643 \$4,777,716 \$534,957 \$5,237,489 \$ 627,055 \$ 5,334,696 \$ 1,100,804 \$ 5,180,059 \$ 1,000 \$ 1,00										
CLAYTON \$4,664,654 \$547,643 \$4,777,716 \$534,957 \$5,237,489 \$627,055 \$5,334,696 \$1,100,804 \$5,180,059 CLOUDCROFT \$3,977,934 \$573,803 \$4,073,175 \$424,030 \$4,938,530 \$678,754 \$4,886,611 \$764,235 \$4,965,416 CLOVIS \$58,394,961 \$9,320,797 \$59,000,337 \$10,138,394 \$66,438,273 \$10,325,831 \$66,334,530 \$15,207,349 \$66,758,962 COBRE CONS. \$11,985,408 \$349,234 \$12,282,857 \$117,267 \$13,107,997 \$27,581 \$13,538,855 \$212,643 \$12,818,685 CORNA \$1,479,405 \$0 \$1,447,473 \$14,905 \$1,564,486 \$188,746 \$1,620,664 \$194,992 \$1,696,852 CUBA \$6,183,271 \$829,736 \$6,375,796 \$411,223 \$7,383,173 \$13,414 \$8,552,382 \$570,756 \$9,070,155 DEMING \$38,464,985 \$3,447,755 \$40,210,845 \$3,040,650 \$46,524,255 \$4,486,074 \$4,582,496 \$4,622,640 \$52,019,159		. , ,				. , ,				. , ,
CLOUDCROFT \$3,977,934 \$573,803 \$4,073,175 \$424,030 \$4,938,530 \$678,754 \$4,886,611 \$764,235 \$4,965,416 \$1,000 \$4,938,530 \$678,754 \$4,886,611 \$764,235 \$4,965,416 \$1,000 \$4,938,530 \$678,754 \$4,886,611 \$764,235 \$4,965,416 \$1,000 \$4,938,530 \$678,754 \$4,886,611 \$764,235 \$4,965,416 \$1,000 \$4,938,530 \$678,754 \$4,886,611 \$764,235 \$4,965,416 \$1,000 \$4,938,530 \$10,325,831 \$66,334,530 \$15,207,349 \$66,758,962 \$1,000 \$										
\$58,394,961 \$9,320,797 \$59,000,337 \$10,138,394 \$66,438,273 \$ 10,325,831 \$ 66,334,530 \$ 15,207,349 \$ 66,758,962 COBRE CONS. \$11,985,408 \$349,234 \$12,282,857 \$117,267 \$13,107,997 \$ 27,581 \$ 13,538,855 \$ 212,643 \$ 12,818,685 CORONA \$1,479,405 \$0 \$1,447,473 \$14,905 \$1,564,486 \$ 188,746 \$ 1,620,664 \$ 194,992 \$ 1,696,852 CUBA \$6,183,271 \$829,736 \$6,375,796 \$411,223 \$7,383,173 \$ 13,414 \$ 8,552,382 \$ 570,756 \$ 9,070,037 DEMING \$38,464,985 \$3,447,755 \$40,210,845 \$3,040,650 \$46,524,255 \$ 4,486,074 \$ 45,892,496 \$ 4,622,640 \$ 52,019,059 DEMING CESAR CHAVEZ \$1,727,515 \$400,924 \$1,685,514 \$333,343 \$1,750,874 \$ 567,265 \$ 1,601,943 \$ 700,385 \$ 1,660,504 DES MOINES \$1,535,437 \$88,471 \$1,561,657 \$89,910 \$1,732,138 \$ 193,933 \$ 1,703,786 \$ 160,956 \$ 1,798,649 DEXTER \$8,276,001 \$701,445 \$8,276,300 \$1,678,228 \$8,693,803 \$ 1,100,023 \$8,566,480 \$ 2,180,011 \$8,696,090 DORA \$2,606,252 \$357,957 \$2,657,724 \$491,145 \$2,937,638 \$549,209 \$ 2,918,909 \$ 586,293 \$2,885,224 DULCE \$6,246,263 \$1,652,635 \$6,842,057 \$1,625,207 \$7,055,220 \$ 1,688,653 \$ 7,121,781 \$ 1,936,940 \$ 7,561,240					, ,	. , ,	, ,	, ,,,,,,,,,,,,,,,,,,,,,,,,,,,,,,,,,,,,,		, ,
COBRE CONS. \$11,985,408 \$349,234 \$12,282,857 \$117,267 \$13,107,997 \$ 27,581 \$ 13,538,855 \$ 212,643 \$ 12,818,685 \$ CORONA \$1,479,405 \$0 \$1,447,473 \$14,905 \$1,564,486 \$ 188,746 \$ 1,620,664 \$ 194,992 \$ 1,696,852 \$ 1,600,804 \$ 1,479,405 \$ 1,479,405 \$ 1,474,473 \$14,905 \$1,564,486 \$ 188,746 \$ 1,620,664 \$ 194,992 \$ 1,696,852 \$ 1,600,804 \$ 1,479,405										. , ,
CORONA \$1,479,405 \$0 \$1,447,473 \$14,905 \$1,564,486 \$ 188,746 \$ 1,620,664 \$ 194,992 \$ 1,696,852 \$CUBA \$6,183,271 \$829,736 \$6,375,796 \$411,223 \$7,383,173 \$ 13,414 \$ 8,552,382 \$ 570,756 \$ 9,070,031 \$0EMING \$38,464,985 \$3,447,755 \$40,210,845 \$3,040,650 \$46,524,255 \$ 4,486,074 \$ 45,892,496 \$ 4,622,640 \$ 52,019,155 \$0EMING CESAR CHAVEZ \$1,727,515 \$400,924 \$1,685,514 \$333,343 \$1,750,874 \$ 567,265 \$ 1,601,943 \$ 700,385 \$ 1,690,504 \$0ES MOINES \$1,535,437 \$88,471 \$1,561,657 \$89,910 \$1,732,138 \$ 193,393 \$ 1,703,786 \$ 160,956 \$0EX TER \$8,276,001 \$701,445 \$8,276,300 \$1,678,228 \$8,693,803 \$ 1,100,023 \$ 8,566,480 \$ 2,180,011 \$ 8,660,095 \$0DRA \$2,666,252 \$357,957 \$2,657,724 \$491,145 \$2,937,638 \$549,209 \$ 2,918,909 \$ 586,293 \$ 2,885,224 \$0ULCE \$6,246,263 \$1,652,635 \$6,842,057 \$1,625,207 \$7,055,220 \$ 1,688,653 \$ 7,121,781 \$ 1,936,940 \$ 7,561,240								,,	, . ,	
CUBA \$6,183,271 \$829,736 \$6,375,796 \$411,223 \$7,383,173 \$13,414 \$8,552,382 \$570,756 \$9,070,031 DEMING \$38,464,985 \$3,447,755 \$40,210,845 \$3,040,650 \$46,524,255 \$4,486,074 \$45,892,496 \$4,622,640 \$52,019,159 DEMING CESAR CHAVEZ \$1,727,515 \$400,924 \$1,685,514 \$333,343 \$1,750,874 \$567,265 \$1,601,943 \$700,385 \$1,660,504 DES MOINES \$1,535,437 \$88,471 \$1,561,657 \$89,910 \$1,732,138 \$193,933 \$1,703,786 \$160,956 \$1,798,649 DEXTER \$8,276,001 \$701,445 \$8,276,300 \$1,678,228 \$8,693,803 \$1,100,023 \$8,566,480 \$2,180,011 \$8,696,099 DORA \$2,606,252 \$357,957 \$2,657,724 \$491,145 \$2,937,638 \$549,209 \$2,918,909 \$586,293 \$2,885,224 DUICE \$6,246,263 \$1,652,635 \$6,842,057 \$1,625,207 \$7,055,220 \$1,688,653 \$7,121,781 \$1,936,940 \$7,561,240						. , ,				·
DEMING \$38,464,985 \$3,447,755 \$40,210,845 \$3,040,650 \$46,524,255 \$4,486,074 \$45,892,496 \$4,622,640 \$52,019,159 DEMING CESAR CHAVEZ \$1,727,515 \$400,924 \$1,685,514 \$333,343 \$1,750,874 \$567,265 \$1,601,943 \$700,385 \$1,660,504 DES MOINES \$1,535,437 \$88,471 \$1,561,657 \$89,910 \$1,732,138 \$193,933 \$1,703,786 \$160,956 \$1,798,649 DEXTER \$8,276,001 \$701,445 \$8,276,300 \$1,678,228 \$8,693,803 \$1,100,023 \$8,566,480 \$2,180,011 \$8,696,099 DORA \$2,606,252 \$357,957 \$2,657,724 \$491,145 \$2,937,638 \$549,209 \$2,918,909 \$586,293 \$2,885,224 DULCE \$6,246,263 \$1,652,635 \$6,842,057 \$1,625,207 \$7,055,220 \$1,688,653 \$7,121,781 \$1,936,940 \$7,561,240			**	. , ,						. , ,
DEMING CESAR CHAVEZ \$1,727,515 \$400,924 \$1,685,514 \$333,343 \$1,750,874 \$567,265 \$1,601,943 \$700,385 \$1,660,504 DES MOINES \$1,535,437 \$88,471 \$1,561,657 \$89,910 \$1,732,138 \$193,933 \$1,703,786 \$160,956 \$1,798,649 DEXTER \$8,276,001 \$701,445 \$8,276,300 \$1,678,228 \$8,693,803 \$1,100,023 \$8,566,480 \$2,180,011 \$8,696,099 DORA \$2,606,252 \$357,957 \$2,657,724 \$491,145 \$2,937,638 \$549,209 \$2,918,909 \$586,293 \$2,885,224 DULCE \$6,246,263 \$1,652,635 \$6,842,057 \$1,625,207 \$7,055,220 \$1,688,653 \$7,121,781 \$1,936,940 \$7,561,240		. , ,								
DES MOINES \$1,535,437 \$88,471 \$1,561,657 \$89,910 \$1,732,138 \$ 193,933 \$ 1,703,786 \$ 160,956 \$ 1,798,649 \$ 1,798,64	-	. , ,				. , ,				
DEXTER \$8,276,001 \$701,445 \$8,276,300 \$1,678,228 \$8,693,803 \$ 1,100,023 \$ 8,566,480 \$ 2,180,011 \$ 8,696,099 DORA \$2,606,252 \$357,957 \$2,657,724 \$491,145 \$2,937,638 \$ 549,209 \$ 2,918,909 \$ 586,293 \$ 2,885,224 DULCE \$6,246,263 \$1,652,635 \$6,842,057 \$1,625,207 \$7,055,220 \$ 1,688,653 \$ 7,121,781 \$ 1,936,940 \$ 7,561,240										
DORA \$2,606,252 \$357,957 \$2,657,724 \$491,145 \$2,937,638 \$549,209 \$2,918,909 \$586,293 \$2,885,224 DULCE \$6,246,263 \$1,652,635 \$6,842,057 \$1,625,207 \$7,055,220 \$1,688,653 \$7,121,781 \$1,936,940 \$7,561,240				. , ,		. , ,		* 1,100,100		
DULCE \$6,246,263 \$1,652,635 \$6,842,057 \$1,625,207 \$7,055,220 \$ 1,688,653 \$ 7,121,781 \$ 1,936,940 \$ 7,561,240		1-, -,	, , ,		,,,,,,	, , , , , , , , , , , , , , , , , , , ,	, ,	,,	, , , , , ,	,,
									,	
	ELIDA	\$1,828,037	\$1,032,033 \$117,204	\$1,982,876	\$1,023,207	\$2,371,062		\$ 2,324,271	\$ 218,730	\$ 2,482,534

	2017-	2018	2018	-2019	2019	-2020	2020)-2021	2021-2022
DISTRICT/CHARTER	Program Cost \$4,053.55	June 2018 Cash Carry Forward	Program Cost \$4,190.85	June 2019 Cash Carry Forward	Program Cost \$4,565.41	June 2020 Cash Carry Forward	Program Cost \$4,536.75	June 2021 Cash Carry Forward	Program Cost \$4,770.70*
ESPAÑOLA	\$29,236,158	\$2,608,233	\$30,419,930	\$1,783,290	\$32,025,209	\$ 1,185,980	\$ 31,232,026	\$ 1,692,063	\$ 32,427,564
CARINOS DE LOS NINOS (ESPANOLA)	\$1,181,964	\$0	Closed FY19	Closed FY19	Closed FY19	Closed FY19	Closed FY19	Closed FY19	Closed FY19
LA TIERRA MONTESSORI (ESPANOLA)	\$1,095,202	\$138,866	\$1,048,764	\$256,004	\$834,387	\$ 189,953	\$ 677,173	\$ 183,290	\$ 590,417
MCCURDY CHARTER SCHOOL (ESPANOLA)	\$3,452,429	\$175,000	\$3,702,172	\$529,413	\$4,235,764	\$ 250,480	\$ 4,530,462	\$ 568,720	\$ 4,367,600
ESTANCIA	\$6,345,184	\$1,392,853	\$6,676,217	\$1,410,088	\$7,362,095	\$ 1,104,723	\$ 7,712,747	\$ 1,651,657	\$ 7,517,273
EUNICE	\$6,323,852	\$1,260,143	\$7,315,598	\$2,030,348	\$8,001,732	\$ 2,742,301	\$ 7,788,892	\$ 2,327,522	\$ 7,543,784
FARMINGTON	\$75,364,902	\$6,554,429	\$79,437,268	\$3,847,514	\$90,020,236	\$ 300,346	\$ 89,930,026	\$ 7,579,238	\$ 90,451,699
NEW MEXICO VIRTUAL ACADEMY	\$3,119,223	\$344,562	\$3,322,837	\$0	Closed FY20	Closed FY20	Closed FY20	Closed FY20	Closed FY20
FLOYD	\$2,412,393	\$123,947	\$2,516,228	\$202,844	\$2,907,917	\$ 298,855	\$ 2,645,197	\$ 369,776	\$ 2,818,849
FT. SUMNER	\$3,109,739	\$203,154	\$3,165,818	\$274,073	\$3,385,752	\$ 268,257	\$ 3,170,287	\$ 178,321	\$ 3,443,005
GADSDEN	\$101,232,579	\$16,691,675	\$104,676,046	\$20,592,458	\$120,270,579	\$ 27,196,574	\$ 126,668,864	\$ 47,740,887	\$ 127,684,565
ANTHONY CHARTER (GADSDEN)	\$1,234,333	\$0	Closed FY19	Closed FY19	Closed FY19	Closed FY19	Closed FY19	Closed FY19	Closed FY19
GALLUP	\$84,795,842	\$19,776,805	\$88,371,339	\$11,093,121	\$101,273,982	\$ 13,339,603	\$ 117,203,878	\$ 31,157,879	\$ 116,450,239
DZIT DIT LOOL DEAP (GALLUP)	\$275,659	\$16,923	\$375,207	\$1,042	\$529,924	\$ 15,433	\$ 607,807	\$ 128,070	\$ 510,909
MIDDLE COLLEGE HIGH	\$1,310,353	\$400,000	\$1,339,132	\$711,667	\$1,574,197	\$ 744,000	\$ 1,608,401	\$ 1,204,000	State Charter
MIDDLE COLLEGE HIGH (GALLUP)	Local Charter	Local Charter	Local Charter	Local Charter	Local Charter	Local Charter	Local Charter	Local Charter	\$ 1,593,557
SIX DIRECTIONS (GALLUP)	\$831,886	\$200,000	\$671,651	\$140,000	\$825,141	\$ 140,000	\$ 1,101,627	\$ 260,000	\$ 976,839
GRADY	\$1,779,247	\$107,342	\$1,965,416	\$76,590	\$2,268,997	\$ 131,209	\$ 2,305,024	\$ 128,614	\$ 2,504,408
GRANTS	\$28,600,598	\$6,180,557	\$28,579,636	\$8,000,000	\$31,468,914	\$ 5,222,764	\$ 31,494,474	\$ 4,242,848	\$ 34,145,183
HAGERMAN	\$4,293,844	\$271,442	\$4,565,893	\$312,216	\$5,182,787	\$ 718,278	\$ 4,835,004	\$ 1,084,217	\$ 5,237,933
HATCH	\$9,568,539	\$539,518	\$9,820,457	\$515,027	\$11,102,489	\$ 747,529	\$ 11,677,863	\$ 3,050,629	\$ 13,280,751
HOBBS	\$67,831,570	\$4,945,028	\$72,409,611	\$9,234,962	\$86,666,548	\$ 12,179,081	\$ 92,311,162	\$ 18,741,311	\$ 92,733,816
HONDO	\$1,994,365	\$98,928	\$2,145,187	\$104,891	\$2,473,913	\$ 19,889	\$ 2,370,842	\$ 17,896	\$ 2,522,159
HOUSE	\$1,546,803	\$116,700	\$1,538,490	\$144,546	\$1,575,035	\$ 206,330	\$ 1,532,886	\$ 155,711	\$ 1,603,303
JAL	\$4,016,045	\$386,853	\$4,550,559	\$748,562	\$5,040,811	\$ 1,069,147	\$ 5,452,706	\$ 1,712,018	\$ 5,417,950
JEMEZ MOUNTAIN	\$2,714,068	\$701,333	\$2,470,263	\$656,406	\$2,986,082	\$ 236,231	\$ 3,301,720	\$ 869,189	\$ 3,423,516
LINDRITH AREA HERITAGE	\$264,501	\$48,889	\$251,317	\$52,035	\$223,380	\$ -	Closed FY22	Closed FY22	Closed FY22
JEMEZ VALLEY	\$3,218,238	\$563,568	\$3,232,109	\$866,862	\$3,376,027	\$ 689,845	\$ 3,743,953	\$ 1,412,722	\$ 3,967,758
SAN DIEGO RIVERSIDE CHARTER	\$913,085	\$101,854	\$928,562	\$7,000	\$1,008,864	\$ 10,787	\$ 1,000,341	\$ 40,000	\$ 1,134,420
WALATOWA CHARTER HIGH (JEMEZ VALLEY)	\$724,691	\$1,836,523	\$597,506	\$1,677,800	\$756,355	\$ 1,732,192	\$ 791,835	\$ 1,845,108	\$ 803,052
LAKE ARTHUR	\$1,696,340	\$143,785	\$1,786,890	\$182,637	\$1,916,938	\$ 227,024	\$ 1,958,509	\$ 408,334	\$ 2,294,816
LAS CRUCES	\$180,196,232	\$10,519,630	\$185,967,087	\$17,276,840	\$206,617,554	\$ 25,488,246	\$ 206,449,769	\$ 32,404,252	\$ 210,066,997
ALMA D' ARTE STATE CHARTER (LAS CRUCES)	\$1,983,190	\$95,000	\$1,943,423	\$274,391	\$1,753,552	\$ 150,168	\$ 1,702,964	\$ 210,558	\$ 1,566,321
EXPLORE ACADEMY (LAS CRUCES)	New FY21	New FY21	New FY21	New FY21	New FY21	New FY21	New FY21	New FY21	\$ 2,038,883
J. PAUL TAYLOR ACADEMY (LAS CRUCES)	\$1,348,512	\$122,885	\$1,486,838	\$117,471	\$1,647,852	\$ 191,359	\$ 1,671,194		\$ 1,696,032
LA ACADEMIA DOLORES HUERTA (LAS CRUCES)	\$1,377,176	\$180,000	\$1,342,141	\$235,192	\$1,243,750	\$ 189,210	\$ 928,033	\$ 214,633	\$ 883,414
LAS MONTANAS (LAS CRUCES)	\$1,770,233	\$91,986	\$1,975,705	\$18,666	\$2,357,241	\$ 235,355	\$ 1,979,956	\$ 62,887	\$ 2,078,026
NEW AMERICA SCHOOL (LAS CRUCES)	\$2,176,184	\$492,260	\$2,271,256	\$485,262	\$2,130,672	\$ 459,859	\$ 2,017,996	\$ 672,801	\$ 1,921,986
RAICES DEL SABER XINACHTLI (LAS CRUCES)	New FY20	New FY20	New FY20	New FY20	\$326,954	\$ 3,055	\$ 932,475	\$ 255,390	\$ 771,775
LAS VEGAS CITY	\$13,822,214	\$1,014,711	\$13,529,966	\$1,450,803	\$14,463,218	, , , , , , ,	\$ 14,995,256	\$ 1,409,558	\$ 15,251,136
LOGAN	\$3,323,007	\$495,224	\$3,718,902	\$761,792	\$3,673,449	\$ 875,331	\$ 3,828,931	\$ 872,525	\$ 3,636,843
LORDSBURG	\$4,683,098	\$291,857	\$4,622,386	\$447,378	\$5,335,596		\$ 5,418,644	\$ 898	\$ 5,343,766
LOS ALAMOS	\$27,973,215	\$1,916,926	\$29,236,392	\$1,776,431	\$31,415,509		\$ 31,093,687	\$ 2,540,915	\$ 31,757,019
LOS LUNAS	\$56,278,767	\$4,844,611	\$61,025,196	\$5,325,693	, , , .	\$ 5,505,600	\$ 71,502,864	\$ 11,678,209	\$ 71,608,317
SCHOOL OF DREAMS ST. CHARTER (LOS LUNAS)	\$3,737,903	\$36,000	\$3,688,216	\$72,000	\$4,651,887	\$ -	\$ 4,680,960	\$ -	\$ 4,974,395
LOVING	\$5,245,072	\$492,214	\$5,532,169	\$976,023	\$6,393,777		\$ 6,741,860	\$ 1,324,819	\$ 6,592,740
LOVINGTON	\$28,976,505	\$2,181,142	\$32,192,945	\$3,726,093	\$35,423,341	\$ 4,949,350	\$ 34,747,366	\$ 9,908,643	\$ 36,527,370
MAGDALENA	\$3,762,776	\$606,971	\$3,687,529	\$626,000	\$4,285,712	· · · · · · · · · · · · · · · · · · ·	\$ 4,107,569	\$ 715,565	\$ 4,287,333
MAXWELL	\$1,668,649	\$81,402	\$1,829,071	\$117,782	\$2,138,399	\$ 119,370	\$ 2,107,207	\$ 247,015	\$ 2,115,180

MERA META 12.02.177 13.00000 13.000000 13.000000 13.000000 13.0000000 13.000000 13.000000 13.000000 13.0000000000		2017-	2018	2018	-2019	2019	-2020	2020	-2021	202	21-2022
MERA WISTA \$2,822,175 \$4,444,316 \$62,001 \$4,442,350 \$85,550 \$4,442,350 \$85,55	DISTRICT/CHARTER										
MORAN	MELROSE	\$2,251,199	\$10,000	\$2,577,444	\$197,264	\$2,997,560	\$ 373,133	\$ 3,077,994	\$ 369,520	\$	3,187,968
MORIARTY	MESA VISTA	\$2,822,175	\$646,550	\$2,867,681	\$43,632	\$3,582,936	\$ 209,977	\$ 3,322,336	\$ 167,395	\$	3,524,545
SERMAND ALLEY MOMENTY) 12,777,003 50,022 33,105,005 31,104,000 13,104,000	MORA	\$4,414,411	\$82,261	\$4,423,350	\$585,964	\$4,853,264	\$ 469,220	\$ 4,750,104	\$ 745,504	\$	5,627,365
MOSQUERO	MORIARTY	\$18,056,799	\$243,745	\$18,084,943	\$1,086,865	\$20,188,750	\$ 1,569,846	\$ 20,981,983	\$ 2,485,077	\$	20,475,887
MOUNTAMAIR \$2,810.972	ESTANCIA VALLEY (MORIARTY)	\$2,767,503	\$50,622	\$3,519,555	\$51,545	\$4,099,191	\$ 103,152	\$ 4,417,688	\$ 54,117	\$	4,652,692
RECOS	MOSQUERO	\$1,216,693	\$74,021	\$1,183,324	\$98,675	\$1,623,326	\$ 91,509	\$ 1,808,649	\$ 249,876	\$	1,915,040
PERASCO \$33,58,300 \$32,58,300 \$33,59,300 \$33	MOUNTAINAIR	\$2,810,972	\$9,133	\$2,905,013	\$101,861	\$3,209,052	\$ 10,132	\$ 3,085,684	\$ 71,239	\$	3,345,849
POLOAILE	PECOS	\$5,635,033	\$630,609	\$5,726,847	\$638,333	\$6,132,497	\$ 1,005,780	\$ 5,806,713	\$ 1,165,819	\$	5,816,208
NOME	PEÑASCO	\$3,536,303	\$226,810	\$3,758,736	\$306,709	\$4,194,780	\$ 355,285	\$ 4,291,879	\$ 478,718	\$	4,360,210
S2.085.732 \$2.28.647 \$2.28.7393 \$2.28.779 \$2.590.200 \$9.7713 \$2.486.935 \$9.80.022 \$2.27.739 \$2.28.7393 \$2.28.7393 \$9.08.731 \$3.28.69.022 \$3.78.735 \$3.78.752	POJOAQUE	\$13,923,034	Not Reported		\$345			\$ 15,686,373	\$ 3,455,948	\$	15,810,801
DUESTA	PORTALES	\$21,062,913	\$1,393,126	\$21,764,312	\$1,972,426	\$24,779,584	\$ 2,334,892	\$ 24,309,142	\$ 2,283,531	\$	24,536,578
***SEPRIVEY NULLEY (OUESTA)	QUEMADO	\$2,095,752	\$223,847	\$2,187,393	\$257,779	\$2,503,230	\$ 307,813	\$ 2,466,935	\$ 386,052	\$	2,572,319
***SEPRIVEY NULLEY (OUESTA)	QUESTA					, ,,				\$	3,890,539
***SCOTS & WINDS (QUESTA**)	RED RIVER VALLEY (QUESTA)	. , ,		. , ,		. , ,	· · · · · · · · · · · · · · · · · · ·		\$ 246,485	\$	996.074
ARTON 57.339.914 \$891,142 \$7.521.42 \$993,159 \$8.353.347 \$ 1.866,089 \$ 8.655,151 \$ 1.986,002 \$ 8.994,607 \$8581,145 \$ 1.200,502 \$ 8.094,607 \$ 220.440 \$ 1.900,000 \$ 1.000,000 \$										\$	762,444
RESERVE \$2.003.620 \$83.961 \$2.094.77 \$2.214.40 \$2.344.019 \$39.077 \$2.096.81 \$2.084.77 \$1.000.000 \$1.0000.000 \$1.0000.0000	RATON									\$	
SION RANCHO \$126,861,644 \$8,972745 \$131,073,933 \$14,000,000 \$144,905,809 \$14,819,189 \$14,835,877 \$180,978,873 \$14,835,877 \$180,978,873 \$156,399 \$14,835,877 \$180,978,873 \$156,399 \$14,835,877 \$180,978,873 \$160,0000 \$14,978,977 \$16,0000 \$14,978,977 \$16,0000 \$14,978,977 \$16,0000 \$14,978,977 \$170,0000 \$14,978,977 \$170,0000 \$14,978,977 \$170,0000 \$14,978,977 \$170,0000 \$14,978,977 \$170,0000 \$14,978,977 \$170,0000 \$14,978,977 \$170,0000 \$14,978,977 \$170,0000 \$14,978,977 \$170,0000 \$14,978,977 \$170,0000 \$14,978,977 \$170,0000 \$14,978,978 \$170,						. , ,				\$	
SSK ACADEMY ST. CHARTER (RIO RANCHO) \$3.441.446 \$97.869 \$3.72.681 \$193.905 \$4.468.629 \$300.000 \$4.272.101 \$300.000 \$4.483.676 \$300.000 \$7.66.756 \$7.66.756 \$102.666 \$12.288 \$50.000 \$1.628.981 \$2.200.000 \$2.269.377 \$300.0000 \$2.269.377 \$300.0000 \$2.269.377 \$300.0000 \$	RIO RANCHO	\$126,561,644	\$8,572,745	\$131.075.933	\$14,000,000	\$144,905,490	\$ 16.819.158	\$ 145.689.808	\$ 14.835.587	\$ 1	
SANDOVAL ACADEMY OF BILE D SABE (RIO RANCHO) \$70,077 \$112,065 \$12,0815 \$313,080 \$72,291,106 \$324,2780 \$734,900 \$2,081,175 \$11,754,560 \$11				. , ,		. , ,				\$	<u> </u>
SOSWELL \$70,003.161 \$313,806 \$72,971,126 \$974,005 \$86,092,805 \$2,684,117 \$9,555,408 \$2,731,00 \$8,4693,305 \$10,007 \$12,007 \$1212,440 \$45,610 \$12,13,657 \$68,086 \$1,495,510 \$9,6,540 \$1,754,640 \$700,006 \$1,773,517 \$121,440 \$45,610 \$12,13,657 \$86,086 \$1,495,510 \$9,6,540 \$1,445,320 \$5,566,005 \$1,773,517 \$10,000 \$14,452,140 \$44,4932 \$15,285,532 \$4,493,630 \$16,709,707 \$16,842,240 \$6,255,677 \$10,807,754,140 \$1,4932 \$15,285,532 \$4,493,630 \$16,709,707 \$10,407,707 \$16,842,240 \$6,255,677 \$10,807,754,140 \$1,4932 \$15,285,532 \$4,493,630 \$16,709,707 \$10,407,707 \$10,407,407 \$10,407										\$	
SIDNEY GUTIERREZ \$894.975 \$220.224 \$709.406 \$242.789 \$724.090 \$ 61.405 \$ 1,754.640 \$ 790.066 \$ 1,773.517 \$00.005 \$1,212,449 \$49,610 \$1,212,449 \$49,610 \$1,212,449 \$49,610 \$1,212,449 \$49,610 \$1,212,449 \$49,610 \$1,212,449 \$49,610 \$1,449,322 \$1,224,523 \$1,244,932 \$1,244,934 \$1,244,9	,	* * * * * * * * * * * * * * * * * * * *	* - ,	* ,,-	*****	* //		, , , , , ,		\$, ,
SOLV \$1,212,449 \$40,610 \$1,213,637 \$88,806 \$1,405,540 \$ 98,540 \$ 1,443,349 \$ 9.680 \$ 1,481,321 \$1,443,349 \$ 1,444,932 \$15,285,832 \$4,93,638 \$16,780,972 \$ 4,221,997 \$ 16,642,248 \$ 6,255,637 \$ 15,880,709 \$1,880,907 \$0 \$1,880,907 \$2,136,707 \$ 3131,311 \$2,055,757 \$300,102 \$2,021,757 \$3ANTA FE \$88,151,090 \$5,569,537 \$100,372,802 \$6,619,911 \$100,260,578 \$4,316,825 \$107,593,096 \$6,073,413 \$113,288,446 \$4,624 \$1,907,848 \$1,909,448 \$1,909,449 \$88,998 \$2,876,788 \$40,749 \$1,241,08 \$6,225,749 \$1,441,419 \$1,241,041 \$1,441,041,041 \$1,441,041 \$1,441,041 \$1,441,041 \$1,441,041 \$1,441,041 \$1,441,041 \$1,441,041 \$1,441,041 \$1,441,041 \$1,441,041 \$1,441,041 \$1,441,041,041 \$1,441,041 \$1,441,041 \$1,441,041 \$1,441,041 \$1,441,041 \$1,441,041 \$1,441,041 \$1,441,041 \$1,441,041 \$1,441,041 \$1,441,041 \$1,441,041 \$1,441,041 \$1,441,041 \$1,441,041 \$1,441,041 \$. , ,				\$	
RUDOSO \$14,545,214 \$4,144,332 \$15,285,332 \$4,493,338 \$16,789,972 \$ 4,221,997 \$16,842,248 \$ 6,255,637 \$15,830,795 \$3AN JON \$1,962,227 \$233,337 \$2,136,070 \$313,131 \$2,055,755 \$ 308,102 \$2,021,751 \$3ANTA FE \$98,151,090 \$5,569,537 \$100,372,902 \$6,618,911 \$108,260,758 \$4,168,25 \$107,530,96 \$6,675,413 \$113,286,445 \$4,000,372,902 \$4,000,372,902 \$6,618,911 \$108,260,758 \$4,168,25 \$107,530,96 \$6,675,413 \$13,286,445 \$4,000,372,902 \$4										\$	
SAN JON	-					. , ,				\$	
SANTA FE \$98,151,090 \$5,569,537 \$100,372,802 \$6,618,911 \$108,260,578 \$4,316,825 \$107,593,096 \$6,075,413 \$113,268,440 \$ACAD FOR TECH & CLASICS \$2,890,394 \$808,998 \$2,876,788 \$340,749 \$3,124,108 \$6,22,399 \$3,103,862 \$5,77,873 \$3,421,708 \$1,966,138 \$59,327 \$2,445,254 \$347,045 \$2,699,461 \$1,404,351 \$2,592,664 \$1,282,750 \$2,298,827 \$4,070 \$3,418,003 \$686,022 \$3,467,990 \$4,217,000 \$3,288,032 \$4,17,000 \$3,288,032 \$4,17,000 \$3,418,003 \$686,022 \$3,467,990 \$4,217,000 \$3,288,032 \$4,17,000 \$3,288,032 \$4,17,000 \$3,288,032 \$4,17,000 \$4,182,000 \$4	SAN JON					. , ,				\$	2,021,751
ACAD FOR TECH & CLASSICS \$2.890.304 \$69.98 \$2.876,788 \$\$40,749 \$3.124,108 \$22.399 \$3.103,852 \$577.872 \$3.421,708 \$3.286,789 \$3.086,7	SANTA FE	\$98,151,090	\$5,569,537	\$100,372,802	\$6,618,911	\$108,260,578	\$ 4,316,825	\$ 107,593,096	\$ 6,075,413	\$ 1	113,268,440
MONTE DEL SOL (SANTA FE) \$2,948,427 \$40,700 \$3,418,003 \$686,022 \$3,467,990 \$421,780 \$3,280,032 \$118,824 \$3,379,073 \$2,775,184 \$10,492,660 \$12,300,429 \$1,959,666 \$8,941,842 \$2,330,000 \$9,827,027 \$2,775,184 \$10,492,660 \$1,280,429 \$1,190,000 \$3,127,813 \$2,622,009 \$110,000 \$3,127,813 \$2,625,009 \$110,000 \$3,127,813 \$2,665,133 \$3,172,468 \$654,963 \$3,104,495 \$1,910,000 \$1,389,710 \$1,910,000 \$1,910,0	ACAD FOR TECH & CLASSICS	\$2,890,394	\$68,998	\$2,876,788	\$640,749	\$3,124,108	\$ 622,399	\$ 3,103,852	\$ 577,873	\$	3,421,780
MONTE DEL SOL (SANTA FE) \$2,948,427 \$40,700 \$3,418,003 \$686,022 \$3,467,990 \$421,780 \$3,280,032 \$118,824 \$3,379,073 \$2,775,184 \$10,492,660 \$12,300,429 \$1,959,666 \$8,941,842 \$2,330,000 \$9,827,027 \$2,775,184 \$10,492,660 \$1,280,429 \$1,190,000 \$3,127,813 \$2,622,009 \$110,000 \$3,127,813 \$2,625,009 \$110,000 \$3,127,813 \$2,665,133 \$3,172,468 \$654,963 \$3,104,495 \$1,910,000 \$1,389,710 \$1,910,000 \$1,910,0	MASTERS PROGRAM ST. CHARTER (SANTA FE)						\$ 1,404,351			\$	2,506,192
NEW MEXICO SCHOOL FOR THE ARTS ST. CH (SANTA FE) \$2,178,185 \$15,000 \$2,262,401 \$279,226 \$2,618,291 \$ 292,803 \$ 2,728,991 \$ 345,870 \$ 2,735,023 \$ 116,762 \$16,034 \$3,802,662 \$371,716 \$10,000 \$3,127,813 \$ 265,513 \$ 3,172,466 \$ 654,963 \$ 3,104,495 \$ 33,027,602 \$164,034 \$3,802,662 \$371,716 \$51,19,123 \$ 703,879 \$ 5,582,571 \$ 999,388 \$ 6,753,377 \$ 6,097,401 \$587,373 \$6,094,070 \$535,406 \$6,001,440 \$ 869,340 \$ 6,734,093 \$ 742,100 \$ 7,7315,543 \$ 10,000 \$ 11,995,000 \$ 11,995,000 \$ 11,995,000 \$ 11,995,000 \$ 11,995,000 \$ 11,995,000 \$ 11,995,000 \$ 11,995,000 \$ 11,995,000 \$ 11,995,000 \$ 11,995,000 \$ 11,995,000 \$ 11,300,47 \$ 110,000 \$ 11,389,711 \$ 160,000 \$ 15,339,726 \$ 215,000 \$ 1,615,931 \$ 22,253,149 \$ 338,648 \$ 22,000,489 \$ 14,000,480 \$ 11,995,000 \$		\$2,948,427	\$40,700	\$3,418,003	\$686,022	\$3,467,990	\$ 421,780	\$ 3,288,032	\$ 118,824	\$	3,379,073
NEW MEXICO SCHOOL FOR THE ARTS ST. CH (SANTA FE) \$2,178,185 \$15,000 \$2,262,401 \$279,226 \$2,618,291 \$ 292,803 \$ 2,728,991 \$ 345,870 \$ 2,735,023 \$ 116,762 \$16,034 \$3,802,662 \$371,716 \$10,000 \$3,127,813 \$ 265,513 \$ 3,172,466 \$ 654,963 \$ 3,104,495 \$ 33,027,602 \$164,034 \$3,802,662 \$371,716 \$51,19,123 \$ 703,879 \$ 5,582,571 \$ 999,388 \$ 6,753,377 \$ 6,097,401 \$587,373 \$6,094,070 \$535,406 \$6,001,440 \$ 869,340 \$ 6,734,093 \$ 742,100 \$ 7,7315,543 \$ 10,000 \$ 11,995,000 \$ 11,995,000 \$ 11,995,000 \$ 11,995,000 \$ 11,995,000 \$ 11,995,000 \$ 11,995,000 \$ 11,995,000 \$ 11,995,000 \$ 11,995,000 \$ 11,995,000 \$ 11,995,000 \$ 11,300,47 \$ 110,000 \$ 11,389,711 \$ 160,000 \$ 15,339,726 \$ 215,000 \$ 1,615,931 \$ 22,253,149 \$ 338,648 \$ 22,000,489 \$ 14,000,480 \$ 11,995,000 \$	NEW MEXICO CONNECTIONS VIRTUAL (SANTA FE)	\$12,370,088	\$391,690	\$12,380,429	\$1,959,656	\$8,941,842	\$ 2,330,000	\$ 9,827,027	\$ 2,751,184	\$	10,492,864
TURQUOISE TRAIL (SANTA FE) \$3,327,602 \$164,034 \$3,880,262 \$371,716 \$5,119,123 \$703,879 \$5,582,571 \$99,388 \$6,773,775 \$ANTA ROSA \$6,067,401 \$587,373 \$6,094,070 \$535,408 \$6,901,440 \$869,340 \$6,340,93 \$742,100 \$7,318,554 \$10,000 \$1,877,346 \$190,395 \$2,176,674 \$11,975,080 \$1,370,764 \$11,975,080 \$1,370,764 \$11,976,372 \$1,576,682 \$13,327,953 \$1,368,927 \$14,076,297 \$726,629 \$14,076,297 \$726,629 \$15,085,216 \$COTTONWOOD VALLEY CHARTER \$1,310,047 \$110,000 \$1,389,711 \$160,000 \$1,389,711 \$160,000 \$1,539,726 \$2,133,273 \$270,874 \$2,231,499 \$1,995,080 \$17,791,344 \$2,189,979 \$17,994,533 \$2,734,021 \$19,95,080 \$14,99,728 \$14,99,728 \$74,060 \$14,19,470 \$6,262 \$11,795,925 \$111,622 \$1,861,596 \$1,861,596 \$1,861,596 \$1,964,834 \$1,000,000 \$1,861,596 \$1,765,885 \$1,861,596 \$			\$15,000		\$279,226	\$2,618,291	\$ 292,803	\$ 2,728,991	\$ 345,870	\$	2,735,023
SANTA ROSA \$6,067,401 \$587,373 \$6,094,070 \$535,408 \$6,901,400 \$869,340 \$6,734,093 \$742,100 \$7,318,554 \$10,000 \$1,0	TIERRA ENCANTADA CHARTER (SANTA FE)	\$2,542,681	\$184,273	\$2,622,009	\$110,000	\$3,127,813	\$ 265,513	\$ 3,172,468	\$ 654,963	\$	3,104,495
SILVER CITY CONS. \$22,176,674 \$274,311 \$21,451,595 \$675,239 \$22,977,238 \$388,777 \$22,321,897 \$359,906 \$22,013,775 \$ALDO LEOPOLD ST. CHARTER (SILVER CITY) \$1,877,346 \$190,395 \$2,125,431 \$242,972 \$2,153,876 \$470,385 \$2,023,867 \$429,435 \$2,081,428 \$50CORRO \$11,995,080 \$1,370,764 \$11,976,372 \$1,576,682 \$13,327,953 \$1,368,927 \$14,076,297 \$726,629 \$15,085,216 COTTONWOOD VALLEY CHARTER \$1,310,047 \$110,000 \$1,389,711 \$160,000 \$1,389,711 \$160,000 \$1,539,726 \$2,133,273 \$270,874 \$2,253,149 \$388,648 \$2,003,849 \$270,006 \$2,333,273 \$270,874 \$2,253,149 \$388,648 \$2,404,891 \$17,971,344 \$2,189,979 \$17,994,533 \$2,734,021 \$19,522,572 \$1,1756,477 \$19,089,955 \$3,834,135 \$20,764,381 \$400 \$1,419,470 \$6,262 \$1,795,925 \$111,622 \$1,861,596 \$125,133 \$1,944,838 \$1400 \$4,421,394 \$1400 \$1,389,712 \$1,900,082 \$1,080,845 \$1,900,082 \$1,080,845 \$1,900,082 \$1,080,845 \$1,080,845 \$1,080,845 \$1,080,845 \$1,080,845 \$1,080,845 \$1,080,845 \$1,080,845 \$1,080,845 \$1,080,845 \$1,080,845 \$1,080,845 \$1,080,845 \$1,080,845 \$1,080,845 \$1,180,640 \$1,180,845 \$1,1	TURQUOISE TRAIL (SANTA FE)	\$3,327,602	\$164,034	\$3,880,262	\$371,716	\$5,119,123	\$ 703,879	\$ 5,582,571	\$ 999,388	\$	6,757,377
SILVER CITY CONS. \$22,176,674 \$274,311 \$21,451,595 \$675,239 \$22,977,238 \$388,772 \$22,321,897 \$359,06 \$22,013,775 \$ALDO LEOPOLD ST. CHARTER (SILVER CITY) \$1,877,346 \$190,395 \$2,125,431 \$242,972 \$2,153,876 \$470,385 \$2,023,867 \$49,435 \$2,023,867 \$429,435 \$2,081,428 \$50CORRO \$11,995,080 \$1,370,764 \$11,976,672 \$1,576,682 \$13,327,953 \$1,368,927 \$14,076,297 \$726,629 \$15,085,216 COTTONWOOD VALLEY CHARTER \$1,310,047 \$110,000 \$1,389,711 \$160,000 \$1,389,711 \$160,000 \$1,539,726 \$2,133,273 \$270,874 \$2,253,149 \$388,648 \$2,003,864 \$2,048,891 \$17,971,344 \$2,189,979 \$17,994,533 \$2,734,021 \$19,522,572 \$1,1756,447 \$19,089,955 \$3,834,135 \$2,0764,381 \$1,499,728 \$74,060 \$1,419,470 \$6,262 \$1,795,925 \$111,622 \$1,861,596 \$1,861,596 \$1,861,596 \$1,991,824 \$2,885,106 \$140S CAADEMY ST. CHARTER (TAOS) \$2,126,601 \$334,330 \$2,063,243 \$20,63,243 \$20,2159 \$2,527,479 \$2,83,366 \$2,382,102 \$1,861,596 \$1,961,592 \$1,961,593 \$1,961,895 \$1,961,595 \$1,	SANTA ROSA	\$6,067,401	\$587,373	\$6,094,070	\$535,408	\$6,901,440	\$ 869,340	\$ 6,734,093	\$ 742,100	\$	7,318,554
ALDO LEOPOLD ST. CHARTER (SILVER CITY) \$1,877,346 \$190,395 \$2,125,431 \$242,972 \$2,153,876 \$470,385 \$2,023,867 \$429,435 \$2,081,426 \$11,995,080 \$11,995,080 \$11,970,764 \$11,976,372 \$1,576,682 \$13,327,953 \$1,368,927 \$14,076,297 \$726,629 \$15,085,216 \$17,000 \$1,389,711 \$160,000 \$1,490,802 \$1,000 \$1,00	SILVER CITY CONS.									\$	22,013,775
SOCORRO \$11,995,080 \$1,370,764 \$11,976,372 \$1,576,682 \$13,327,953 \$ 1,368,927 \$ 14,076,297 \$ 726,629 \$ 15,085,216 COTTONWOOD VALLEY CHARTER \$1,310,047 \$110,000 \$1,389,711 \$160,000 \$1,539,726 \$ 215,000 \$ 1,615,931 \$ 250,000 \$ 1,740,867 \$9RINGER \$2,023,849 \$272,406 \$2,019,349 \$167,000 \$2,333,273 \$ 270,874 \$ 2,253,149 \$ 338,648 \$ 2,404,891 \$100 \$10,000 \$1,740,867 \$10,000 \$1,840,327 \$10,000 \$1,00	ALDO LEOPOLD ST. CHARTER (SILVER CITY)	\$1,877,346	\$190,395	\$2,125,431	\$242,972	\$2,153,876	\$ 470,385	\$ 2,023,867	\$ 429,435	\$	2,081,428
SPRINGER \$2,023,849 \$272,406 \$2,019,349 \$167,000 \$2,333,273 \$270,874 \$2,253,149 \$336,648 \$2,404,891 TAOS \$17,971,344 \$2,189,979 \$17,994,533 \$2,734,021 \$19,522,572 \$1,756,447 \$19,089,955 \$3,834,135 \$20,764,381 ANANSI CHARTER \$1,499,728 \$74,060 \$1,419,470 \$6,262 \$1,795,925 \$111,622 \$1,861,596 \$125,133 \$1,944,838 TAOS ACADEMY ST. CHARTER (TAOS) \$2,126,601 \$334,430 \$2,063,243 \$202,159 \$2,527,479 \$238,366 \$2,382,102 \$19,182 \$2,885,108 TAOS INTEGRATED SCHOOL OF ARTS ST. (TAOS) \$1,225,503 \$13,222 \$1,369,029 \$5,342 \$1,487,665 \$32,730 \$1,555,606 \$136,525 \$1,921,322 TAOS CHARTER \$1,555,603 \$13,222 \$1,369,029 \$5,342 \$1,487,665 \$32,730 \$1,555,606 \$136,525 \$1,921,322 TAOS INTERNATIONAL (TAOS) \$1,717,448 \$76,423 \$1,556,184 \$9,841 \$1,515,951 \$1,000 \$2,045,875 <t< td=""><td>SOCORRO</td><td>\$11,995,080</td><td>\$1,370,764</td><td>\$11,976,372</td><td>\$1,576,682</td><td></td><td>\$ 1,368,927</td><td>\$ 14,076,297</td><td>\$ 726,629</td><td>\$</td><td>15,085,216</td></t<>	SOCORRO	\$11,995,080	\$1,370,764	\$11,976,372	\$1,576,682		\$ 1,368,927	\$ 14,076,297	\$ 726,629	\$	15,085,216
TAOS \$17,971,344 \$2,189,979 \$17,994,533 \$2,734,021 \$19,522,572 \$ 1,756,447 \$ 19,089,955 \$ 3,834,135 \$ 20,764,381 ANANSI CHARTER \$1,499,728 \$74,060 \$1,419,470 \$6,262 \$1,795,925 \$ 111,622 \$ 1,861,596 \$ 125,133 \$ 1,944,838 TAOS ACADEMY ST. CHARTER (TAOS) \$2,126,601 \$334,430 \$2,063,243 \$202,159 \$2,527,479 \$ 238,366 \$ 2,382,102 \$ 19,182 \$ 2,885,105 TAOS INTEGRATED SCHOOL OF ARTS ST. (TAOS) \$1,225,503 \$13,222 \$1,369,029 \$5,342 \$1,487,665 \$ 32,730 \$ 1,555,606 \$ 136,525 \$ 1,921,322 TAOS CHARTER \$1,535,947 \$100 \$1,587,297 \$30,609 \$1,848,327 \$ 19,834 \$ 1,900,082 \$ 55,000 \$ 2,232,125 TAOS INTERNATIONAL (TAOS) \$1,717,448 \$76,423 \$1,556,184 \$9,841 \$1,515,951 \$ 1,000 \$ 2,045,875 \$ 169,629 \$ 2,282,795 VISTA GRANDE \$1,058,885 \$84,852 \$1,185,545 \$196,283 \$1,185,83 \$ 177,275 \$ 981,906 \$ 287,462 \$ 1,213,280 TATUM \$3,499,222 \$290,122 \$3,740,614 \$356,530 \$4,114,641 \$ 390,906 \$ 4,421,394 \$ 592,656 \$ 4,284,537 TEXICO \$5,217,328 \$449,126 \$5,180,611 \$449,432 \$5,758,590 \$ 468,612 \$ 5,674,472 \$ 667,599 \$ 6,028,132 TAOS INTERNATIONAL (TAOS) \$4,421,394 \$ 592,656 \$ 4,284,537 TEXICO \$5,217,328 \$449,126 \$5,180,611 \$449,432 \$5,758,590 \$ 468,612 \$ 5,674,472 \$ 667,599 \$ 6,028,132 TATUM \$5,217,328 \$4497,126 \$5,180,611 \$449,432 \$5,758,590 \$ 468,612 \$ 5,674,472 \$ 667,599 \$ 6,028,132 TATUM \$5,492,222 \$290,122 \$3,740,614 \$356,530 \$4,114,641 \$ 390,906 \$ 4,421,394 \$ 592,656 \$ 4,284,537 TEXICO \$5,217,328 \$4497,126 \$5,180,611 \$449,432 \$5,758,590 \$ 468,612 \$ 5,674,472 \$ 667,599 \$ 6,028,132 TATUM \$5,492,221 \$5,180,611 \$449,432 \$5,758,590 \$ 468,612 \$ 5,674,472 \$ 667,599 \$ 6,028,132 TATUM \$5,492,221 \$5,482,241,244 \$5,482,241,244 \$ 5,482,241,244 \$ 5,482,241,244 \$ 5,482,241,244 \$ 5,482,241,244 \$ 5,482,241,244 \$ 5,482,241,244 \$ 5	COTTONWOOD VALLEY CHARTER	\$1,310,047	\$110,000	\$1,389,711	\$160,000	\$1,539,726	\$ 215,000	\$ 1,615,931	\$ 250,000	\$	1,740,867
TAOS \$17,971,344 \$2,189,979 \$17,994,533 \$2,734,021 \$19,522,572 \$ 1,756,447 \$ 19,089,955 \$ 3,834,135 \$ 20,764,381 ANANSI CHARTER \$1,499,728 \$74,060 \$1,419,470 \$6,262 \$1,795,925 \$ 111,622 \$ 1,861,596 \$ 125,133 \$ 1,944,838 TAOS ACADEMY ST. CHARTER (TAOS) \$2,126,601 \$334,430 \$2,063,243 \$202,159 \$2,527,479 \$ 238,366 \$ 2,382,102 \$ 19,182 \$ 2,885,105 TAOS INTEGRATED SCHOOL OF ARTS ST. (TAOS) \$1,225,503 \$13,222 \$1,369,029 \$5,342 \$1,487,665 \$ 32,730 \$ 1,555,606 \$ 136,525 \$ 1,921,322 TAOS CHARTER \$1,535,947 \$100 \$1,587,297 \$30,609 \$1,848,327 \$ 19,834 \$ 1,900,082 \$ 55,000 \$ 2,232,125 TAOS INTERNATIONAL (TAOS) \$1,717,448 \$76,423 \$1,556,184 \$9,841 \$1,515,951 \$ 1,000 \$ 2,045,875 \$ 169,629 \$ 2,282,795 VISTA GRANDE \$1,058,885 \$84,852 \$1,185,545 \$196,283 \$1,185,83 \$ 177,275 \$ 981,906 \$ 287,462 \$ 1,213,280 TATUM \$3,499,222 \$290,122 \$3,740,614 \$356,530 \$4,114,641 \$ 390,906 \$ 4,421,394 \$ 592,656 \$ 4,284,537 TEXICO \$5,217,328 \$449,126 \$5,180,611 \$449,432 \$5,758,590 \$ 468,612 \$ 5,674,472 \$ 667,599 \$ 6,028,132 TAOS INTERNATIONAL (TAOS) \$4,421,394 \$ 592,656 \$ 4,284,537 TEXICO \$5,217,328 \$449,126 \$5,180,611 \$449,432 \$5,758,590 \$ 468,612 \$ 5,674,472 \$ 667,599 \$ 6,028,132 TATUM \$5,217,328 \$4497,126 \$5,180,611 \$449,432 \$5,758,590 \$ 468,612 \$ 5,674,472 \$ 667,599 \$ 6,028,132 TATUM \$5,492,222 \$290,122 \$3,740,614 \$356,530 \$4,114,641 \$ 390,906 \$ 4,421,394 \$ 592,656 \$ 4,284,537 TEXICO \$5,217,328 \$4497,126 \$5,180,611 \$449,432 \$5,758,590 \$ 468,612 \$ 5,674,472 \$ 667,599 \$ 6,028,132 TATUM \$5,492,221 \$5,180,611 \$449,432 \$5,758,590 \$ 468,612 \$ 5,674,472 \$ 667,599 \$ 6,028,132 TATUM \$5,492,221 \$5,482,241,244 \$5,482,241,244 \$ 5,482,241,244 \$ 5,482,241,244 \$ 5,482,241,244 \$ 5,482,241,244 \$ 5,482,241,244 \$ 5,482,241,244 \$ 5	SPRINGER						· · · · · · · · · · · · · · · · · · ·			\$	2,404,891
ANANSI CHARTER \$1,499,728 \$74,060 \$1,419,470 \$6,262 \$1,795,925 \$ 111,622 \$ 1,861,596 \$ 125,133 \$ 1,944,838 \$1,005 ACADEMY ST. CHARTER (TAOS) \$2,126,601 \$334,430 \$2,063,243 \$202,159 \$2,527,479 \$ 238,366 \$ 2,382,102 \$ 19,182 \$ 2,885,105 ACADEMY ST. CHARTER (TAOS) \$1,225,503 \$13,222 \$1,369,029 \$5,342 \$1,487,665 \$ 32,730 \$ 1,555,606 \$ 136,525 \$ 1,921,326 ACADEMY ST. CHARTER (TAOS) \$1,255,503 \$13,222 \$1,369,029 \$5,342 \$1,487,665 \$ 32,730 \$ 1,555,606 \$ 136,525 \$ 1,921,326 ACADEMY ST. CHARTER (TAOS) \$1,535,947 \$100 \$1,587,297 \$30,609 \$1,848,327 \$ 19,834 \$ 1,900,082 \$ 55,000 \$ 2,232,126 ACADEMY ST. CHARTER (TAOS) \$1,717,448 \$76,423 \$1,556,184 \$9,841 \$1,515,951 \$ 1,000 \$ 2,045,875 \$ 169,629 \$ 2,282,795 ACADEMY ST. CHARTER (TAOS) \$1,056,885 \$44,852 \$1,185,545 \$196,283 \$1,186,283 \$1,72,75 \$ 981,906 \$ 287,462 \$1,213,280 ACADEMY ST. CHARTER (TAOS) \$3,499,222 \$290,122 \$3,740,614 \$356,530 \$4,114,641 \$390,906 \$4,421,394 \$592,656 \$4,284,537 ACADEMY ST. CHARTER (TAOS) \$5,217,328 \$497,126 \$5,180,611 \$490,432 \$5,758,590 \$468,612 \$5,674,472 \$667,599 \$6,028,132 ACADEMY ST. CHARTER (TAOS) \$4,284,537 AC	TAOS						· · · · · · · · · · · · · · · · · · ·		\$ 3,834.135	\$	20,764,381
TAOS ACADEMY ST. CHARTER (TAOS) \$2,126,601 \$334,430 \$2,063,243 \$202,159 \$2,527,479 \$238,366 \$2,382,102 \$19,182 \$2,885,102 \$10,000 \$10,										\$	1,944,838
TAOS INTEGRATED SCHOOL OF ARTS ST. (TAOS) \$1,225,503 \$13,222 \$1,369,029 \$5,342 \$1,487,666 \$32,730 \$1,555,606 \$136,525 \$1,921,326 TAOS CHARTER \$1,535,947 \$100 \$1,587,297 \$30,609 \$1,848,327 \$19,834 \$1,900,082 \$55,000 \$2,232,129 TAOS INTERNATIONAL (TAOS) \$1,717,448 \$76,423 \$1,556,184 \$9,841 \$1,515,951 \$1,000 \$2,045,875 \$169,629 \$2,282,799 VISTA GRANDE \$1,058,885 \$84,852 \$1,185,545 \$196,283 \$1,188,283 \$177,275 \$981,906 \$287,462 \$1,213,280 TATUM \$3,499,222 \$290,122 \$3,740,614 \$356,530 \$4,114,641 \$390,906 \$4,421,394 \$592,656 \$4,284,537 TEXICO \$5,217,328 \$497,126 \$5,180,611 \$490,432 \$5,758,590 \$468,612 \$5,674,472 \$667,599 \$6,028,132										\$	2,885,109
TAOS CHARTER \$1,535,947 \$100 \$1,587,297 \$30,609 \$1,848,327 \$19,834 \$1,900,082 \$55,000 \$2,232,129 TAOS INTERNATIONAL (TAOS) \$1,717,448 \$76,423 \$1,556,184 \$9,841 \$1,515,951 \$1,000 \$2,045,875 \$169,629 \$2,282,799 VISTA GRANDE \$1,058,885 \$84,852 \$1,185,545 \$196,283 \$1,188,283 \$177,275 \$981,906 \$287,462 \$1,213,280 TATUM \$3,499,222 \$290,122 \$3,740,614 \$356,530 \$4,114,641 \$390,906 \$4,421,394 \$592,656 \$4,284,537 TEXICO \$5,217,328 \$497,126 \$5,180,611 \$490,432 \$5,758,590 \$468,612 \$5,674,472 \$667,599 \$6,028,132	, ,									\$	
FAOS INTERNATIONAL (TAOS) \$1,717,448 \$76,423 \$1,556,184 \$9,841 \$1,515,951 \$1,000 \$2,045,875 \$169,629 \$2,282,798 VISTA GRANDE \$1,058,885 \$84,852 \$1,185,545 \$196,283 \$1,188,283 \$177,275 \$981,906 \$287,462 \$1,213,280 FATUM \$3,499,222 \$290,122 \$3,740,614 \$356,530 \$4,114,641 \$390,906 \$4,421,394 \$592,656 \$4,284,537 TEXICO \$5,217,328 \$497,126 \$5,180,611 \$490,432 \$5,758,590 \$468,612 \$5,674,472 \$667,599 \$6,028,132	, ,									\$	2,232,129
VISTA GRANDE \$1,058,885 \$84,852 \$1,185,545 \$196,283 \$1,188,283 \$177,275 \$981,906 \$287,462 \$1,213,280 FATUM \$3,499,222 \$290,122 \$3,740,614 \$356,530 \$4,114,641 \$390,906 \$4,421,394 \$592,656 \$4,284,537 TEXICO \$5,217,328 \$497,126 \$5,180,611 \$490,432 \$5,758,590 \$468,612 \$5,674,472 \$667,599 \$6,028,132							· · · · · · · · · · · · · · · · · · ·			\$	
TATUM \$3,499,222 \$290,122 \$3,740,614 \$356,530 \$4,114,641 \$ 390,906 \$ 4,421,394 \$ 592,656 \$ 4,284,537 TEXICO \$5,217,328 \$497,126 \$5,180,611 \$490,432 \$5,758,590 \$ 468,612 \$ 5,674,472 \$ 667,599 \$ 6,028,132	` '							-10.010.0		\$	
TEXICO \$5,217,328 \$497,126 \$5,180,611 \$490,432 \$5,758,590 \$ 468,612 \$ 5,674,472 \$ 667,599 \$ 6,028,132			* - 7		, ,		· · · · · · · · · · · · · · · · · · ·			ŝ	
										ŝ	
	TRUTH OR CONSEQ.	\$10,386,767	\$1,617,821	\$10,824,676	\$2,018,243	. , ,		\$ 12,319,399	\$ 2,367,317	ę.	12,085,800

	2017-	2018	2018-	2019	2019	-2020	2020	-2021	2021-2022
DISTRICT/CHARTER	Program Cost \$4,053.55	June 2018 Cash Carry Forward	Program Cost \$4,190.85	June 2019 Cash Carry Forward	Program Cost \$4,565.41	June 2020 Cash Carry Forward	Program Cost \$4,536.75	June 2021 Cash Carry Forward	Program Cost \$4,770.70*
TUCUMCARI	\$8,491,054	\$1,394,764	\$8,655,777	\$2,006,239	\$9,312,127	\$ 2,443,840	\$ 9,499,896	\$ 3,249,108	\$ 9,115,701
TULAROSA	\$7,679,679	\$960,760	\$8,003,220	\$564,141	\$9,329,528	\$ 828,721	\$ 9,355,400	\$ 1,168,107	\$ 9,473,370
VAUGHN	\$1,645,581	\$220,224	\$1,584,694	\$119,876	\$1,761,740	\$ 241,710	\$ 1,607,439	\$ 54,771	\$ 1,609,367
VOZ COLLEGIATE	New FY21	New FY21	New FY21	New FY21	New FY21	New FY21	New FY21	\$ 50,000	\$ 861,221
WAGON MOUND	\$1,477,955	\$59,824	\$1,485,694	\$68,813	\$1,641,064	\$ 161,879	\$ 1,904,192	\$ 109,588	\$ 1,919,401
WEST LAS VEGAS	\$12,519,233	\$1,787,324	\$12,492,978	\$1,683,914	\$14,948,472	\$ 2,520,139	\$ 13,584,543	\$ 1,760,465	\$ 14,456,838
RIO GALLINAS CHARTER SCHOOL	\$806,584	\$204,541	\$771,875	\$0	\$910,090	\$ 132,316	\$ 920,297	\$ 244,008	\$ 934,933
ZUNI	\$11,250,429	\$1,165,375	\$11,256,673	\$1,040,588	\$12,480,091	\$ 1,276,301	\$ 12,669,277	\$ 1,896,480	\$ 13,567,222
STATEWIDE	\$2,554,013,042	\$237,862,903	\$2,645,342,197	\$273,280,485	\$2,956,608,371	\$319,758,241	\$ 3,047,263,004	\$ 448,990,851	\$ 3,061,724,146

Source: PED, OBMS, and LFC Files *Preliminary estimate. Yellow highlights indicate state-chartered charter schools.

Estimated Public Education Reform Fund (PERF) Balances

Fiscal Year	FY20	FY21	FY22
Scenario	Final Funded Run	Final Funded Run	Preliminary Funded Run
Assumptions		11011	r andoa r an
K-5 Plus Participation	10.7%	9.7%	6.5%
ELTP Participation	25.8%	43.8%	46.3%
Unit Value Change	0.0%	-1.4%	5.2%
K-5 Plus Students	15,949	14,138	8,699
10-Day ELTP Students	83,293	140,628	142,656
Unit Value	\$4,602.27	\$4,536.75	\$4,770.70
K-5 Plus Appropriation	\$119,895,900	\$119,895,900	\$119,895,900
ELTP Appropriation	\$62,497,500	\$71,394,100	\$110,168,000
ELTP PERF Appropriation			\$50,052,500
Transportation Earmark (K-5P/ELTP)	\$7,311,600	\$7,262,200	\$3,308,900
Transportation PERF Appropriation			\$5,300,600
Less: Special Session Adjustment	\$0	(\$40,000,000)	
TOTAL APPROPRIATION	\$189,705,000	\$158,552,200	\$288,725,900
K-5 Plus Cost	\$22,020,481	\$19,241,688	\$12,450,096
10-Day ELTP Cost	\$42,167,056	\$70,179,130	\$74,862,588
TOTAL COST	\$64,187,538	\$89,421,317	\$87,313,208
Est. BOY PERF Reversion	\$0	\$125,517,462	\$170,066,046
Sources (Reversions)	\$125,517,462	\$69,130,883	\$201,412,692
Uses		(\$24,582,300)	(\$153,884,800)
Est. EOY PERF Reversion	\$125,517,462	\$170,066,046	\$217,593,937

Tribal Library and Education Center Capital Request August 24, 2021

- The Tribal Education Alliance (TEA) requested \$37.6 million in 2020 (HB 137) and \$66.2 million in 2021 (HB 86) to plan, design, renovate, expand, construct, equip and furnish libraries and education centers in 22 Tribal communities.
- According to TEA's "Pathways to Education Sovereignty" report, Tribal libraries serve as sites for extended learning, summer school, technology hubs, career pathway centers, and conduits for social support services.
- The attached spreadsheet lists the 2020 and 2021 Tribal requests for libraries and additional information provided by the entities.
- Staff is verifying self-reported information and collecting additional data.
- LFC staff proposes the following criteria to evaluate addressing community needs effectively.
 - Condition of the existing facility
 - Capacity and utilization of the existing facility
 - Community demand for additional space and operational capacity
 - Proximity to Community Anchor Institutions (where the public may access broadbandbased services), duplication of resources, and information technology deficiencies
 - Overall cost and cost per student served
- Additionally, LFC staff is identifying options to help Tribal Departments of Education provide extended learning opportunities to students.

Tribal Library and Education Center Capital Request

1			TEA R	equested Project	cts (2020 & 2021	1)		Current Operating and Building Capacity								
		Request	Plan and Design Complete	Original Amount HB137 (2020)	Revised Amount HB87 (2021)	Children Ages 5-19	TEA Cost per Student	Current Facility	Construction Funding	Age	Current Staff	Staff Needed	Current Users Per Year	Computer Access at Existing Library	Library ISP & Download/Upload Speed (Mbps)*	Community Anchor Institutions
1	Acoma Learning Center	New Construction	Professional Estimate	\$ 4,200,000	\$ 4,500,000	647	\$ 6,955	Modular Building	State and Tribal Funds	12	2 FTE	TBD	1926 (982 K-12 students)	15 stations; 9 laptops	Sacred Wind (200/200)	Library, Community Center, Fast Food
2	Pueblo de Cochiti Public Library	Renovation, Expansion	Professional Estimate	\$ 975,000	\$ 1,300,000	387	\$ 3,359	Library	State Funds, and County GOB	25 (updated in 2000 & 2016)	1 FTE	2 FTE	3,805 visitors; 150 to 175 (110 K-12 students)	18 stations (5 for browsing); Wi-Fi	MRGPTC (100/100)	Library, School 6 miles away
3	Pueblo of Isleta Public Library	Renovation	No	\$ 1,500,000	\$ 1,500,000	816	\$ 1,838	Library shared with DOE	State and Tribal Funds	8	4 FTE, 3 PT	Additional summer staff	NR	22 stations, Wi-Fi	CenturyLink (100/100)	Library and Adjacent School, Community Center, Fast Food, Casino
4	Jemez Pueblo Community Library	New Construction Renovation, Expansion	No	\$ 500,000	\$ 2,500,000	489	\$ 5,112	Library retrofit shared with DOE	IMLS and State Funds	30	2 FTE	TBD	15,000 (7,900 K- 12 students)	21 stations, Wi-Fi	JZPTC (100/100)	Library, Town of Bernalillo
5	Laguna Public Library	Renovation, Expansion	Design Complete (2018)	\$ 658,122	\$ 697,607	774	\$ 901	Library shared with museum/archive	State and Tribal Funds	22	3 FTE	1 PT	9000	10 stations, 8 laptops, 8 hotspots, Wi-Fi	CenturyLink (25/10)	Library, Four Computer Labs, Casino, Travel Center
6	Nambe	NR	NR	\$ 1,100,000	\$ 1,100,000	317	\$ 3,470	NR	NR	NR	NR	NR	NR	NR	NR	NR
7	P'oe Tsawa Community Library Ohkay Owingeh	New Construction Renovation, Expansion	No	\$ 1,700,000	\$ 5,100,000	1218	\$ 4,187	Library retrofit shared with DOE	IMLS Funds	15	1 FTE, 1PT	0	13,385 (6,903 K- 12 students)	15 stations, 10 laptops, Wi-Fi	Redinet (40/40)	Library, Community School
8	Picuris	NR	NR	\$ 1,100,000	\$ 1,100,000	324	\$ 3,395	NR	NR	NR	NR	NR	NR	NR		NR
9	Pueblo of Pojoaque Public Library	New Construction	No	\$ 1,500,000	\$ 4,500,000	675	\$ 6,667	Library retrofit with Wellness Center	ICDBG, State, and Tribal Funds	21	3 FTE, 1PT	0	16,704 (3,341 K- 12 students)	11 station, Wi-Fi	Redinet (30/30)	Library , Fast Food
10	Sandia Pueblo Learning Resource Center	New Construction Renovation, Expansion	No	\$ 910,000	\$ 910,000	72	\$ 12,639	Library retrofit	State and Tribal Funds	90 (updated in 1996)	1FTE	1PT	3068 (1617 K-12 students)	8 stations, 6 laptops, Wi-Fi	CenturyLink (10/5)	Library, DOE programs
11	Pueblo of San Felipe Community Library	New Construction, Renovation	No	\$ 2,000,000	\$ 2,000,000	979	\$ 2,043	Library retrofit	County GOB (original funds unknown)	12 (updated in 2014-16)	1 FTE, 2PT	1PT	9377 (623 K-12 registered users)	12 stations, 12 laptops, Wi-Fi	MRGPTC (100/100)	Library, Casino, Travel Center
12	Pueblo of San Ildefonso Library	Expansion	No	\$ 500,000	\$ 2,400,000	367	\$ 6,540	Library constructed as Learning Center	HUD Housing, GO Bonds, and Tribal Funds	12	3 FTE, 3PT	1 FTE	4000	16 stations, 5 laptops, Wi-Fi	Cellular One (200/200)	Library
13	Santa Ana Pueblo Community Library	New Construction	No	\$ 1,500,000	\$ 3,000,000	131	\$ 22,901	Library shared with DOE and other Tribal Depts.	NR	45	1 FTE	NR	NR	12 stations, 20 iPads	Century Link (10/5)	Library, Communitywide Wi- Fi, Wellness Center, Community Center
14	Santa Clara Pueblo Community Library	NR	NR	\$ 2,500,000	\$ 2,650,000	2194	\$ 1,208	NR	NR	NR	NR	NR	NR	NR	Redinet (200/200)	NR
15	Santo Domingo Public Library	New Construction	No	\$ 3,000,000	\$ 5,100,000	746	\$ 6,836	Library shared with community center	Non-Profit Grant	50	1 FTE 2 PT	2 FTE	3,805 (1,902 K-12 students)	10 stations, Wi-Fi	MRGPTC (100/100)	NR
16	Taos	New Construction	No	\$ 2,000,000	\$ 2,400,000	898	\$ 2,673	No Current Library	NA	NA	3 FTE	NA		NA	NA	Red Willow Learning Center
17	Taytsugeh Oweengeh Library (Tesuque)	New Construction Renovation, Expansion	No	\$ 1,500,000	\$ 1,500,000	187	\$ 8,021	Library	NR	15	2 FTE	1 FTE	4000	3 stations, 6 laptops	Redinet (30/30)	Library
18	Zia Enrichment Library	Renovation	No	\$ 1,100,000	\$ 1,100,000	246	\$ 4,472	NR	NR	NR	1 FTE	More needed	TBD	8 stations, 5 laptops (thru Dept. of Ed), Wi- Fi	JZPTC (100/100)	Library, Tribal Administration Building
19	Zuni Public Library	New Construction	No	\$ 4,500,000	\$ 5,100,000	2448	\$ 2,083	Library retrofit	NR	100	3 FTE	1PT	13,385 (6,903 K- 12 students)	8 Stations, 10 laptops	Century Link (30/30)	Library, Community College
20	Torreon Community Library	New Construction	No	\$ 1,200,000	\$ 5,100,000	510	\$ 10,000	Modular Building	NR	15	1 FTE, 1 PT	TBD	350 (100 K-12 students)	Donated computers not operational, 2 laptops		Library, Cuba Public Library
21	Jicarilla Public Library	NR	NR	\$ 650,000	\$ 650,000	943	\$ 689	NR	NR	NR	NR	NR	NR	NR	Windstream (100/100)	NR
22	Mescalero Community Library Totals	New Construction	No	\$ 3,000,000 \$ 37,593,122	\$ 12,000,000 \$ 66,207,607	959 16.327	\$ 12,513	Retrofit Modular Building	NR	18	2 FTE	More needed	5,000 (1,250 K-12 students)	12 Stations, 4 laptops	MATI (200/100)	Library
	ivais			- 0.,000,122	\$ 00,201,001	.0,021					1	<u> </u>	1	Information	n is self reported via	the Tribal Education Alliance